

MONT ALBERT NORTH

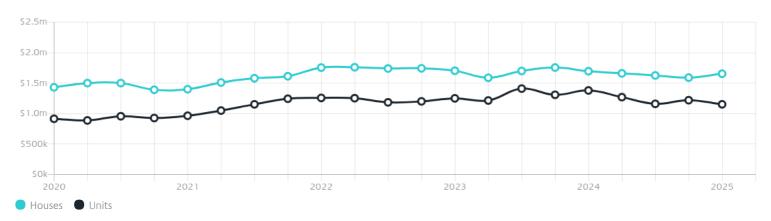
Suburb Report


Know your neighbourhood.

Property Prices

| Median House Price | | Median Unit Price [*] | Median Unit Price [*] | | |
|--------------------|------------------------|--------------------------------|--------------------------------|--|--|
| Median | Quarterly Price Change | Median | Quarterly Price Change | | |
| \$1.65m | 4.01% | \$1.15m | -5.53%↓ | | |

Quarterly Price Change^{*}





Surrounding Suburbs

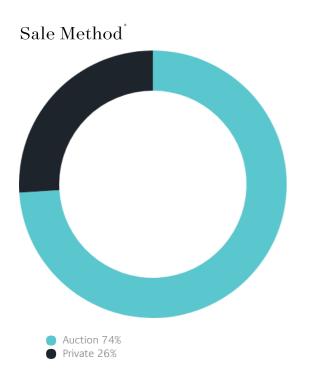
$Median \ House \ Sale \ Price^{^*}$

| Mont Albert \$2,423,000 | |
|-------------------------------|--|
| Surrey Hills \$2,300,000 | |
| Box Hill \$1,679,000 | |
| Mont Albert North \$1,653,800 | |
| Blackburn \$1,541,000 | |
| Doncaster \$1,467,000 | |
| Box Hill South \$1,450,500 | |
| Blackburn South \$1,365,000 | |
| Box Hill North \$1,341,000 | |
| Blackburn North \$1,320,000 | |

${\rm Median} \ {\rm Unit} \ {\rm Sale} \ {\rm Price}^{^*}$

| Mont Albert North \$1,152,500 |
|-------------------------------|
| Blackburn North \$950,000 |
| Blackburn South \$910,000 |
| Box Hill South \$900,444 |
| Box Hill North \$888,000 |
| Surrey Hills \$855,000 |
| Mont Albert \$800,000 |
| Blackburn \$701,000 |
| Doncaster \$655,000 |
| Box Hill \$560,000 |

Sales Snapshot



Auction Clearance Rate * 61.54%

Median Days on Market $^{^{\wedge}}$ 29 days

 $Average \ Hold \ Period^*$

9.1 years

Insights

| Dwelling Type [^] Houses 63% Units 37% | Ownership Owned Outright 45% Mortgaged 38% Rented 16% |
|--|--|
| Population | Median Asking Rent per week |
| 5,609 | \$778 |
| $\textbf{Population Growth}^{}$ | Rental Yield [*] |
| 1.93% | 2.2% |
| Median Age [^] | ${\bf Median\ Household\ Size}^{}$ |
| 43 years | 2.7 people |

Sold Properties[~]

Discover a snapshot of the most recent results for this suburb, to view the full 12 months of sales history, please go to jelliscraig.com.au/suburbinsights

| Address | | Bedrooms | Туре | Price | Sold |
|---------|---------------------------------------|----------|----------------------------------|-------------|-------------|
| | 2/4 Dunloe Av Mont Albert North | 2 | Unit | \$935,000 | 28 Jun 2025 |
| | 30 Jackson Av Mont Albert North | 2 | House | \$1,111,000 | 27 Jun 2025 |
| | 7 Valda Av Mont Albert North | 3 | House | \$1,332,000 | 27 Jun 2025 |
| | 3/23 Mitchell Rd Mont Albert North | 4 | Townhouse | \$1,394,000 | 21 Jun 2025 |
| | 2/99 Kenmare St Mont Albert North | 5 | Townhouse | \$1,950,000 | 10 Jun 2025 |
| | 7/463 Belmore Rd Mont Albert North | 2 | Townhouse | \$615,000 | 02 Jun 2025 |
| | 1/406 Belmore Rd Mont Albert North | 2 | Unit | \$650,000 | 06 May 2025 |
| | 14 Valda Av Mont Albert North | 3 | House | \$1,295,000 | 26 Apr 2025 |
| | 2/8 Access Rd Mont Albert North | 3 | House | \$1,350,000 | 18 Apr 2025 |
| | 4/70 Dunloe Av MONT ALBERT NORTH | 3 | Unit | \$1,115,000 | 16 Apr 2025 |
| | 2/26 Melrose St Mont Albert North | 4 | Strata Unit/Villa Unit/Townhouse | \$1,158,888 | 16 Apr 2025 |
| | 5/463 Belmore Rd Mont Albert North | 2 | Townhouse | \$595,000 | 15 Apr 2025 |

Sold Properties[~]

| Address | | Bedrooms | Туре | Price | Sold |
|---------|--|----------|-----------|-------------|-------------|
| | 61 Relowe Cr Mont Albert North | 3 | House | \$1,438,000 | 13 Apr 2025 |
| | 42 Francesca St Mont Albert North | 3 | House | \$1,480,000 | 13 Apr 2025 |
| | 1/38 Belgravia Av Mont Albert North | 3 | House | \$1,382,000 | 12 Apr 2025 |
| | 1/12 Kerry Pde Mont Albert North | 4 | Townhouse | \$1,530,000 | 09 Apr 2025 |
| | 3 Briggs St Mont Albert North | 4 | House | \$2,280,000 | 06 Apr 2025 |
| | 57 Box Hill Cr Mont Albert North | 3 | House | \$1,060,000 | 05 Apr 2025 |
| | 81 Orchard Cr Mont Albert North | 4 | House | \$1,308,000 | 05 Apr 2025 |
| | 2/531 Elgar Rd Mont Albert North | 2 | House | \$682,000 | 05 Apr 2025 |
| | 474 Belmore Rd Mont Albert North | 3 | House | \$1,310,000 | 24 Mar 2025 |
| | 3/458 Belmore Rd Mont Albert North | 3 | Townhouse | \$1,155,000 | 15 Mar 2025 |
| | 14 Williamson Rd Mont Albert North | 5 | House | \$2,380,000 | 15 Mar 2025 |
| | 7 Sutton Pde Mont Albert North | 4 | House | \$2,260,000 | 15 Mar 2025 |

Sold Properties^{*}

| Address | | Bedrooms | Туре | Price | Sold |
|----------|--|----------|----------------------------------|-------------|-------------|
| | 39 Strabane Av Mont Albert North | 4 | House | \$1,860,000 | 08 Mar 2025 |
| | 13 Briggs St Mont Albert North | 4 | House | \$2,038,888 | 05 Mar 2025 |
| | 14 Jackson Av Mont Albert North | 2 | House | \$1,350,000 | 04 Mar 2025 |
| 0 | 50 Bundoran Pde Mont Albert North | 3 | House | \$1,985,000 | 01 Mar 2025 |
| | 22 Jackson Av Mont Albert North | 3 | House | \$1,565,000 | 01 Mar 2025 |
| | 9 Halifax St MONT ALBERT NORTH | 5 | House | \$2,375,000 | 26 Feb 2025 |
| | 7 Hawkins Av Mont Albert North | 4 | House | \$1,700,000 | 25 Feb 2025 |
| | 36 Valda Av Mont Albert North | 4 | House | \$1,430,000 | 22 Feb 2025 |
| | 3/26 Melrose St Mont Albert North | 2 | Strata Unit/Villa Unit/Townhouse | \$1,280,000 | 22 Feb 2025 |
| | 4/12 Francesca St Mont Albert North | 4 | Townhouse | \$1,503,000 | 15 Feb 2025 |
| | 19 Manniche Av Mont Albert North | 6 | House | \$1,705,000 | 25 Jan 2025 |
| | 1/26 Melrose St Mont Albert North | 4 | Strata Unit/Villa Unit/Townhouse | \$1,280,000 | 24 Jan 2025 |



Balwyn Office 244A Whitehorse Rd, Balwyn 03 9810 5000

jelliscraig.com.au

Data is current as of PDF generation date 01/07/2025

* Updated Quarterly for the past 12 months

^ Updated daily for the past quarter

~ Updated daily: 33 recent results.

This publication contains data, analytics, statistics and other information supplied by PROPERTYDATAONLINE PTY LTD (PropertyData). The data provided in this publication is of a general nature and should not be construed as specific advice or relied upon in lieu of appropriate professional advice.

PropertyData relies upon data supplied by third parties and while the data is checked and reviewed, PropertyData does not warrant the accuracy or completeness of the information to the full extent permitted by the law and excludes all loss or damage howsoever arising (including through negligence) in connection with the data supplied by PropertyData. The State of Victoria owns the copyright in the Property Sales Data and reproduction of that data in any way without the consent of the State of Victoria will constitute a breach of the Copyright Act 1968 (cth). The State of Victoria does not warrant the accuracy or completeness of the Property Sales Data and any person using or relying upon such information does so on the basis that the State of Victoria accepts no responsibility or liability whatsoever for any errors, faults, defects or omissions in the information supplied.