Suburb INSIGHTS

3127 MONT ALBERT



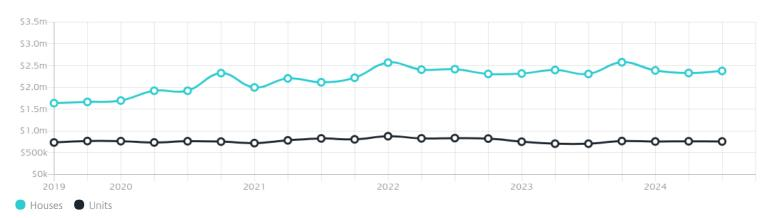



Data that shapes your suburb.

Property Prices

Median House Price [*]		Median Unit Price		
Median	Quarterly Price Change	Median	Quarterly Price Change	
\$2.38m	2.01%	\$760k	-0.65%	

Quarterly Price Change^{*}





Surrounding Suburbs

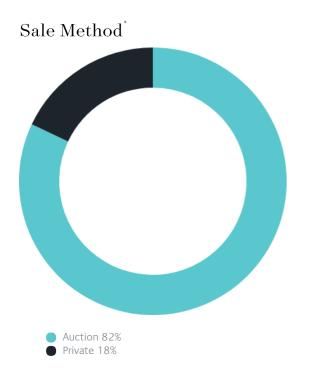
$Median \ House \ Sale \ Price^{^*}$

Deepdene \$3,812,444		
Canterbury \$3,252,500		
Balwyn \$2,891,500		
Mont Albert \$2,379,000		
Surrey Hills \$2,310,000		
Box Hill \$1,705,000		
Mont Albert North \$1,650,000		
Box Hill South \$1,460,000		
Burwood \$1,440,000		
Box Hill North \$1,400,000		

Median Unit Sale $\operatorname{Price}^{^*}$

Mont Albert North \$1,160,000
Deepdene \$1,055,000
Surrey Hills \$945,500
Canterbury \$938,000
Balwyn \$901,000
Box Hill North \$881,000
Box Hill South \$867,500
Burwood \$843,500
Mont Albert \$760,000
Box Hill \$546,000

Sales Snapshot



Auction Clearance Rate * 71.88%

Median Days on Market

26 days

Average Hold Period^{*} 7.7 years

Insights

Dwelling Type [^] Houses 54% Units 46%	Ownership Owned Outright 43% • Mortgaged 32% • Rented 25%
Population [^] 4,948	Median Asking Rent per week $\$820$
Population Growth $$	Rental Yield [*]
2.23% Median Age [°]	1.8% Median Household Size
42 years	2.5 people

Sold Properties[~]

Discover a snapshot of the most recent results for this suburb, to view the full 12 months of sales history, please go to jelliscraig.com.au/suburbinsights

Address		Bedrooms	Туре	Price	Sold
	11 Grace St Mont Albert	4	House	\$1,970,000	30 Nov 2024
	10 Salisbury Av Mont Albert	3	House	\$1,981,000	30 Nov 2024
	7/764 Whitehorse Rd Mont Albert	2	Unit	\$518,000	23 Nov 2024
	15/741 Whitehorse Rd Mont Albert	1	Apartment	\$280,000	18 Nov 2024
	29 Windsor Cr Mont Albert	2	House	\$1,460,000	16 Nov 2024
	29 Grange St Mont Albert	4	House	\$1,775,000	11 Oct 2024
	1b Salisbury Av Mont Albert	2	Unit	\$1,125,000	21 Sep 2024
	32a View St Mont Albert	3	House	\$1,333,000	21 Sep 2024
	37/781 Whitehorse Rd Mont Albert	2	Apartment	\$800,000	20 Sep 2024
	8 Stanhope St Mont Albert	4	House	\$2,495,000	18 Sep 2024
	63 Zetland Rd Mont Albert	5	House	\$1,800,000	17 Sep 2024
	15 Gordon St Mont Albert	4	House	\$3,030,000	14 Sep 2024

T

Sold Properties[~]

Address		Bedrooms	Туре	Price	Sold
	4/17 Grace St Mont Albert	2	Unit	\$725,000	13 Sep 2024
	2/28 Zetland Rd Mont Albert	2	Apartment	\$440,000	12 Sep 2024
	1/10 Lorne Pde Mont Albert	2	Unit	\$705,000	07 Sep 2024
	15A Leopold Cr Mont Albert	4	House	\$1,950,000	07 Sep 2024
	2/12a Serpentine St Mont Albert	3	House	\$1,620,000	07 Sep 2024
	206/801 Whitehorse Rd Mont Albert	2	Unit	\$678,000	06 Sep 2024
	367 Elgar Rd Mont Albert	4	House	\$1,790,000	31 Aug 2024
Sold Off Market	4/402 Mont Albert Rd Mont Albert	2	Unit	\$800,000	30 Aug 2024
	93 Victoria Cr Mont Albert	4	House	\$3,400,000	23 Aug 2024
	3/7 Leopold Cr Mont Albert	2	Unit	\$835,000	14 Aug 2024
	2/90 Victoria Cr Mont Albert	2	Flat/Unit/Apartment	\$850,000	14 Aug 2024
	1/33 Zetland Rd Mont Albert	2	Unit	\$956,000	20 Jul 2024

Sold Properties^{*}

Address		Bedrooms	Туре	Price	Sold
	2/11 Leopold Cr Mont Albert	2	Unit	\$800,000	20 Jul 2024
	24/741 Whitehorse Rd Mont Albert	2	Serviced Apartment	\$295,000	17 Jul 2024
	207/692 Whitehorse Rd Mont Albert	2	Apartment	\$625,000	16 Jul 2024
	11/781 Whitehorse Rd Mont Albert	2	Unit	\$660,000	08 Jul 2024
	3/14 Lorne Pde Mont Albert	2	Unit	\$805,000	06 Jul 2024
	5/803 Whitehorse Rd Mont Albert	3	Strata Unit/Villa Unit/Townhouse	\$1,653,250	04 Jul 2024
	306/801 Whitehorse Rd Mont Albert	2	Subdivided Flat - Single OYO Flat	\$1,167,000	04 Jul 2024
	11 Victoria Cr Mont Albert	4	House	\$3,492,500	03 Jul 2024
	4/11 Hotham St Mont Albert	2	Unit	\$868,000	29 Jun 2024
	82 Kenmare St Mont Albert	5	House	\$2,250,000	29 Jun 2024
	51/781 Whitehorse Rd Mont Albert	2	Apartment	\$515,000	29 Jun 2024
	9 Carlyle Cr Mont Albert	4	House	\$2,825,000	29 Jun 2024



Balwyn Office 244A Whitehorse Rd, Balwyn 03 9810 5000

jelliscraig.com.au

Data is current as of PDF generation date 01/12/2024

* Updated Quarterly for the past 12 months

^ Updated daily for the past quarter

~ Updated daily: 33 recent results.

This publication contains data, analytics, statistics and other information supplied by PROPERTYDATAONLINE PTY LTD (PropertyData). The data provided in this publication is of a general nature and should not be construed as specific advice or relied upon in lieu of appropriate professional advice.

PropertyData relies upon data supplied by third parties and while the data is checked and reviewed, PropertyData does not warrant the accuracy or completeness of the information to the full extent permitted by the law and excludes all loss or damage howsoever arising (including through negligence) in connection with the data supplied by PropertyData. The State of Victoria owns the copyright in the Property Sales Data and reproduction of that data in any way without the consent of the State of Victoria will constitute a breach of the Copyright Act 1968 (cth). The State of Victoria does not warrant the accuracy or completeness of the Property Sales Data and any person using or relying upon such information does so on the basis that the State of Victoria accepts no responsibility or liability whatsoever for any errors, faults, defects or omissions in the information supplied.