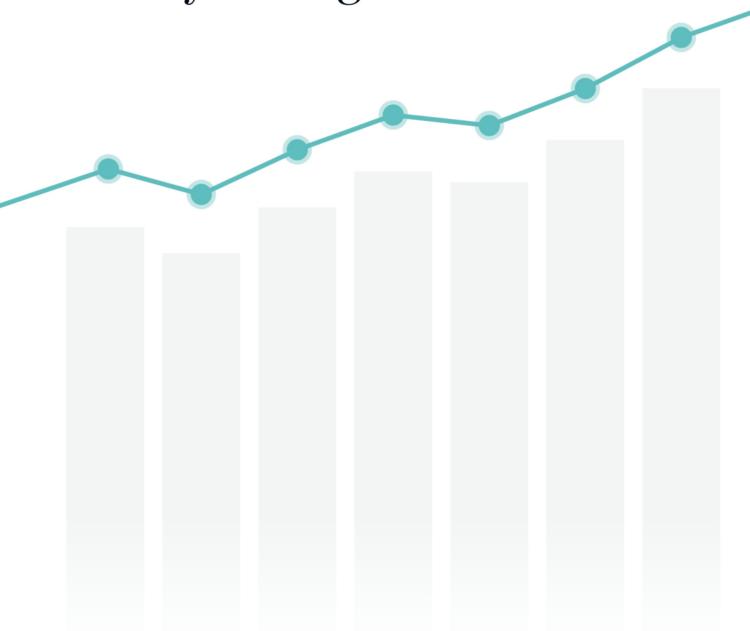


MONTMORENCY

# Suburb Report

Know your neighbourhood.



## Property Prices

Median House Price

Median Unit Price

Median

Quarterly Price Change

Median

Quarterly Price Change

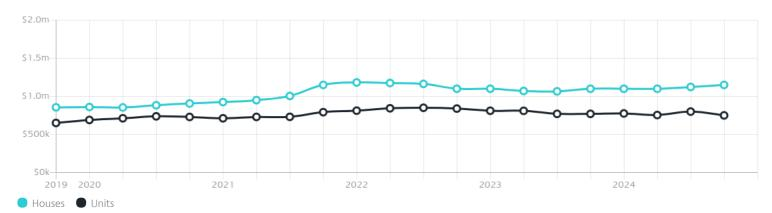
\$1.15m

2.40%

\$750k

-6.25%**↓** 

### Quarterly Price Change





## Surrounding Suburbs

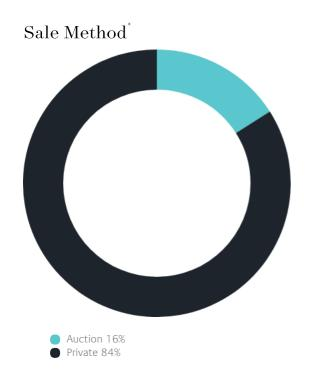
#### Median House Sale Price

Lower Plenty \$1,500,000
Research \$1,482,500
Rosanna \$1,377,500
Eltham North \$1,260,000
Eltham \$1,235,000
Viewbank \$1,210,000
St Helena \$1,190,750
Montmorency \$1,150,000
Greensborough \$1,025,000
Briar Hill \$965,500

#### Median Unit Sale Price

Rosanna \$841,500	
Montmorency \$800,000	
Viewbank \$775,000	
Briar Hill \$760,000	
Eltham \$735,500	
Greensborough \$697,500	
Lower Plenty \$645,000	

## Sales Snapshot



Auction Clearance Rate

71.43%

Median Days on Market

31 days

Average Hold Period\*

8.7 years

## Insights



● Houses 87% ● Units 13%

Population <sup>^</sup>

9,250

Population Growth

3.24%

Median Age<sup>^</sup>

41 years

Ownership

Owned Outright 41% Mortgaged 44% Rented 15%

Median Asking Rent per week\*

\$668

Rental Yield\*

3.03%

Median Household Size

2.5 people

# Sold Properties

Discover a snapshot of the most recent results for this suburb, to view the full 12 months of sales history, please go to jelliscraig.com.au/suburbinsights

Address		Bedrooms	Туре	Price	Sold
	2/122 Para Rd Montmorency	2	Unit	\$250,000	24 Feb 2025
	2/89 Buena Vista Dr Montmorency	3	Unit	\$1,280,000	19 Feb 2025
	3 Erswell Ct Montmorency	4	House	\$1,270,000	13 Feb 2025
	68 Reichelt Av Montmorency	3	House	\$1,100,000	11 Feb 2025
	23 Lilicur Rd Montmorency	5	House	\$1,030,000	10 Feb 2025
	12 Olympic Av Montmorency	4	House	\$1,405,000	08 Feb 2025
	62 Mountain View Rd Montmorency	3	House	\$1,125,000	01 Feb 2025
	1/80 Mountain View Rd Montmorency	3	Unit	\$840,000	30 Jan 2025
	3 Allens Rd Montmorency	4	House	\$1,300,000	29 Jan 2025
	18 Grand Blvd Montmorency	3	House	\$1,140,000	25 Jan 2025
	2/13 Adam Cr Montmorency	3	Flat/Unit/Apartment	\$680,000	22 Jan 2025
	114 Sherbourne Rd Montmorency	3	House	\$780,000	20 Jan 2025

#### MONTMORENCY SUBURB REPORT

# Sold Properties<sup>a</sup>

Address		Bedrooms	Туре	Price	Sold
	7 Quinn Way Montmorency	4	House	\$1,075,000	15 Jan 2025
	6/30 Alexander St Montmorency	2	Unit	\$680,000	11 Jan 2025
	1/98 Mountain View Rd Montmorency	3	Townhouse	\$785,000	11 Jan 2025
	3/42 Para Rd Montmorency	3	Townhouse	\$900,000	28 Dec 2024
	1/3 Station Rd Montmorency	3	Flat/Unit/Apartment	\$730,000	21 Dec 2024
	27 Sackville St Montmorency	5	House	\$1,000,000	21 Dec 2024
	421 Main Rd Montmorency	4	House	\$960,000	21 Dec 2024
	1/54 Kelvin Av Montmorency	3	Unit	\$900,000	21 Dec 2024
	3/3 Station Rd Montmorency	3	Unit	\$636,000	20 Dec 2024
	4/96 Para Rd Montmorency	2	Unit	\$618,000	20 Dec 2024
	1/5 Calrossie Av Montmorency	4	House	\$1,200,000	20 Dec 2024
	8 Airlie Rd Montmorency	6	House	\$1,340,000	19 Dec 2024

# Sold Properties<sup>2</sup>

Address		Bedrooms	Туре	Price	Sold
	80 Rattray Rd Montmorency	4	House	\$1,135,000	19 Dec 2024
	71 Sackville St Montmorency	4	House	\$1,370,000	17 Dec 2024
	19a Graeme Av Montmorency	2	Unit	\$490,000	16 Dec 2024
	9 Buena Vista Dr Montmorency	3	House	\$1,025,000	13 Dec 2024
S SV	29 Alexander St Montmorency	4	House	\$1,020,000	13 Dec 2024
	35a Looker Rd MONTMORENCY	2	House	\$820,000	05 Dec 2024
Remigrat	17 Wilson Av MONTMORENCY	3	House	\$1,125,000	02 Dec 2024
	1 Mcfarlane St Montmorency	3	House	\$1,100,000	01 Dec 2024
	85 Airlie Rd Montmorency	3	House	\$1,250,000	30 Nov 2024
	2/84 Sherbourne Rd Montmorency	2	Unit	\$660,000	30 Nov 2024
	4/48 Airlie Rd Montmorency	3	House	\$1,045,000	30 Nov 2024
	1/42 Para Rd Montmorency	3	Townhouse	\$845,000	29 Nov 2024



Eltham Office 1022 Main Road, Eltham 03 9431 1222

jelliscraig.com.au

Data is current as of PDF generation date 01/03/2025

- \* Updated Quarterly for the past 12 months
- ^ Updated daily for the past quarter
- ~ Updated daily: 33 recent results.

This publication contains data, analytics, statistics and other information supplied by PROPERTYDATAONLINE PTY LTD (PropertyData). The data provided in this publication is of a general nature and should not be construed as specific advice or relied upon in lieu of appropriate professional advice.

PropertyData relies upon data supplied by third parties and while the data is checked and reviewed, PropertyData does not warrant the accuracy or completeness of the information to the full extent permitted by the law and excludes all loss or damage howsoever arising (including through negligence) in connection with the data supplied by PropertyData. The State of Victoria owns the copyright in the Property Sales Data and reproduction of that data in any way without the consent of the State of Victoria will constitute a breach of the Copyright Act 1968 (cth). The State of Victoria does not warrant the accuracy or completeness of the Property Sales Data and any person using or relying upon such information does so on the basis that the State of Victoria accepts no responsibility or liability whatsoever for any errors, faults, defects or omissions in the information supplied.