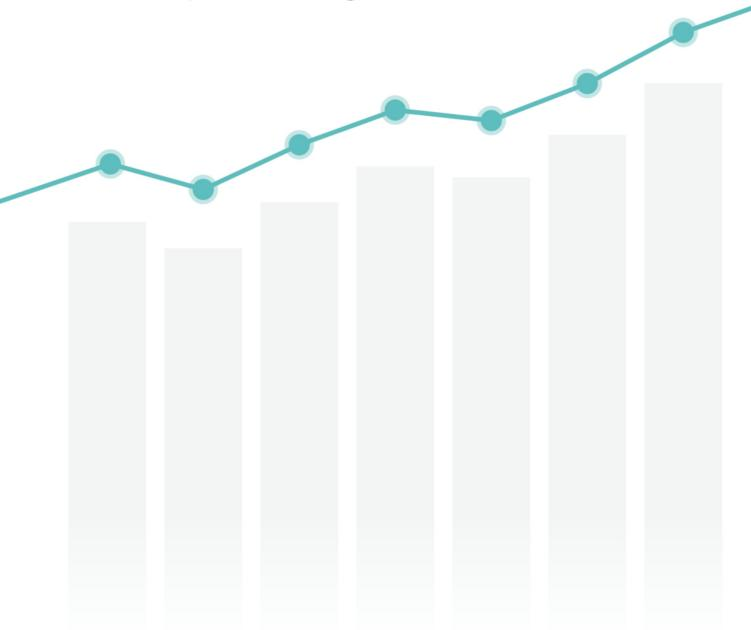


MOUNT ELIZA

# Suburb Report

Know your neighbourhood.



## Property Prices

Median House Price

Median Unit Price

Median

Quarterly Price Change

Median

Quarterly Price Change

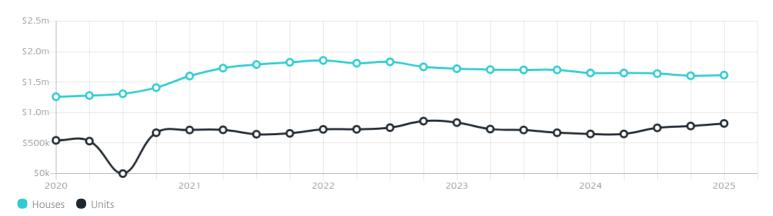
\$1.62m

0.62% ↑

\$823k

5.44%<sup>↑</sup>

#### Quarterly Price Change





# Surrounding Suburbs

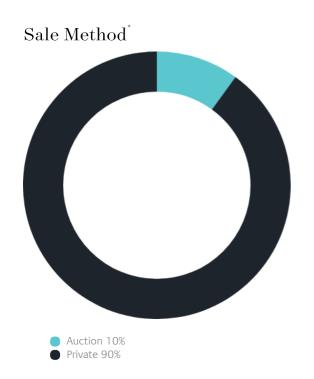
#### Median House Sale Price

Mount Eliza \$1,615,000
Mount Martha \$1,445,000
Patterson Lakes \$1,200,000
Frankston South \$1,160,000
Chelsea \$1,115,500
Mornington \$1,100,000
Bonbeach \$1,028,000
Carrum \$1,016,000
Chelsea Heights \$950,000

#### Median Unit Sale Price

Mount Martha \$830,000	
Mount Eliza \$822,500	
Carrum \$795,500	
Mornington \$775,000	
Chelsea Heights \$750,000	
Chelsea \$723,750	
Bonbeach \$715,000	
Patterson Lakes \$700,000	
Frankston South \$695,000	

## Sales Snapshot



Auction Clearance Rate

85.71%

Median Days on Market

66 days

Average Hold Period<sup>\*</sup>

6.3 years

### Insights



● Houses 92% ● Units 8%

Ownership

Owned Outright 47% Mortgaged 46% Rented 7%

Population <sup>^</sup>

18,734

Median Asking Rent per week\*

\$995

Population Growth

0

Rental Yield\*

2.87%

Median Age<sup>^</sup>

45 years

Median Household Size

2.8 people

## Sold Properties

Discover a snapshot of the most recent results for this suburb, to view the full 12 months of sales history, please go to jelliscraig.com.au/suburbinsights

Address		Bedrooms	Туре	Price	Sold
	40 Rutland Av Mount Eliza	4	House	\$3,100,000	30 Apr 2025
	68 Bethanga St Mount Eliza	3	House	\$1,305,000	16 Apr 2025
	1/165 Mount Eliza Way Mount Eliza	2	Unit	\$630,000	15 Apr 2025
	6a Dalsten Gr Mount Eliza	3	House	\$1,150,000	11 Apr 2025
	15 Baden Powell Pl Mount Eliza	3	House	\$1,300,000	09 Apr 2025
SARAGE ST	18 Wynnstay Rd Mount Eliza	4	House	\$1,230,000	07 Apr 2025
A SAN	10 Rendlesham Av Mount Eliza	4	House	\$2,130,000	05 Apr 2025
S PERMISE	3/12 Leicester Av Mount Eliza	1	Unit	\$400,000	03 Apr 2025
	57 Autumn Cr Mount Eliza	4	House	\$1,450,000	03 Apr 2025
	21 Koetong Pde Mount Eliza	3	House	\$1,390,000	01 Apr 2025
	1/1-3 Betty Av Mount Eliza	2	Unit	\$525,000	27 Mar 2025
5-	50 Eliza Dr Mount Eliza	7	House	\$2,000,000	25 Mar 2025

# Sold Properties<sup>2</sup>

Address		Bedrooms	Туре	Price	Sold
	183 Wooralla Dr Mount Eliza	3	House	\$1,235,000	24 Mar 2025
TOTAL STREET,	3 Jerula Av Mount Eliza	4	House	\$3,150,000	22 Mar 2025
	7 Gillards Rd Mount Eliza	3	House	\$1,230,000	22 Mar 2025
	3 Richman Dr Mount Eliza	4	House	\$2,100,000	22 Mar 2025
	64 Wimbledon Av Mount Eliza	3	House	\$1,435,000	21 Mar 2025
	1 Cummins La Mount Eliza	5	House	\$2,075,000	20 Mar 2025
	19 Koornalla Cr Mount Eliza	4	House	\$1,775,000	18 Mar 2025
	61 Two Bays Rd Mount Eliza	4	House	\$1,605,000	14 Mar 2025
	92 Quinns Pde Mount Eliza	3	House	\$1,250,000	11 Mar 2025
	13 Eliza Dr Mount Eliza	5	House	\$1,945,000	08 Mar 2025
T STORY	57a Canadian Bay Rd Mount Eliza	5	House	\$5,700,000	06 Mar 2025
	77 Canadian Bay Rd Mount Eliza	2	House	\$832,000	05 Mar 2025

# Sold Properties<sup>2</sup>

Address		Bedrooms	Туре	Price	Sold
The state of the s	18 Andacani Ct Mount Eliza	4	House	\$2,127,000	03 Mar 2025
	174 Humphries Rd Mount Eliza	4	House	\$1,555,000	01 Mar 2025
	43 Erang Dr Mount Eliza	4	House	\$1,350,000	28 Feb 2025
	12 Le Grand Cl Mount Eliza	4	House	\$1,490,000	27 Feb 2025
	69 Banool Cr Mount Eliza	4	House	\$1,450,000	25 Feb 2025
	68A Glen Shian La Mount Eliza	5	House	\$6,100,000	25 Feb 2025
	29 Jacksons Rd Mount Eliza	5	House	\$6,200,000	24 Feb 2025
	21 Blake Ct Mount Eliza	5	House	\$1,430,000	22 Feb 2025
	1/28 Clarkestown Av Mount Eliza	2	Unit	\$890,000	22 Feb 2025
	31 Yewers Av Mount Eliza	4	House	\$970,000	22 Feb 2025
	58 Koetong Pde Mount Eliza	3	House	\$1,070,000	20 Feb 2025
	1/66 Volitans Av Mount Eliza	2	House	\$765,000	17 Feb 2025



jelliscraig.com.au

Data is current as of PDF generation date 01/05/2025

- \* Updated Quarterly for the past 12 months
- ^ Updated daily for the past quarter
- ~ Updated daily: 33 recent results.

This publication contains data, analytics, statistics and other information supplied by PROPERTYDATAONLINE PTY LTD (PropertyData). The data provided in this publication is of a general nature and should not be construed as specific advice or relied upon in lieu of appropriate professional advice.

PropertyData relies upon data supplied by third parties and while the data is checked and reviewed, PropertyData does not warrant the accuracy or completeness of the information to the full extent permitted by the law and excludes all loss or damage howsoever arising (including through negligence) in connection with the data supplied by PropertyData. The State of Victoria owns the copyright in the Property Sales Data and reproduction of that data in any way without the consent of the State of Victoria will constitute a breach of the Copyright Act 1968 (cth). The State of Victoria does not warrant the accuracy or completeness of the Property Sales Data and any person using or relying upon such information does so on the basis that the State of Victoria accepts no responsibility or liability whatsoever for any errors, faults, defects or omissions in the information supplied.