

MOUNT WAVERLEY

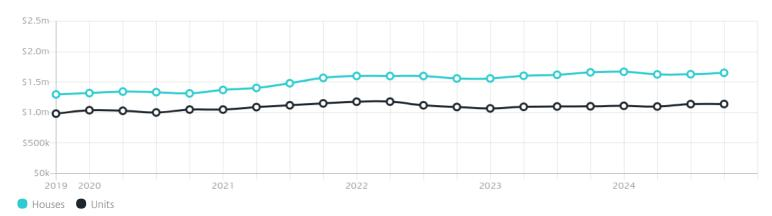
Suburb Report


Know your neighbourhood.

Property Prices

Median House Price [*]		Median Unit Price			
Median	Quarterly Price Change	Median	Quarterly Price Change		
\$1.65m	1.41%↑	\$1.14m	0.11%		

Quarterly Price Change^{*}





Surrounding Suburbs

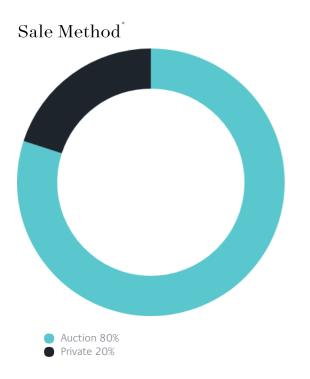
$Median \ House \ Sale \ Price^{^*}$

Glen Waverley \$1,702,000
Mount Waverley \$1,652,000
Wheelers Hill \$1,401,000
Burwood \$1,390,000
Oakleigh \$1,330,000
Burwood East \$1,289,000
Chadstone \$1,265,000
Huntingdale \$1,253,500
Oakleigh East \$1,170,000
Mulgrave \$1,060,000

Median Unit Sale $\operatorname{Price}^{^*}$

Wheelers Hill \$1,150,000
Mount Waverley \$1,140,333
Glen Waverley \$1,050,000
Oakleigh East \$921,000
Chadstone \$906,000
Mulgrave \$890,500
Burwood \$830,000
Burwood East \$678,500
Oakleigh \$522,500
Huntingdale \$457,500

Sales Snapshot



Auction Clearance Rate^{*} 85.42%

Median Days on Market[^] 29 days

Average Hold Period^{*} 6.8 years

Insights

Dwelling Type [^] Houses 69% Units 31%	Ownership Owned Outright 45% • Mortgaged 34% • Rented 21%				
Population	Median Asking Rent per week				
35,340	\$700				
Population $\operatorname{Growth}^{}$	Rental Yield [*]				
5.14%	2.18%				
Median Age [^]	Median Household Size				
40 years	2.7 people				

Sold Properties[~]

Discover a snapshot of the most recent results for this suburb, to view the full 12 months of sales history, please go to jelliscraig.com.au/suburbinsights

Address		Bedrooms	Туре	Price	Sold
	7 Dean Av Mount Waverley	3	House	\$1,210,000	30 Mar 2025
	14 Birralee St Mount Waverley	4	House	\$2,180,000	29 Mar 2025
	292 Huntingdale Rd Mount Waverley	3	House	\$1,265,000	29 Mar 2025
	2/16 Waimarie Dr Mount Waverley	4	Townhouse	\$1,445,800	29 Mar 2025
ALTHON A	1 Marie Ct MOUNT WAVERLEY	3	House	\$1,595,000	29 Mar 2025
	2/17 Forster Rd Mount Waverley	3	Townhouse	\$1,072,000	29 Mar 2025
	36 Sherwood Rd Mount Waverley	3	House	\$1,504,000	29 Mar 2025
	151 Ferntree Gully Rd Mount Waverley	6	Unit	\$1,575,000	25 Mar 2025
	7 Sesame St Mount Waverley	6	House	\$3,401,000	24 Mar 2025
	1/85 Headingley Rd Mount Waverley	3	Unit	\$1,070,000	22 Mar 2025
	21 Clarke Pl Mount Waverley	5	House	\$2,210,000	22 Mar 2025
ATTATA	18 Bradstreet Rd Mount Waverley	4	House	\$1,506,000	22 Mar 2025

Sold Properties^{*}

Address		Bedrooms	Туре	Price	Sold
New York	54 Outlook Rd Mount Waverley	4	House	\$1,566,000	22 Mar 2025
	2/7 Charlton St Mount Waverley	3	Unit	\$1,461,000	22 Mar 2025
	36 Sadie St Mount Waverley	5	House	\$1,440,000	22 Mar 2025
	56 Howard Av Mount Waverley	4	House	\$1,600,000	22 Mar 2025
	4 Nellie Ct Mount Waverley	4	House	\$2,515,000	22 Mar 2025
	3 Jack St Mount Waverley	3	House	\$2,210,000	22 Mar 2025
	25 Cinnabar Av Mount Waverley	4	House	\$1,500,000	21 Mar 2025
	1/16 Elm Gr Mount Waverley	3	Townhouse	\$1,020,000	21 Mar 2025
	2/8 Lee Av Mount Waverley	3	Unit	\$1,247,000	20 Mar 2025
	2/5 Irving St Mount Waverley	2	Unit	\$782,000	20 Mar 2025
	2/37 Windsor Av Mount Waverley	3	Unit	\$1,036,000	15 Mar 2025
	2/16 Kingston St Mount Waverley	2	Unit	\$732,000	15 Mar 2025

Sold Properties^{*}

Address		Bedrooms	Туре	Price	Sold
	16 Muir St Mount Waverley	3	House	\$1,751,000	15 Mar 2025
	32 Damon Rd Mount Waverley	3	House	\$1,305,000	15 Mar 2025
726m	13 Bennett Av Mount Waverley	3	House	\$1,850,000	11 Mar 2025
	135 Blackburn Rd Mount Waverley	5	House	\$1,600,000	09 Mar 2025
	34 Cratloe Rd Mount Waverley	3	House	\$3,650,000	08 Mar 2025
	35 Norray Av Mount Waverley	4	House	\$1,938,000	08 Mar 2025
	17 Hillside Rd Mount Waverley	3	House	\$1,721,000	08 Mar 2025
	14 Melissa St Mount Waverley	3	House	\$1,380,000	01 Mar 2025
	50 Swayfield Rd Mount Waverley	3	House	\$1,500,000	01 Mar 2025
	1/11 Wallabah St Mount Waverley	4	Townhouse	\$1,505,000	01 Mar 2025
	53 Josephine Av Mount Waverley	5	House	\$2,760,000	01 Mar 2025
	2/40 Kemp Av Mount Waverley	2	Unit	\$1,160,000	01 Mar 2025



jelliscraig.com.au

Data is current as of PDF generation date 01/04/2025

* Updated Quarterly for the past 12 months

^ Updated daily for the past quarter

~ Updated daily: 33 recent results.

This publication contains data, analytics, statistics and other information supplied by PROPERTYDATAONLINE PTY LTD (PropertyData). The data provided in this publication is of a general nature and should not be construed as specific advice or relied upon in lieu of appropriate professional advice.

PropertyData relies upon data supplied by third parties and while the data is checked and reviewed, PropertyData does not warrant the accuracy or completeness of the information to the full extent permitted by the law and excludes all loss or damage howsoever arising (including through negligence) in connection with the data supplied by PropertyData. The State of Victoria owns the copyright in the Property Sales Data and reproduction of that data in any way without the consent of the State of Victoria will constitute a breach of the Copyright Act 1968 (cth). The State of Victoria does not warrant the accuracy or completeness of the Property Sales Data and any person using or relying upon such information does so on the basis that the State of Victoria accepts no responsibility or liability whatsoever for any errors, faults, defects or omissions in the information supplied.