

MOUNT WAVERLEY

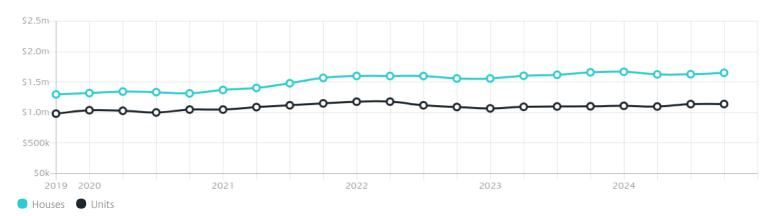
Suburb Report


Know your neighbourhood.

Property Prices

Median House Price		Median Unit Price [*]			
Median	Quarterly Price Change	Median	Quarterly Price Change		
\$1.65m	1.41%↑	\$1.14m	0.11%		

Quarterly Price Change^{*}





Surrounding Suburbs

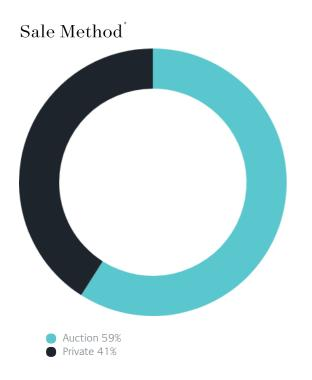
$Median \ House \ Sale \ Price^{^*}$

Glen Waverley \$1,702,000
Mount Waverley \$1,652,000
Wheelers Hill \$1,401,000
Burwood \$1,390,000
Oakleigh \$1,330,000
Burwood East \$1,289,000
Chadstone \$1,265,000
Huntingdale \$1,253,500
Oakleigh East \$1,170,000
Mulgrave \$1,060,000

${\rm Median}\ {\rm Unit}\ {\rm Sale}\ {\rm Price}^{^*}$

Wheelers Hill \$1,150,000
Mount Waverley \$1,140,333
Glen Waverley \$1,050,000
Oakleigh East \$921,000
Chadstone \$906,000
Mulgrave \$890,500
Burwood \$830,000
Burwood East \$678,500
Oakleigh \$522,500
Huntingdale \$457,500

Sales Snapshot



Auction Clearance Rate * 83.75%

Median Days on Market

 $30 \mathrm{~days}$

Average Hold Period^{*} 6.8 years

Insights

Dwelling Type [^] Houses 69% Units 31%	Ownership Owned Outright 45% Mortgaged 34% Rented 21%			
Population $35,340$	Median Asking Rent per week $\$700$			
Population Growth	Rental Yield [*]			
5.14%	<u>2.18%</u>			
Median Age [^] 40 years	Median Household Size [^] 2.7 people			

Sold Properties[~]

Discover a snapshot of the most recent results for this suburb, to view the full 12 months of sales history, please go to jelliscraig.com.au/suburbinsights

Address		Bedrooms	Туре	Price	Sold
	29 Hansen St Mount Waverley	3	House	\$1,609,999	16 Jan 2025
	1/52 Virginia St Mount Waverley	3	Unit	\$1,580,000	23 Dec 2024
Sold	3 Debbie St Mount Waverley	3	House	\$1,550,000	23 Dec 2024
	10 Aldrin Dr Mount Waverley	3	House	\$1,575,000	22 Dec 2024
	2/6 Charles St Mount Waverley	3	Unit	\$1,150,000	21 Dec 2024
	29 Mummery St Mount Waverley	3	House	\$2,061,000	21 Dec 2024
	3/10 Avondale Gr Mount Waverley	4	Townhouse	\$1,430,000	19 Dec 2024
	6/17 Forster Rd Mount Waverley	3	Townhouse	\$990,000	19 Dec 2024
	6 Esperance Rd Mount Waverley	4	House	\$1,652,000	14 Dec 2024
Lan Her -	8 Wills Av Mount Waverley	3	House	\$1,610,000	14 Dec 2024
	8/2 Gowan Rd Mount Waverley	2	Unit	\$805,000	14 Dec 2024
	568c Huntingdale Rd Mount Waverley	3	Townhouse	\$1,009,000	14 Dec 2024

Sold Properties[~]

Address		Bedrooms	Туре	Price	Sold
	10 Snead Ct Mount Waverley	4	House	\$1,388,888	14 Dec 2024
	1 Oakdene Ct Mount Waverley	6	House	\$2,110,000	14 Dec 2024
	1/13-15 Amber Gr Mount Waverley	4	Townhouse	\$1,620,000	14 Dec 2024
A A A A A A A A A A A A A A A A A A A	1/576 Huntingdale Rd Mount Waverley	3	Unit	\$910,000	11 Dec 2024
	2/8 Gwynne St Mount Waverley	3	Flat/Unit/Apartment	\$1,250,000	11 Dec 2024
	26 Marsham Rd Mount Waverley	3	House	\$1,630,000	09 Dec 2024
	12 Fairway Av Mount Waverley	5	House	\$1,385,000	09 Dec 2024
	25 Swayfield Rd Mount Waverley	3	House	\$1,500,000	09 Dec 2024
Sold	22 Amber Gr Mount Waverley	4	House	\$1,980,000	09 Dec 2024
	30 Leyland Rd Mount Waverley	5	House	\$2,200,000	07 Dec 2024
	1/26 Hayfield Rd Mount Waverley	4	Townhouse	\$1,771,000	07 Dec 2024
3 U	1/40 Darbyshire Rd Mount Waverley	3	Unit	\$982,000	07 Dec 2024

Sold Properties^{*}

Address		Bedrooms	Туре	Price	Sold
	1/30 Torroodun St Mount Waverley	3	Unit	\$895,000	07 Dec 2024
	73 Larch Cr Mount Waverley	3	House	\$1,753,000	07 Dec 2024
	13 Highclere Av Mount Waverley	3	House	\$1,220,000	07 Dec 2024
	11 Lucerne St Mount Waverley	2	Unit	\$839,500	07 Dec 2024
	23 Adelaide Av Mount Waverley	3	House	\$2,078,000	07 Dec 2024
	2/265 Lawrence Rd Mount Waverley	3	Unit	\$992,000	07 Dec 2024
	23 Walker Rd Mount Waverley	4	House	\$1,760,000	07 Dec 2024
	6 Corowa Ct Mount Waverley	5	House	\$1,650,000	07 Dec 2024
Sold	26 The Highway Mount Waverley	4	House	\$2,202,000	06 Dec 2024
730 sm	11 Andrew St Mount Waverley	3	House	\$1,550,000	04 Dec 2024
	1/22 Marsham Rd Mount Waverley	3	Unit	\$1,350,000	03 Dec 2024
	1/5 Edna St Mount Waverley	3	Flat/Unit/Apartment	\$1,080,000	03 Dec 2024



Monash Office 280 Stephensons Road, Mount Waverley 03 8849 8088

jelliscraig.com.au

Data is current as of PDF generation date 01/02/2025

* Updated Quarterly for the past 12 months

^ Updated daily for the past quarter

~ Updated daily: 33 recent results.

This publication contains data, analytics, statistics and other information supplied by PROPERTYDATAONLINE PTY LTD (PropertyData). The data provided in this publication is of a general nature and should not be construed as specific advice or relied upon in lieu of appropriate professional advice.

PropertyData relies upon data supplied by third parties and while the data is checked and reviewed, PropertyData does not warrant the accuracy or completeness of the information to the full extent permitted by the law and excludes all loss or damage howsoever arising (including through negligence) in connection with the data supplied by PropertyData. The State of Victoria owns the copyright in the Property Sales Data and reproduction of that data in any way without the consent of the State of Victoria will constitute a breach of the Copyright Act 1968 (cth). The State of Victoria does not warrant the accuracy or completeness of the Property Sales Data and any person using or relying upon such information does so on the basis that the State of Victoria accepts no responsibility or liability whatsoever for any errors, faults, defects or omissions in the information supplied.