

MOUNT WAVERLEY

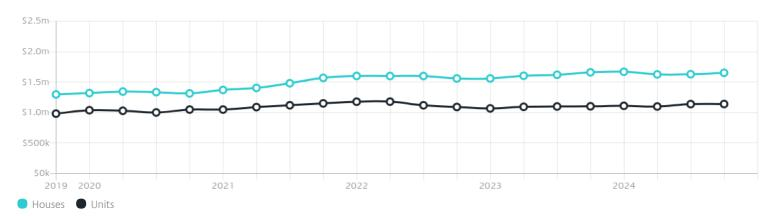
Suburb Report


Know your neighbourhood.

Property Prices

Median House Price		Median Unit Price [*]			
Median	Quarterly Price Change	Median	Quarterly Price Change		
\$1.65m	1.41%↑	\$1.14m	0.11%		

Quarterly Price Change^{*}





Surrounding Suburbs

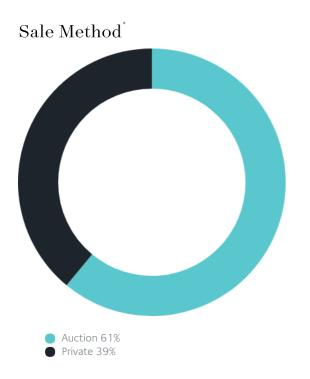
$Median \ House \ Sale \ Price^{^*}$

Glen Waverley \$1,702,000
Mount Waverley \$1,652,000
Wheelers Hill \$1,401,000
Burwood \$1,390,000
Oakleigh \$1,330,000
Burwood East \$1,289,000
Chadstone \$1,265,000
Huntingdale \$1,253,500
Oakleigh East \$1,170,000
Mulgrave \$1,060,000

${\rm Median}\ {\rm Unit}\ {\rm Sale}\ {\rm Price}^{^*}$

Wheelers Hill \$1,150,000
Mount Waverley \$1,140,333
Glen Waverley \$1,050,000
Oakleigh East \$921,000
Chadstone \$906,000
Mulgrave \$890,500
Burwood \$830,000
Burwood East \$678,500
Oakleigh \$522,500
Huntingdale \$457,500

Sales Snapshot



Auction Clearance Rate * 86.67%

Median Days on Market[^] 31 days

Average Hold Period^{*} 6.8 years

Insights

Dwelling Type [^] Houses 69% Units 31%	Ownership Owned Outright 45% • Mortgaged 34% • Rented 21%				
Population	Median Asking Rent per week				
35,340	\$700				
Population $\operatorname{Growth}^{}$	Rental Yield [*]				
5.14%	2.18%				
Median Age [^]	Median Household Size				
40 years	2.7 people				

Sold Properties[~]

Discover a snapshot of the most recent results for this suburb, to view the full 12 months of sales history, please go to jelliscraig.com.au/suburbinsights

Address		Bedrooms	Туре	Price	Sold
	8 Darbyshire Rd Mount Waverley	5	House	\$1,600,000	27 Feb 2025
	3/6 Hillview Av Mount Waverley	3	Unit	\$1,005,000	22 Feb 2025
	1/14 William St Mount Waverley	3	Townhouse	\$1,400,000	22 Feb 2025
	292 Lawrence Rd Mount Waverley	5	House	\$1,920,000	22 Feb 2025
	3/16-18 Lee Av Mount Waverley	3	Unit	\$930,000	22 Feb 2025
	9 St Cloud Ct Mount Waverley	3	House	\$1,415,000	22 Feb 2025
	5a Jacqueline Rd Mount Waverley	5	Townhouse	\$1,545,000	22 Feb 2025
	14 Joy St Mount Waverley	5	House	\$2,395,000	19 Feb 2025
	8 Albert St Mount Waverley	3	House	\$1,968,000	15 Feb 2025
Sold	524 Waverley Rd Mount Waverley	3	House	\$1,360,000	15 Feb 2025
Participation in the second se	2 Dargo Ct Mount Waverley	6	House	\$1,790,000	15 Feb 2025
	13 Pindan Ct Mount Waverley	4	House	\$1,472,816	15 Feb 2025

Sold Properties[~]

Address		Bedrooms	Туре	Price	Sold
	48 Alice St Mount Waverley	5	House	\$2,000,000	13 Feb 2025
	3/344-346 Waverley Rd Mount Waverley	2	Unit	\$690,000	11 Feb 2025
	294 Lawrence Rd Mount Waverley	5	House	\$1,950,000	10 Feb 2025
	7 Glendowan Rd Mount Waverley	5	House	\$1,731,000	10 Feb 2025
	46 Winbourne Rd MOUNT WAVERLEY	3	House	\$2,207,000	08 Feb 2025
	81 Hilton St Mount Waverley	6	House	\$3,505,000	08 Feb 2025
	1 Carinya Ct Mount Waverley	5	House	\$1,618,000	08 Feb 2025
734m	18 Outlook Rd Mount Waverley	2	House	\$1,450,000	06 Feb 2025
	4 Bishop Ct Mount Waverley	6	House	\$2,351,000	05 Feb 2025
	1a Pamela St Mount Waverley	3	Unit	\$1,070,000	03 Feb 2025
	2B Mclaren St Mount Waverley	4	House	\$1,352,000	01 Feb 2025
	29 Hansen St Mount Waverley	3	House	\$1,609,999	16 Jan 2025

Sold Properties^{*}

Address		Bedrooms	Туре	Price	Sold
	7 Huntingtower Cr Mount Waverley	5	House	\$1,830,000	15 Jan 2025
	2/23 Park Rd Mount Waverley	5	Townhouse	\$1,660,000	14 Jan 2025
	3/4 Cameron St Mount Waverley	2	Unit	\$728,300	07 Jan 2025
Sold	3 Debbie St Mount Waverley	3	House	\$1,550,000	23 Dec 2024
	1/52 Virginia St Mount Waverley	3	Unit	\$1,580,000	23 Dec 2024
	10 Aldrin Dr Mount Waverley	3	House	\$1,575,000	22 Dec 2024
	2/6 Charles St Mount Waverley	3	Unit	\$1,150,000	21 Dec 2024
	29 Mummery St Mount Waverley	3	House	\$2,061,000	21 Dec 2024
	3/10 Avondale Gr Mount Waverley	4	Townhouse	\$1,430,000	19 Dec 2024
	6/17 Forster Rd Mount Waverley	3	Townhouse	\$990,000	19 Dec 2024
	34 Kay St Mount Waverley	4	House	\$1,286,000	16 Dec 2024
	3 Alluvium Way Mount Waverley	4	House	\$1,350,000	14 Dec 2024



Monash Office 280 Stephensons Road, Mount Waverley 03 8849 8088

jelliscraig.com.au

Data is current as of PDF generation date 01/03/2025

* Updated Quarterly for the past 12 months

^ Updated daily for the past quarter

~ Updated daily: 33 recent results.

This publication contains data, analytics, statistics and other information supplied by PROPERTYDATAONLINE PTY LTD (PropertyData). The data provided in this publication is of a general nature and should not be construed as specific advice or relied upon in lieu of appropriate professional advice.

PropertyData relies upon data supplied by third parties and while the data is checked and reviewed, PropertyData does not warrant the accuracy or completeness of the information to the full extent permitted by the law and excludes all loss or damage howsoever arising (including through negligence) in connection with the data supplied by PropertyData. The State of Victoria owns the copyright in the Property Sales Data and reproduction of that data in any way without the consent of the State of Victoria will constitute a breach of the Copyright Act 1968 (cth). The State of Victoria does not warrant the accuracy or completeness of the Property Sales Data and any person using or relying upon such information does so on the basis that the State of Victoria accepts no responsibility or liability whatsoever for any errors, faults, defects or omissions in the information supplied.