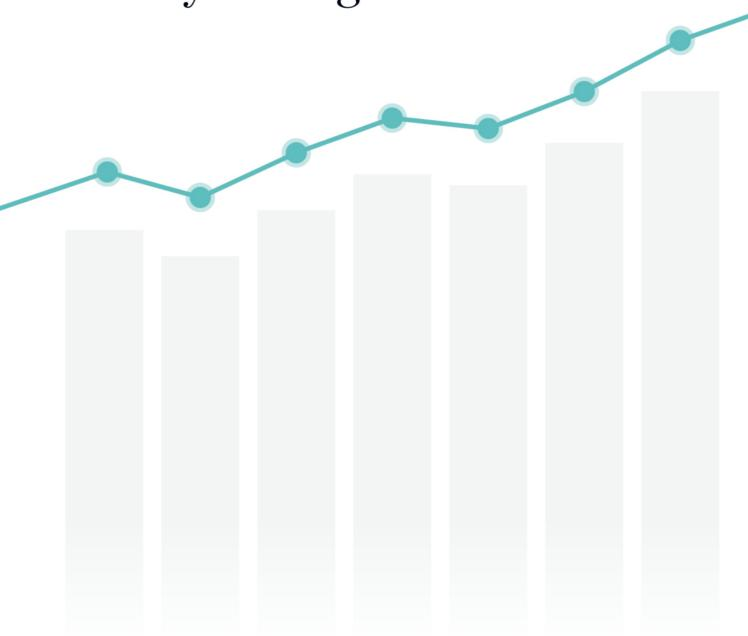


NORTH MELBOURNE

# Suburb Report

Know your neighbourhood.



### Property Prices

Median House Price

Median Unit Price

Median

Quarterly Price Change

Median

Quarterly Price Change

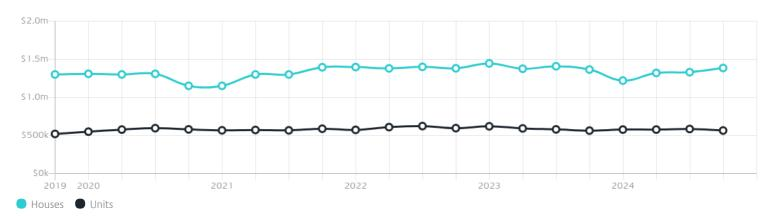
\$1.39m


4.13% **↑** 

\$565k

-3.41%

#### Quarterly Price Change





1

## Surrounding Suburbs

#### Median House Sale Price

East Melbourne \$3,750,000	
Albert Park \$2,287,500	
Fitzroy \$1,775,000	
Parkville \$1,760,000	
West Melbourne \$1,500,000	
North Melbourne \$1,330,000	
Collingwood \$1,145,000	

#### Median Unit Sale Price

Albert Park \$1,212,500
East Melbourne \$760,000
Fitzroy \$756,000
Collingwood \$625,000
Docklands \$610,000
Southbank \$570,000
North Melbourne \$565,000
Parkville \$560,000
West Melbourne \$500,000
Melbourne \$485,000

#### Sales Snapshot



Auction Clearance Rate

62.5%

Median Days on Market

35 days

Average Hold Period<sup>\*</sup>

6.6 years

#### Insights

Dwelling Type



Ownership



Population <sup>^</sup>

14,953

Median Asking Rent per week\*

\$720

Population Growth

0.09%

Rental Yield\*

2.78%

Median Age<sup>^</sup>

31 years

Median Household Size

2 people

## Sold Properties<sup>a</sup>

Discover a snapshot of the most recent results for this suburb, to view the full 12 months of sales history, please go to jelliscraig.com.au/suburbinsights

Address		Bedrooms	Туре	Price	Sold
	19 Wilson Mews North Melbourne	2	Townhouse	\$845,000	22 Jan 2025
	A20/335 Abbotsford St North Melbourne	2	Unit	\$693,000	22 Jan 2025
	318/86 Macaulay Rd North Melbourne	2	Apartment	\$490,000	21 Jan 2025
	6/201 Abbotsford St NORTH MELBOURNE	2	House	\$1,125,000	17 Jan 2025
	502/97 Flemington Rd North Melbourne	2	Apartment	\$540,000	24 Dec 2024
	534/23 Blackwood St North Melbourne	2	Apartment	\$560,000	24 Dec 2024
	6/55 Haines St North Melbourne	2	Apartment	\$600,000	21 Dec 2024
Miller	9/5 Bedford St North Melbourne	2	Apartment	\$661,000	18 Dec 2024
	214/108 Haines St North Melbourne	1	Flat/Unit/Apartment	\$395,000	17 Dec 2024
	74 Chapman St NORTH MELBOURNE	3	House	\$845,000	16 Dec 2024
	257 Abbotsford St North Melbourne	2	House	\$841,000	14 Dec 2024
	708/33 Blackwood St North Melbourne	2	Apartment	\$468,000	13 Dec 2024

# Sold Properties

Address		Bedrooms	Туре	Price	Sold
Preced	501/6 High St North Melbourne	1	Apartment	\$128,000	13 Dec 2024
	210/55 Villiers St North Melbourne	1	Apartment	\$158,000	13 Dec 2024
	508/6 High St North Melbourne	1	Unit	\$125,000	11 Dec 2024
	21/1 Oconnell St North Melbourne	1	Apartment	\$157,000	11 Dec 2024
	103/275 Abbotsford St North Melbourne	2	Apartment	\$750,000	11 Dec 2024
	17 Baillie St North Melbourne	2	House	\$710,000	07 Dec 2024
	19 Baillie St North Melbourne	2	House	\$710,000	07 Dec 2024
	53-55 Canning St North Melbourne	3	House	\$1,825,000	07 Dec 2024
	113/55 Villiers St North Melbourne	1	Flat / Unit / Apartment	\$157,500	06 Dec 2024
	60/171 Flemington Rd North Melbourne	2	House	\$442,500	05 Dec 2024
	405/275 Abbotsford St North Melbourne	3	Apartment	\$1,140,000	04 Dec 2024
	908/108 Haines St North Melbourne	1	Apartment	\$390,000	04 Dec 2024

## Sold Properties

Address		Bedrooms	Туре	Price	Sold
	97 Chapman St North Melbourne	2	House	\$1,225,000	02 Dec 2024
	100 Molesworth St North Melbourne	3	Townhouse (Conjoined)	\$1,030,000	30 Nov 2024
	39 Curzon St North Melbourne	2	House	\$970,000	30 Nov 2024
	401/39 Racecourse Rd North Melbourne	2	Apartment	\$360,000	27 Nov 2024
	512/97 Flemington Rd North Melbourne	1	Apartment	\$265,000	27 Nov 2024
	3/700 Queensberry St North Melbourne	3	Flat/Unit/Apartment	\$830,000	27 Nov 2024
	10/1 Villiers St North Melbourne	1	Strata Unit/Flat	\$460,000	25 Nov 2024
	102/11 Oconnell St North Melbourne	1	Flat/Unit/Apartment	\$207,500	25 Nov 2024
	85 Howard St North Melbourne	3	House	\$2,100,000	22 Nov 2024
	8 Mugg La North Melbourne	3	Townhouse	\$1,260,000	22 Nov 2024
	303/5 Courtney St North Melbourne	2	Flat/Unit/Apartment	\$660,000	22 Nov 2024
	184 Abbotsford St North Melbourne	3	House	\$1,400,000	21 Nov 2024



Please contact your local Jellis Craig office

jelliscraig.com.au

Data is current as of PDF generation date 01/02/2025

- \* Updated Quarterly for the past 12 months
- ^ Updated daily for the past quarter
- ~ Updated daily: 33 recent results.

This publication contains data, analytics, statistics and other information supplied by PROPERTYDATAONLINE PTY LTD (PropertyData). The data provided in this publication is of a general nature and should not be construed as specific advice or relied upon in lieu of appropriate professional advice.

PropertyData relies upon data supplied by third parties and while the data is checked and reviewed, PropertyData does not warrant the accuracy or completeness of the information to the full extent permitted by the law and excludes all loss or damage howsoever arising (including through negligence) in connection with the data supplied by PropertyData. The State of Victoria owns the copyright in the Property Sales Data and reproduction of that data in any way without the consent of the State of Victoria will constitute a breach of the Copyright Act 1968 (cth). The State of Victoria does not warrant the accuracy or completeness of the Property Sales Data and any person using or relying upon such information does so on the basis that the State of Victoria accepts no responsibility or liability whatsoever for any errors, faults, defects or omissions in the information supplied.