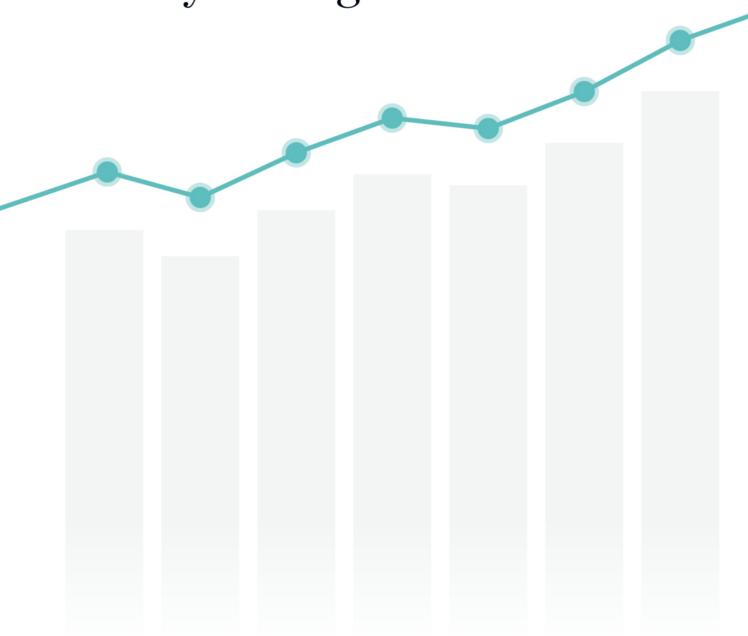


NUNAWADING

# Suburb Report

Know your neighbourhood.



## Property Prices

Median House Price

Median Unit Price

Median

Quarterly Price Change

Median

Quarterly Price Change

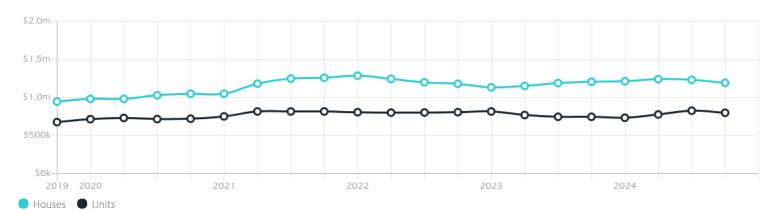
\$1.19m


-3.25%  $\checkmark$ 

\$798k

-3.33% \

#### Quarterly Price Change





## Surrounding Suburbs

#### Median House Sale Price

Doncaster East \$1,600,000
Blackburn \$1,517,000
Vermont South \$1,482,500
Blackburn South \$1,343,500
Vermont \$1,300,000
Burwood East \$1,289,000
Blackburn North \$1,268,000
Nunawading \$1,190,000
Forest Hill \$1,190,000
Mitcham \$1,181,500

#### Median Unit Sale Price

Vermont South \$971,500
Doncaster East \$962,500
Blackburn North \$953,200
Vermont \$933,944
Blackburn South \$870,000
Mitcham \$821,800
Nunawading \$797,500
Forest Hill \$775,000
Burwood East \$678,500
Blackburn \$670,000

## Sales Snapshot



Auction Clearance Rate

83.33%

Median Days on Market

27 days

Average Hold Period\*

7.8 years

### Insights

Dwelling Type

● Houses 69% ● Units 31%

Ownership<sup>^</sup>

Owned Outright 35%Mortgaged 39%Rented 26%

Population <sup>^</sup>

12,413

Median Asking Rent per week\*

\$595

Population Growth

4.52%

Rental Yield\*

2.54%

Median Age<sup>^</sup>

39 years

Median Household Size

2.6 people

# Sold Properties<sup>a</sup>

Discover a snapshot of the most recent results for this suburb, to view the full 12 months of sales history, please go to jelliscraig.com.au/suburbinsights

Address		Bedrooms	Туре	Price	Sold
1/31 NUNAN	Mount Pleasant Rd NADING	2	Unit	\$640,000	28 Jan 2025
2/36 N Nunaw	Mount Pleasant Rd vading	2	Unit	\$685,000	04 Jan 2025
1/16 ( Nunaw	Oxford St vading	4	House	\$880,000	22 Dec 2024
73 Mo Nunaw	unt pleasant Rd vading	3	House	\$915,800	21 Dec 2024
252 Sp Nunaw	oringfield Rd vading	4	House	\$2,150,000	21 Dec 2024
1/295 Nunaw	Springvale Rd vading	4	Unit	\$850,000	20 Dec 2024
109 Es Nunaw	edale St vading	4	House	\$1,235,000	20 Dec 2024
1 Lynn NUNA\	e Ct NADING	3	House	\$1,040,000	19 Dec 2024
82A Es Nunaw	dale St vading	3	House	\$980,000	18 Dec 2024
40 Spr Nunaw	ingvale Rd vading	2	House	\$750,000	17 Dec 2024
35 Spr Nunaw	ingvale Rd vading	4	House	\$925,000	14 Dec 2024
68 Esd Nunaw		3	House	\$1,189,000	14 Dec 2024

# Sold Properties<sup>a</sup>

Address		Bedrooms	Туре	Price	Sold
	9 Oleanda Cr Nunawading	3	House	\$1,077,000	07 Dec 2024
	2/2 Lasiandra Av Nunawading	2	Unit	\$535,500	03 Dec 2024
	38 Lindsay Av Nunawading	3	House	\$1,145,000	30 Nov 2024
	3 Suffolk St Nunawading	3	House	\$1,119,000	23 Nov 2024
	217/193-195 Springvale Rd Nunawading	1	Apartment	\$290,000	21 Nov 2024
	19 Abelia St Nunawading	2	Unit	\$725,000	19 Nov 2024
	23 Tasman Av Nunawading	3	House	\$1,000,000	09 Nov 2024
A	7 Ferdinand St Nunawading	3	House	\$911,000	09 Nov 2024
	40 Ashwood Dr Nunawading	4	House	\$1,110,000	04 Nov 2024
	7 Burnt St Nunawading	4	House	\$1,657,500	26 Oct 2024
	22 Oshannessy St Nunawading	2	House	\$1,139,500	26 Oct 2024
	49 Kett St Nunawading	3	House	\$930,000	25 Oct 2024

# Sold Properties

Address		Bedrooms	Туре	Price	Sold
	2/253 Springvale Rd Nunawading	3	Strata Unit/Villa Unit/Townhouse	\$960,000	25 Oct 2024
	2/213 Springvale Rd Nunawading	3	Flat/Unit/Apartment	\$765,000	24 Oct 2024
	4/22 Luckie St Nunawading	1	Unit	\$349,000	24 Oct 2024
	1 Lindsay Av Nunawading	3	House	\$1,040,000	20 Oct 2024
	11 Tasman Av Nunawading	3	House	\$955,500	19 Oct 2024
	5 Eugenia St Nunawading	4	House	\$1,362,000	19 Oct 2024
	15 Browns Rd NUNAWADING	4	House	\$1,080,000	16 Oct 2024
	24 Oshannessy St Nunawading	3	House	\$1,122,450	14 Oct 2024
	55 Kett St Nunawading	4	House	\$1,255,000	12 Oct 2024
	44 Lorikeet St Nunawading	5	House	\$1,265,888	12 Oct 2024
	3/1a East India Av NUNAWADING	2	Unit	\$790,000	12 Oct 2024
	5/359 Springfield Rd Nunawading	3	Unit	\$780,000	12 Oct 2024



Whitehorse Office 166 Whitehorse Road, Blackburn 03 9908 5700

jelliscraig.com.au

Data is current as of PDF generation date 01/02/2025

- \* Updated Quarterly for the past 12 months
- ^ Updated daily for the past quarter
- ~ Updated daily: 33 recent results.

This publication contains data, analytics, statistics and other information supplied by PROPERTYDATAONLINE PTY LTD (PropertyData). The data provided in this publication is of a general nature and should not be construed as specific advice or relied upon in lieu of appropriate professional advice.

PropertyData relies upon data supplied by third parties and while the data is checked and reviewed, PropertyData does not warrant the accuracy or completeness of the information to the full extent permitted by the law and excludes all loss or damage howsoever arising (including through negligence) in connection with the data supplied by PropertyData. The State of Victoria owns the copyright in the Property Sales Data and reproduction of that data in any way without the consent of the State of Victoria will constitute a breach of the Copyright Act 1968 (cth). The State of Victoria does not warrant the accuracy or completeness of the Property Sales Data and any person using or relying upon such information does so on the basis that the State of Victoria accepts no responsibility or liability whatsoever for any errors, faults, defects or omissions in the information supplied.