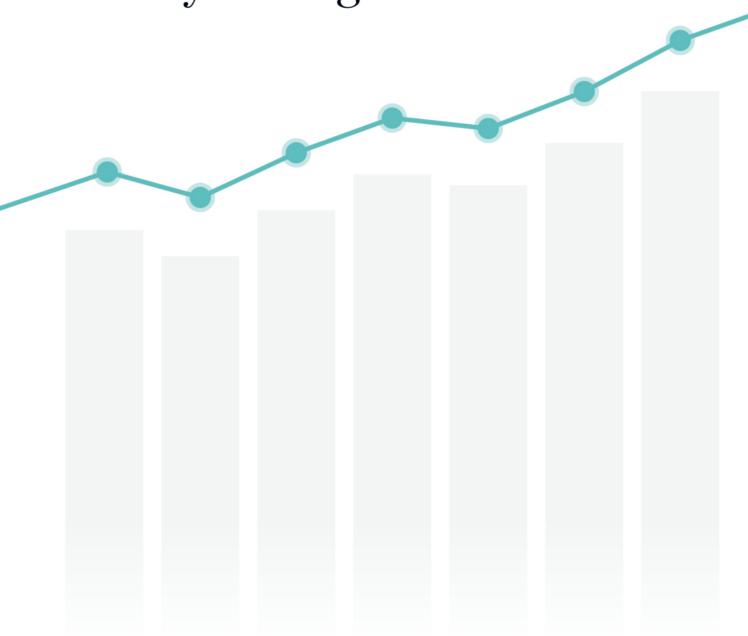


NUNAWADING

# Suburb Report

Know your neighbourhood.



## Property Prices

Median House Price

Median Unit Price

Median

Quarterly Price Change

Median

Quarterly Price Change

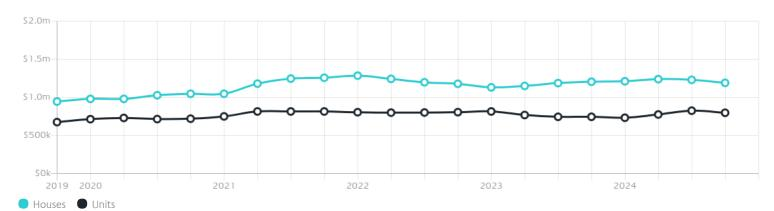
\$1.19m


-3.25%  $\checkmark$ 

\$798k

-3.33% \

#### Quarterly Price Change





# Surrounding Suburbs

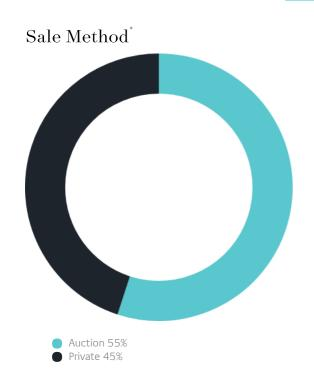
#### Median House Sale Price

Doncaster East \$1,600,000
Blackburn \$1,517,000
Vermont South \$1,482,500
Blackburn South \$1,343,500
Vermont \$1,300,000
Burwood East \$1,289,000
Blackburn North \$1,268,000
Nunawading \$1,190,000
Forest Hill \$1,190,000
Mitcham \$1,181,500

#### Median Unit Sale Price

Vermont South \$971,500
Doncaster East \$962,500
Blackburn North \$953,200
Vermont \$933,944
Blackburn South \$870,000
Mitcham \$821,800
Nunawading \$797,500
Forest Hill \$775,000
Burwood East \$678,500
Blackburn \$670,000

## Sales Snapshot



Auction Clearance Rate

83.33%

Median Days on Market

29 days

Average Hold Period\*

7.8 years

### Insights

Dwelling Type

Houses 69%
Units 31%

Population <sup>^</sup>

12,413

Population Growth

4.52%

Median Age<sup>^</sup>

39 years

Ownership



Owned Outright 35% Mortgaged 39% Rented 26%

Median Asking Rent per week\*

\$595

Rental Yield\*

2.54%

Median Household Size

2.6 people

## Sold Properties<sup>a</sup>

Discover a snapshot of the most recent results for this suburb, to view the full 12 months of sales history, please go to jelliscraig.com.au/suburbinsights

Address		Bedrooms	Туре	Price	Sold
	402/193-195 Springvale Rd Nunawading	1	Apartment	\$320,000	27 Feb 2025
	3/377-383 Springfield Rd Nunawading	2	Unit	\$735,000	15 Feb 2025
SOLU	22 Blue Hills Av Nunawading	3	House	\$980,000	11 Feb 2025
	32 High St NUNAWADING	5	House	\$2,620,000	09 Feb 2025
825m	226 Springvale Rd Nunawading	2	House	\$900,000	04 Feb 2025
	1/31 Mount Pleasant Rd NUNAWADING	2	Unit	\$640,000	28 Jan 2025
	209/12 Wood St Nunawading	2	Unit	\$467,000	14 Jan 2025
	2/36 Mount Pleasant Rd Nunawading	2	Unit	\$685,000	04 Jan 2025
	102/193 Springvale Rd Nunawading	1	Subdivided Flat - Single OYO Flat	\$300,000	30 Dec 2024
	1/16 Oxford St Nunawading	4	House	\$880,000	22 Dec 2024
	73 Mount Pleasant Rd Nunawading	3	House	\$915,800	21 Dec 2024
	252 Springfield Rd Nunawading	4	House	\$2,150,000	21 Dec 2024

# Sold Properties<sup>a</sup>

Address		Bedrooms	Туре	Price	Sold
	1/295 Springvale Rd Nunawading	4	Unit	\$850,000	20 Dec 2024
	109 Esdale St Nunawading	4	House	\$1,235,000	20 Dec 2024
	1 Lynne Ct NUNAWADING	3	House	\$1,040,000	19 Dec 2024
	82A Esdale St Nunawading	3	House	\$980,000	18 Dec 2024
	40 Springvale Rd Nunawading	2	House	\$750,000	17 Dec 2024
	35 Springvale Rd Nunawading	4	House	\$925,000	14 Dec 2024
	68 Esdale St Nunawading	3	House	\$1,189,000	14 Dec 2024
	9 Oleanda Cr Nunawading	3	House	\$1,077,000	07 Dec 2024
	9 Kendall St Nunawading	3	House	\$1,025,000	07 Dec 2024
	2/2 Lasiandra Av Nunawading	2	Unit	\$535,500	03 Dec 2024
	38 Lindsay Av Nunawading	3	House	\$1,145,000	30 Nov 2024
	9 Koroit St Nunawading	4	House	\$1,235,000	23 Nov 2024

# Sold Properties

Address		Bedrooms	Туре	Price	Sold
	3 Suffolk St Nunawading	3	House	\$1,119,000	23 Nov 2024
TE TE	217/193-195 Springvale Rd Nunawading	1	Apartment	\$290,000	21 Nov 2024
	19 Abelia St Nunawading	2	Unit	\$725,000	19 Nov 2024
	23 Tasman Av Nunawading	3	House	\$1,000,000	09 Nov 2024
A	7 Ferdinand St Nunawading	3	House	\$911,000	09 Nov 2024
	40 Ashwood Dr Nunawading	4	House	\$1,110,000	04 Nov 2024
	7 Burnt St Nunawading	4	House	\$1,657,500	26 Oct 2024
Page access 20)	22 Oshannessy St Nunawading	2	House	\$1,139,500	26 Oct 2024
	49 Kett St Nunawading	3	House	\$930,000	25 Oct 2024
	2/253 Springvale Rd Nunawading	3	Strata Unit/Villa Unit/Townhouse	\$960,000	25 Oct 2024
	2/213 Springvale Rd Nunawading	3	Flat/Unit/Apartment	\$765,000	24 Oct 2024
	4/22 Luckie St Nunawading	1	Unit	\$349,000	24 Oct 2024



Whitehorse Office 166 Whitehorse Road, Blackburn 03 9908 5700

jelliscraig.com.au

Data is current as of PDF generation date 01/03/2025

- \* Updated Quarterly for the past 12 months
- ^ Updated daily for the past quarter
- ~ Updated daily: 33 recent results.

This publication contains data, analytics, statistics and other information supplied by PROPERTYDATAONLINE PTY LTD (PropertyData). The data provided in this publication is of a general nature and should not be construed as specific advice or relied upon in lieu of appropriate professional advice.

PropertyData relies upon data supplied by third parties and while the data is checked and reviewed, PropertyData does not warrant the accuracy or completeness of the information to the full extent permitted by the law and excludes all loss or damage howsoever arising (including through negligence) in connection with the data supplied by PropertyData. The State of Victoria owns the copyright in the Property Sales Data and reproduction of that data in any way without the consent of the State of Victoria will constitute a breach of the Copyright Act 1968 (cth). The State of Victoria does not warrant the accuracy or completeness of the Property Sales Data and any person using or relying upon such information does so on the basis that the State of Victoria accepts no responsibility or liability whatsoever for any errors, faults, defects or omissions in the information supplied.