

PASCOE VALE SOUTH

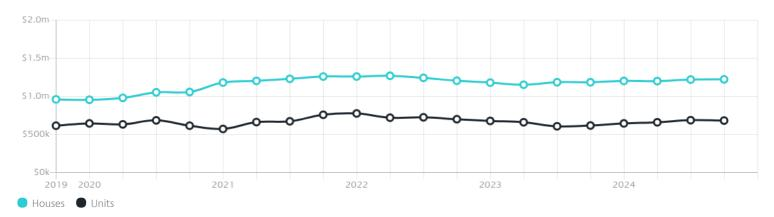
Suburb Report


Know your neighbourhood.

Property Prices

Median House Price		Median Unit Price	
Median	Quarterly Price Change	Median	Quarterly Price Change
\$1.22m	0.20%	\$682k	-0 . 72%↓

Quarterly Price Change^{*}





Surrounding Suburbs

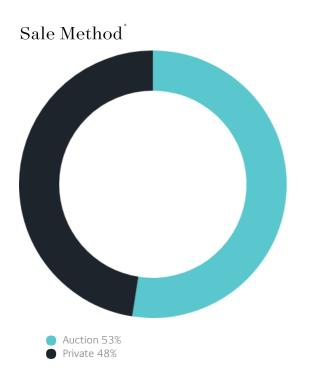
$Median \ House \ Sale \ Price^{^*}$

Strathmore \$1,730,000
Essendon North \$1,400,000
Brunswick \$1,300,000
Pascoe Vale South \$1,222,500
Coburg \$1,190,000
Oak Park \$1,160,000
Coburg North \$1,075,000
Pascoe Vale \$1,050,000
Strathmore Heights \$972,500
Glenroy \$827,250

${\rm Median}\ {\rm Unit}\ {\rm Sale}\ {\rm Price}^{^*}$

Strathmore \$737,500
Coburg North \$692,000
Pascoe Vale South \$682,250
Oak Park \$665,000
Pascoe Vale \$646,250
Glenroy \$609,000
Coburg \$604,000
Brunswick \$600,000
Essendon North \$387,500

Sales Snapshot



Auction Clearance Rate * 95.24%

Median Days on Market[^]

30 days

Average Hold Period^{*}

6.1 years

Insights

Dwelling Type [^] Houses 81% Units 19%	Ownership [^] Owned Outright 39% Mortgaged 40% Rented 21%				
Population	Median Asking Rent per week				
10,534	\$693				
Population Growth $$	Rental Yield [*]				
4.62%	2.95%				
Median Age [^]	Median Household Size				
39 years	2.7 people				

Sold Properties[~]

Discover a snapshot of the most recent results for this suburb, to view the full 12 months of sales history, please go to jelliscraig.com.au/suburbinsights

Address		Bedrooms	Туре	Price	Sold
	1/9 Sussex St Pascoe Vale South	2	Townhouse	\$805,000	03 Oct 2025
e de bri	16 Turner St Pascoe Vale South	3	House	\$1,250,000	23 Mar 2025
	59 Royal Pde Pascoe Vale South	3	House	\$1,320,000	22 Mar 2025
-	26 Reynolds Pde Pascoe Vale South	3	House	\$1,272,000	21 Mar 2025
	642 Bell St Pascoe Vale South	4	House	\$950,088	20 Mar 2025
	44 Grandview Av Pascoe Vale South	4	House	\$1,192,000	19 Mar 2025
	3/8 Westgate St Pascoe Vale South	2	Villa	\$700,000	17 Mar 2025
	3/448 Bell St Pascoe Vale South	2	Villa	\$495,000	15 Mar 2025
	1/68 Eastgate St PASCOE VALE SOUTH	3	House	\$960,000	14 Mar 2025
	81 Soudan St Pascoe Vale South	4	House	\$850,000	06 Mar 2025
	4/466 Bell St Pascoe Vale South	3	Townhouse	\$835,000	04 Mar 2025
	5/374 Ohea St Pascoe Vale South	3	Townhouse	\$766,000	01 Mar 2025

ш.

Sold Properties^{*}

Address		Bedrooms	Туре	Price	Sold
	272 Ohea St Pascoe Vale South	3	House	\$1,237,000	25 Feb 2025
	1/379 Reynard St Pascoe Vale South	2	House	\$735,000	24 Feb 2025
	582a Bell St Pascoe Vale South	3	House	\$730,000	22 Feb 2025
F	56 Waverley Pde Pascoe Vale South	3	House	\$1,205,000	22 Feb 2025
	577 Moreland Rd Pascoe Vale South	4	House	\$1,200,000	22 Feb 2025
	3/281 OHea St Pascoe Vale South	2	Townhouse	\$750,000	20 Feb 2025
	2 Parkside Blvd PASCOE VALE SOUTH	2	House	\$775,000	19 Feb 2025
	41 Prendergast St Pascoe Vale South	4	House	\$1,290,000	19 Feb 2025
	11 Turner St Pascoe Vale South	3	House	\$1,145,000	17 Feb 2025
	2/5 Langtree Av Pascoe Vale South	2	Unit	\$690,000	15 Feb 2025
	2 Cleve Rd PASCOE VALE SOUTH	4	House	\$1,161,000	14 Feb 2025
	569 Moreland Rd Pascoe Vale South	4	House	\$1,456,000	14 Feb 2025

Sold Properties^{*}

Address		Bedrooms	Туре	Price	Sold
	59 Parkstone Av Pascoe Vale South	5	House	\$1,800,000	13 Feb 2025
- varia	141 Melville Rd Pascoe Vale South	3	House	\$1,232,000	13 Feb 2025
	298 Ohea St Pascoe Vale South	3	House	\$1,200,000	08 Feb 2025
	9/1-5 Cumberland Rd Pascoe Vale South	2	Townhouse	\$430,000	06 Feb 2025
	2/385 Reynard St Pascoe Vale South	2	Townhouse	\$625,000	16 Jan 2025
	445 Moreland Rd Pascoe Vale South	4	House	\$1,800,000	15 Jan 2025
	59 Gallipoli Pde Pascoe Vale South	3	House	\$970,000	04 Jan 2025
TIP	15 Warren St Pascoe Vale South	4	House	\$1,150,000	17 Dec 2024
	3/651 Moreland Rd Pascoe Vale South	2	Unit	\$615,000	16 Dec 2024
	2/281 OHea St Pascoe Vale South	2	Townhouse	\$735,000	14 Dec 2024
	74 Eastgate St Pascoe Vale South	3	House	\$1,700,000	12 Dec 2024
	25 Greenbank Cr Pascoe Vale South	3	House	\$820,000	12 Dec 2024



Pascoe Vale Office 84 Cumberland Road, Pascoe Vale 03 9989 9575

jelliscraig.com.au

Data is current as of PDF generation date 01/04/2025

* Updated Quarterly for the past 12 months

^ Updated daily for the past quarter

~ Updated daily: 33 recent results.

This publication contains data, analytics, statistics and other information supplied by PROPERTYDATAONLINE PTY LTD (PropertyData). The data provided in this publication is of a general nature and should not be construed as specific advice or relied upon in lieu of appropriate professional advice.

PropertyData relies upon data supplied by third parties and while the data is checked and reviewed, PropertyData does not warrant the accuracy or completeness of the information to the full extent permitted by the law and excludes all loss or damage howsoever arising (including through negligence) in connection with the data supplied by PropertyData. The State of Victoria owns the copyright in the Property Sales Data and reproduction of that data in any way without the consent of the State of Victoria will constitute a breach of the Copyright Act 1968 (cth). The State of Victoria does not warrant the accuracy or completeness of the Property Sales Data and any person using or relying upon such information does so on the basis that the State of Victoria accepts no responsibility or liability whatsoever for any errors, faults, defects or omissions in the information supplied.