

PASCOE VALE SOUTH

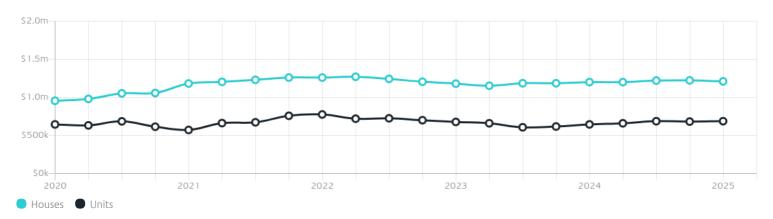
Suburb Report


Know your neighbourhood.

Property Prices

Median House Price [*]		Median Unit Price [*]			
Median	Quarterly Price Change	Median	Quarterly Price Change		
\$1.21m	-1.02%↓	687k	0.73% 1		

Quarterly Price Change^{*}





Surrounding Suburbs

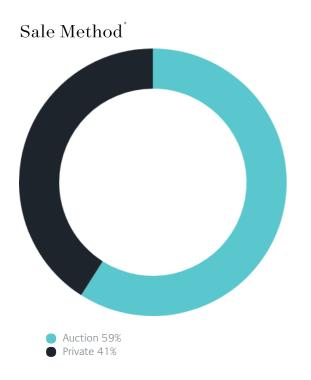
$Median \ House \ Sale \ Price^{^*}$

rathmore \$1,705,000	000
sendon North \$1,305,000	05,000
unswick \$1,300,000	
iscoe Vale South \$1,222,500	1,222,500
oburg \$1,200,000	
ak Park \$1,165,000	ρ
scoe Vale \$1,090,000	000
oburg North \$1,040,000	0,000
enroy \$835,000	

${\rm Median}\ {\rm Unit}\ {\rm Sale}\ {\rm Price}^{^*}$

Strathmore \$835,000
Coburg North \$706,000
Pascoe Vale South \$687,250
Oak Park \$665,000
Pascoe Vale \$645,000
Coburg \$625,000
Brunswick \$600,000
Glenroy \$598,000
Essendon North \$385,000

Sales Snapshot



Auction Clearance Rate^{*} 88.46%

Median Days on Market

 $30 \mathrm{~days}$

 $Average \ Hold \ Period^*$

6.1 years

Insights

Dwelling Type [^] Houses 81% Units 19%	Ownership Owned Outright 39% Mortgaged 40% Rented 21%
Population	Median Asking Rent per week
10,534	\$693
$Population \ Growth^{}$	${\rm Rental} \; {\rm Yield}^{*}$
4.62%	2.95%
Median Age [^]	Median Household Size
39 years	2.7 people

Sold Properties[~]

Discover a snapshot of the most recent results for this suburb, to view the full 12 months of sales history, please go to jelliscraig.com.au/suburbinsights

Address		Bedrooms	Туре	Price	Sold
	1/9 Sussex St Pascoe Vale South	2	Townhouse	\$805,000	03 Oct 2025
	21 Henley St Pascoe Vale South	4	House	\$1,610,000	31 May 2025
	68 Gallipoli Pde Pascoe Vale South	2	House	\$1,416,000	31 May 2025
	18 Ward Gr Pascoe Vale South	3	House	\$1,100,000	24 May 2025
	129 Melville Rd Pascoe Vale South	2	House	\$947,000	22 May 2025
	39 Reynolds Pde Pascoe Vale South	3	House	\$840,000	17 May 2025
	26 Waverley Pde Pascoe Vale South	3	House	\$1,690,000	17 May 2025
	366 Reynard St Pascoe Vale South	3	House	\$1,045,000	14 May 2025
	5 Greenwood St Pascoe Vale South	3	House	\$1,200,000	05 May 2025
	322 Reynard St Pascoe Vale South	2	House	\$1,360,000	03 May 2025
	557 Moreland Rd Pascoe Vale South	4	House	\$1,300,000	03 May 2025
	209A/23 Cumberland Rd Pascoe Vale South	1	Apartment	\$380,000	02 May 2025

Sold Properties[~]

Address		Bedrooms	Туре	Price	Sold
	98 Balmoral Av Pascoe Vale South	3	House	\$985,000	02 May 2025
Sold	9 Westgate St Pascoe Vale South	3	House	\$1,520,000	23 Apr 2025
	13 Balmoral Av Pascoe Vale South	3	House	\$1,255,000	17 Apr 2025
	3/2 Winona Gr Pascoe Vale South	2	Townhouse	\$705,000	15 Apr 2025
	1/578 Bell St Pascoe Vale South	3	Unit	\$690,000	07 Apr 2025
	6/374 Ohea St Pascoe Vale South	3	Villa	\$881,000	05 Apr 2025
	8 Lansdowne St Pascoe Vale South	2	House	\$1,320,000	05 Apr 2025
	3/2 Turner St Pascoe Vale South	3	Flat/Unit/Apartment	\$695,000	04 Apr 2025
	16 Turner St Pascoe Vale South	3	House	\$1,250,000	23 Mar 2025
	59 Royal Pde Pascoe Vale South	3	House	\$1,320,000	22 Mar 2025
	26 Reynolds Pde Pascoe Vale South	3	House	\$1,272,000	21 Mar 2025
	642 Bell St Pascoe Vale South	4	House	\$950,088	20 Mar 2025

Sold Properties^{*}

Address		Bedrooms	Туре	Price	Sold
	44 Grandview Av Pascoe Vale South	4	House	\$1,192,000	19 Mar 2025
	3/66 Westgate St Pascoe Vale South	2	Villa	\$725,000	18 Mar 2025
	3/8 Westgate St Pascoe Vale South	2	Villa	\$700,000	17 Mar 2025
	2a Henley St Pascoe Vale South	3	Townhouse	\$1,122,000	15 Mar 2025
	3/448 Bell St Pascoe Vale South	2	Villa	\$495,000	15 Mar 2025
	1/68 Eastgate St PASCOE VALE SOUTH	3	House	\$960,000	14 Mar 2025
	81 Soudan St Pascoe Vale South	4	House	\$850,000	06 Mar 2025
	3/66 Springhall Pde Pascoe Vale South	2	Unit	\$710,000	04 Mar 2025
	4/466 Bell St Pascoe Vale South	3	Townhouse	\$835,000	04 Mar 2025
	5/374 Ohea St Pascoe Vale South	3	Townhouse	\$766,000	01 Mar 2025
	183 Melville Rd Pascoe Vale South	3	House	\$1,222,500	28 Feb 2025
	272 Ohea St Pascoe Vale South	3	House	\$1,237,000	25 Feb 2025



Pascoe Vale Office 84 Cumberland Road, Pascoe Vale 03 9989 9575

jelliscraig.com.au

Data is current as of PDF generation date 01/06/2025

* Updated Quarterly for the past 12 months

^ Updated daily for the past quarter

~ Updated daily: 33 recent results.

This publication contains data, analytics, statistics and other information supplied by PROPERTYDATAONLINE PTY LTD (PropertyData). The data provided in this publication is of a general nature and should not be construed as specific advice or relied upon in lieu of appropriate professional advice.

PropertyData relies upon data supplied by third parties and while the data is checked and reviewed, PropertyData does not warrant the accuracy or completeness of the information to the full extent permitted by the law and excludes all loss or damage howsoever arising (including through negligence) in connection with the data supplied by PropertyData. The State of Victoria owns the copyright in the Property Sales Data and reproduction of that data in any way without the consent of the State of Victoria will constitute a breach of the Copyright Act 1968 (cth). The State of Victoria does not warrant the accuracy or completeness of the Property Sales Data and any person using or relying upon such information does so on the basis that the State of Victoria accepts no responsibility or liability whatsoever for any errors, faults, defects or omissions in the information supplied.