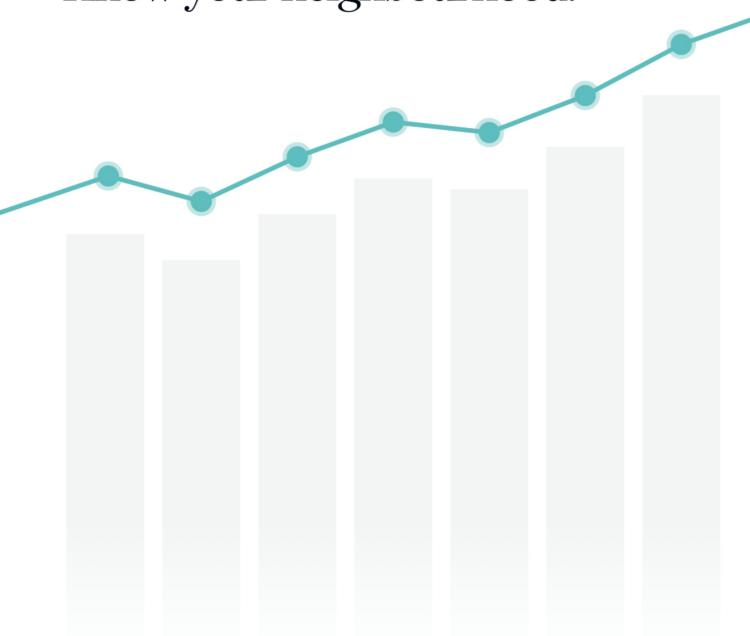


PASCOE VALE SOUTH

Suburb Report

Know your neighbourhood.



Property Prices

Median House Price

Median Unit Price

Median

Quarterly Price Change

Median

Quarterly Price Change

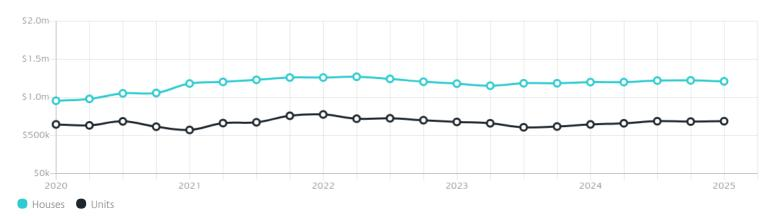
\$1.21m


-1.02% \

\$687k

0.73% ↑

Quarterly Price Change





1

Surrounding Suburbs

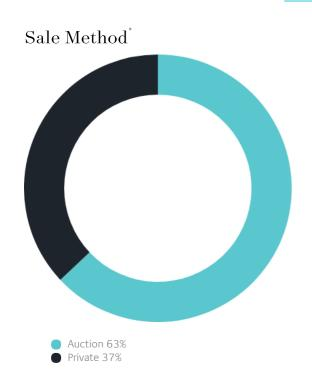
Median House Sale Price

Strathmore \$1,705,000
Essendon North \$1,305,000
Brunswick \$1,300,000
Pascoe Vale South \$1,222,500
Coburg \$1,200,000
Oak Park \$1,165,000
Pascoe Vale \$1,090,000
Coburg North \$1,040,000
Glenroy \$835,000

Median Unit Sale Price

Strathmore \$835,000
Coburg North \$706,000
Pascoe Vale South \$687,250
Oak Park \$665,000
Pascoe Vale \$645,000
Coburg \$625,000
Brunswick \$600,000
Glenroy \$598,000
Essendon North \$385,000

Sales Snapshot



Auction Clearance Rate

86.21%

Median Days on Market

29 days

Average Hold Period*

6.1 years

Insights

Dwelling Type

Houses 81%
Units 19%

Ownership

Owned Outright 39% Mortgaged 40% Rented 21%

Population [^]

10,534

Median Asking Rent per week*

\$693

Population Growth

4.62%

Rental Yield*

2.95%

Median Age[^]

39 years

Median Household Size

2.7 people

Sold Properties

Discover a snapshot of the most recent results for this suburb, to view the full 12 months of sales history, please go to jelliscraig.com.au/suburbinsights

Address		Bedrooms	Туре	Price	Sold
	1/9 Sussex St Pascoe Vale South	2	Townhouse	\$805,000	03 Oct 2025
	13 Balmoral Av Pascoe Vale South	3	House	\$1,255,000	17 Apr 2025
	3/2 Winona Gr Pascoe Vale South	2	Townhouse	\$705,000	15 Apr 2025
	6/374 Ohea St Pascoe Vale South	3	Villa	\$881,000	05 Apr 2025
	8 Lansdowne St Pascoe Vale South	2	House	\$1,320,000	05 Apr 2025
	16 Turner St Pascoe Vale South	3	House	\$1,250,000	23 Mar 2025
	59 Royal Pde Pascoe Vale South	3	House	\$1,320,000	22 Mar 2025
	26 Reynolds Pde Pascoe Vale South	3	House	\$1,272,000	21 Mar 2025
- To	642 Bell St Pascoe Vale South	4	House	\$950,088	20 Mar 2025
	44 Grandview Av Pascoe Vale South	4	House	\$1,192,000	19 Mar 2025
	3/8 Westgate St Pascoe Vale South	2	Villa	\$700,000	17 Mar 2025
	3/448 Bell St Pascoe Vale South	2	Villa	\$495,000	15 Mar 2025

Sold Properties^a

Address		Bedrooms	Туре	Price	Sold
	1/68 Eastgate St PASCOE VALE SOUTH	3	House	\$960,000	14 Mar 2025
	81 Soudan St Pascoe Vale South	4	House	\$850,000	06 Mar 2025
	3/66 Springhall Pde Pascoe Vale South	2	Unit	\$710,000	04 Mar 2025
THE PARTY OF THE P	4/466 Bell St Pascoe Vale South	3	Townhouse	\$835,000	04 Mar 2025
	5/374 Ohea St Pascoe Vale South	3	Townhouse	\$766,000	01 Mar 2025
	183 Melville Rd Pascoe Vale South	3	House	\$1,222,500	28 Feb 2025
	272 Ohea St Pascoe Vale South	3	House	\$1,237,000	25 Feb 2025
	1/379 Reynard St Pascoe Vale South	2	House	\$735,000	24 Feb 2025
	56 Waverley Pde Pascoe Vale South	3	House	\$1,205,000	22 Feb 2025
	577 Moreland Rd Pascoe Vale South	4	House	\$1,200,000	22 Feb 2025
	582a Bell St Pascoe Vale South	3	House	\$730,000	22 Feb 2025
	15 Henley St PASCOE VALE SOUTH	3	House	\$1,200,000	21 Feb 2025

Sold Properties

Address		Bedrooms	Туре	Price	Sold
	3/281 OHea St Pascoe Vale South	2	Townhouse	\$750,000	20 Feb 2025
	2 Parkside BIvd PASCOE VALE SOUTH	2	House	\$775,000	19 Feb 2025
	41 Prendergast St Pascoe Vale South	4	House	\$1,290,000	19 Feb 2025
	11 Turner St Pascoe Vale South	3	House	\$1,145,000	17 Feb 2025
	2/5 Langtree Av Pascoe Vale South	2	Unit	\$690,000	15 Feb 2025
10000 100	569 Moreland Rd Pascoe Vale South	4	House	\$1,456,000	14 Feb 2025
	2 Cleve Rd PASCOE VALE SOUTH	4	House	\$1,161,000	14 Feb 2025
	59 Parkstone Av Pascoe Vale South	5	House	\$1,800,000	13 Feb 2025
	141 Melville Rd Pascoe Vale South	3	House	\$1,232,000	13 Feb 2025
	19 Gallipoli Pde Pascoe Vale South	3	House	\$1,070,000	08 Feb 2025
	49a Parkstone Av Pascoe Vale South	4	House	\$1,575,000	08 Feb 2025
	298 Ohea St Pascoe Vale South	3	House	\$1,200,000	08 Feb 2025



Pascoe Vale Office 84 Cumberland Road, Pascoe Vale 03 9989 9575

jelliscraig.com.au

Data is current as of PDF generation date 01/05/2025

- * Updated Quarterly for the past 12 months
- ^ Updated daily for the past quarter
- ~ Updated daily: 33 recent results.

This publication contains data, analytics, statistics and other information supplied by PROPERTYDATAONLINE PTY LTD (PropertyData). The data provided in this publication is of a general nature and should not be construed as specific advice or relied upon in lieu of appropriate professional advice.

PropertyData relies upon data supplied by third parties and while the data is checked and reviewed, PropertyData does not warrant the accuracy or completeness of the information to the full extent permitted by the law and excludes all loss or damage howsoever arising (including through negligence) in connection with the data supplied by PropertyData. The State of Victoria owns the copyright in the Property Sales Data and reproduction of that data in any way without the consent of the State of Victoria will constitute a breach of the Copyright Act 1968 (cth). The State of Victoria does not warrant the accuracy or completeness of the Property Sales Data and any person using or relying upon such information does so on the basis that the State of Victoria accepts no responsibility or liability whatsoever for any errors, faults, defects or omissions in the information supplied.