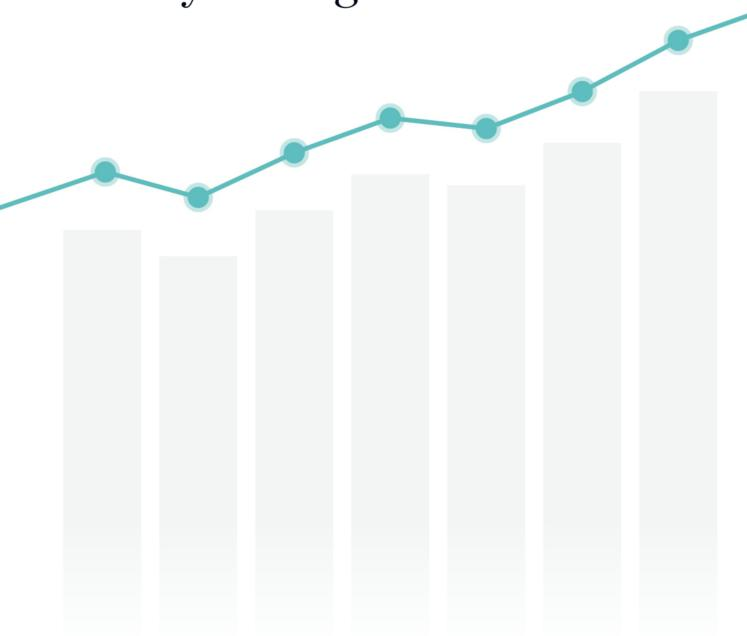


PORT MELBOURNE

Suburb Report

Know your neighbourhood.



Property Prices

Median House Price

Median Unit Price

Median

Quarterly Price Change

Median

Quarterly Price Change

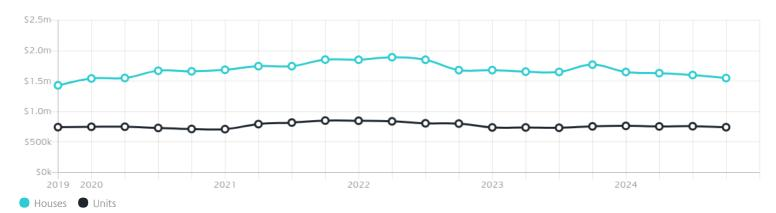
\$1.55m

-3.12% \downarrow

\$744k

*-*2.13% ↓

Quarterly Price Change





Surrounding Suburbs

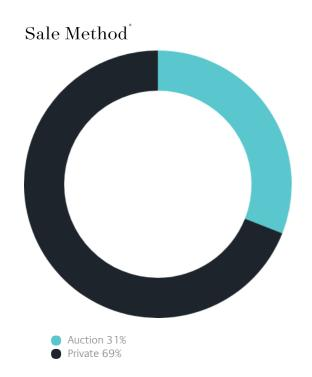
Median House Sale Price

Williamstown \$1,611,500
Port Melbourne \$1,550,000
Williamstown North \$1,300,000
Yarraville \$1,170,000
Newport \$1,170,000
Spotswood \$1,125,000
South Kingsville \$1,050,000
Altona North \$950,000

Median Unit Sale Price



Sales Snapshot



Auction Clearance Rate

79.41%

Median Days on Market

31 days

Average Hold Period*

7.5 years

Insights

Dwelling Type

● Houses 6% ● Units 94%

Ownership[']

Owned Outright 28% Mortgaged 31% Rented 41%

Population [^]

17,633

Median Asking Rent per week^{*}

\$825

Population Growth

9.01%

Rental Yield*

2.77%

Median Age[^]

42 years

Median Household Size

2.1 people

Sold Properties^a

Discover a snapshot of the most recent results for this suburb, to view the full 12 months of sales history, please go to jelliscraig.com.au/suburbinsights

Address		Bedrooms	Туре	Price	Sold
	114 Graham St Port Melbourne	3	House	\$1,925,000	29 Mar 2025
CAZER	186 Albert St Port Melbourne	2	House	\$990,000	29 Mar 2025
	2/33 Princes St Port Melbourne	2	Apartment	\$860,000	28 Mar 2025
	13/103a Stokes St Port Melbourne	3	House	\$1,600,000	21 Mar 2025
	99/1 Graham St Port Melbourne	1	Apartment	\$650,000	19 Mar 2025
	703/320 Plummer St Port Melbourne	3	Apartment	\$710,000	19 Mar 2025
THE PARTY NAMED IN COLUMN TO SERVICE AND ADDRESS OF THE PARTY NAMED IN	103/19 Pickles St Port Melbourne	2	Apartment	\$520,000	12 Mar 2025
	608/57 Bay St PORT MELBOURNE	2	Apartment	\$565,000	12 Mar 2025
	107/38 Nott St PORT MELBOURNE	1	Apartment	\$435,000	06 Mar 2025
	206/111 Nott St Port Melbourne	2	Apartment	\$787,000	04 Mar 2025
	605/54 Nott St Port Melbourne	2	Apartment	\$588,000	03 Mar 2025
	24 Page Av Port Melbourne	4	House	\$2,100,000	03 Mar 2025

Sold Properties^a

Address		Bedrooms	Туре	Price	Sold
	6 Southward Av Port Melbourne	0	House	\$1,700,000	01 Mar 2025
	123 Station St Port Melbourne	3	House	\$1,120,000	01 Mar 2025
	302/25 Pickles St Port Melbourne	2	Apartment	\$631,000	01 Mar 2025
	613/54 Nott St Port Melbourne	2	Apartment	\$585,000	28 Feb 2025
	10 Park Sq Port Melbourne	3	House	\$2,750,000	27 Feb 2025
	413/57 Bay St Port Melbourne	2	Apartment	\$695,000	26 Feb 2025
EF	29 Stokes St Port Melbourne	2	Townhouse	\$1,745,000	24 Feb 2025
	515/54 Nott St Port Melbourne	1	Subdivided Flat - Single OYO Flat	\$465,000	24 Feb 2025
	43 Evans St Port Melbourne	3	House	\$1,836,000	22 Feb 2025
	601/65 Beach St Port Melbourne	2	Apartment	\$1,350,000	22 Feb 2025
	53/1 Graham St Port Melbourne	2	Unit	\$920,000	22 Feb 2025
	21/85 Rouse St Port Melbourne	2	Apartment	\$1,151,000	22 Feb 2025

Sold Properties

Address		Bedrooms	Туре	Price	Sold
	49 Garton St Port Melbourne	3	House	\$1,833,000	22 Feb 2025
	502/77 Nott St Port Melbourne	2	Apartment	\$910,500	20 Feb 2025
	109/91 Dow St Port Melbourne	1	Apartment	\$412,500	19 Feb 2025
	107/101 Bay St Port Melbourne	2	Subdivided Flat - Single OYO Flat	\$740,000	17 Feb 2025
	419 Nott St Port Melbourne	3	House	\$1,552,000	15 Feb 2025
	1 Barring Mews Port Melbourne	2	House	\$1,352,000	14 Feb 2025
	107/52 Dow St Port Melbourne	1	Subdivided Flat - Single OYO Flat	\$410,000	14 Feb 2025
	66/85 Rouse St Port Melbourne	2	Apartment	\$1,430,000	13 Feb 2025
	304/77 Nott St Port Melbourne	2	Apartment	\$545,000	13 Feb 2025
	10 Drysdale St Port Melbourne	2	House	\$1,312,000	13 Feb 2025
	9 Narooma Pl Port Melbourne	4	House	\$2,490,000	13 Feb 2025
	23/3 Seisman Pl Port Melbourne	2	Apartment	\$1,150,500	12 Feb 2025



Port Phillip Office 332 Montague Street, Albert Park 03 8644 5500

jelliscraig.com.au

Data is current as of PDF generation date 01/04/2025

- * Updated Quarterly for the past 12 months
- ^ Updated daily for the past quarter
- ~ Updated daily: 33 recent results.

This publication contains data, analytics, statistics and other information supplied by PROPERTYDATAONLINE PTY LTD (PropertyData). The data provided in this publication is of a general nature and should not be construed as specific advice or relied upon in lieu of appropriate professional advice.

PropertyData relies upon data supplied by third parties and while the data is checked and reviewed, PropertyData does not warrant the accuracy or completeness of the information to the full extent permitted by the law and excludes all loss or damage howsoever arising (including through negligence) in connection with the data supplied by PropertyData. The State of Victoria owns the copyright in the Property Sales Data and reproduction of that data in any way without the consent of the State of Victoria will constitute a breach of the Copyright Act 1968 (cth). The State of Victoria does not warrant the accuracy or completeness of the Property Sales Data and any person using or relying upon such information does so on the basis that the State of Victoria accepts no responsibility or liability whatsoever for any errors, faults, defects or omissions in the information supplied.