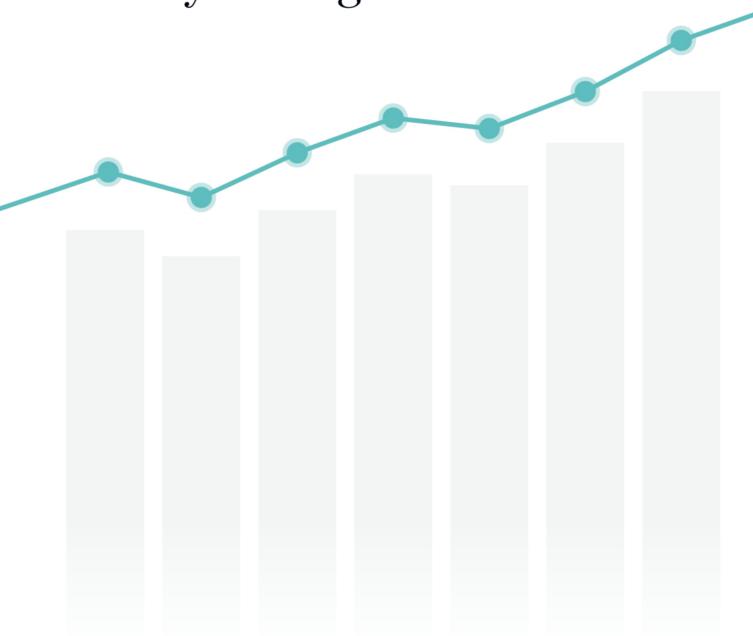


PORTARLINGTON

Suburb Report

Know your neighbourhood.



Property Prices

Median House Price

Median Unit Price

Median

Quarterly Price Change

Median

Quarterly Price Change

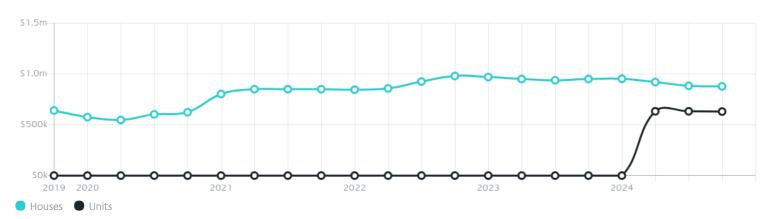
\$878k

-0.62% \

\$630k

-0.39% \

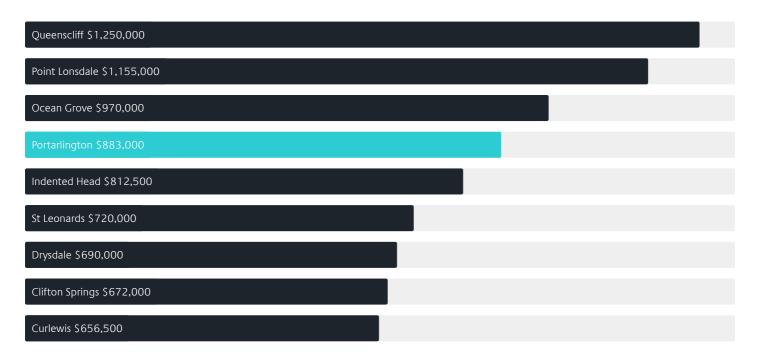
Quarterly Price Change





Surrounding Suburbs

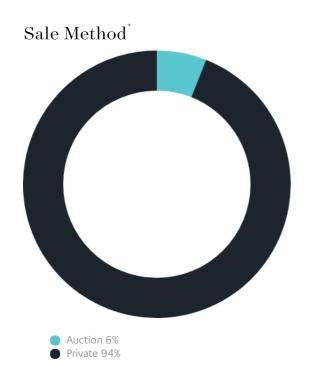
Median House Sale Price



Median Unit Sale Price



Sales Snapshot



Auction Clearance Rate

100%

Median Days on Market

91 days

Average Hold Period^{*}

4.7 years

Insights



● Houses 91% ● Units 9%

Population [^]

4,436

Median Age[^]

62 years

Ownership



Owned Outright 61% Mortgaged 22% Rented 17%

Median Asking Rent per week*

\$480

Rental Yield*

2.81%

Median Household Size

2 people

Sold Properties

Discover a snapshot of the most recent results for this suburb, to view the full 12 months of sales history, please go to jelliscraig.com.au/suburbinsights

Address		Bedrooms	Туре	Price	Sold
I MIP	80 Payne St Portarlington	4	House	\$895,000	10 Jan 2025
	3/58 Willis St Portarlington	2	Unit	\$630,000	13 Dec 2024
	1/140 Newcombe St Portarlington	3	House	\$765,000	10 Dec 2024
	13 Hayman St Portarlington	3	House	\$730,000	03 Dec 2024
	16 Newcombe St Portarlington	3	House	\$1,911,000	29 Nov 2024
	2/14-16 Park St Portarlington	2	Unit	\$520,000	22 Nov 2024
	2/14 Park St Portarlington	2	Flat/Unit/Apartment	\$520,000	22 Nov 2024
Service III	28 Valerie Av Portarlington	3	House	\$164,475	20 Nov 2024
	8 The Panorama Portarlington	4	House	\$690,000	14 Nov 2024
	1/97 Fenwick St Portarlington	2	Unit	\$480,000	14 Nov 2024
	4 Pieris Ct Portarlington	5	House	\$1,350,000	13 Nov 2024
	67 Stevens St PORTARLINGTON	4	House	\$1,200,000	02 Nov 2024

Sold Properties^a

Address		Bedrooms	Туре	Price	Sold
	1/168 Willis St Portarlington	3	House	\$490,000	31 Oct 2024
	64 Hereford St Portarlington	3	House	\$800,000	31 Oct 2024
	168a Willis St Portarlington	3	House	\$490,000	16 Oct 2024
	40 Arlington St Portarlington	3	House	\$750,000	12 Oct 2024
	1 Holly Ct Portarlington	3	House	\$670,000	26 Sep 2024
7.	1/110 Ramblers Rd Portarlington	4	House	\$1,300,000	26 Sep 2024
	7 Drysdale St Portarlington	3	House	\$1,525,000	24 Sep 2024
	49 The Rise Portarlington	4	House	\$852,500	17 Sep 2024
	50 Ramblers Rd Portarlington	4	House	\$2,450,000	12 Sep 2024
	12 The Esplanade Portarlington	3	House	\$2,000,000	07 Sep 2024
	8 Spencer Av Portarlington	3	House	\$765,000	04 Sep 2024
	23 Darryl St Portarlington	3	House	\$834,000	27 Aug 2024

Sold Properties^a

Address		Bedrooms	Туре	Price	Sold
	7 Skipper Way Portarlington	3	House	\$749,000	12 Aug 2024
	2/66 Fenwick St Portarlington	4	House	\$1,050,000	08 Aug 2024
	3/18 Reaby St Portarlington	3	House	\$1,175,000	02 Aug 2024
	2/143 Fenwick St Portarlington	2	Townhouse	\$705,000	01 Aug 2024
	110 Willis St Portarlington	3	House	\$614,000	01 Aug 2024
	44 Flagstaff Dr Portarlington	3	House	\$875,000	29 Jul 2024
	5 Alison St Portarlington	4	House	\$900,000	23 Jul 2024
	23 Hereford St Portarlington	2	House	\$640,000	18 Jul 2024
	19 Gellibrand St Portarlington	4	House	\$1,425,000	18 Jul 2024
	3/72 Newcombe St Portarlington	2	Strata Unit/Flat	\$750,000	27 Jun 2024
	1/43 Stevens St Portarlington	2	House	\$640,000	22 Jun 2024
	18 Batman St Portarlington	2	House	\$715,000	21 Jun 2024



jelliscraig.com.au

Data is current as of PDF generation date 20/01/2025

- * Updated Quarterly for the past 12 months
- ^ Updated daily for the past quarter
- ~ Updated daily: 33 recent results.

This publication contains data, analytics, statistics and other information supplied by PROPERTYDATAONLINE PTY LTD (PropertyData). The data provided in this publication is of a general nature and should not be construed as specific advice or relied upon in lieu of appropriate professional advice.

PropertyData relies upon data supplied by third parties and while the data is checked and reviewed, PropertyData does not warrant the accuracy or completeness of the information to the full extent permitted by the law and excludes all loss or damage howsoever arising (including through negligence) in connection with the data supplied by PropertyData. The State of Victoria owns the copyright in the Property Sales Data and reproduction of that data in any way without the consent of the State of Victoria will constitute a breach of the Copyright Act 1968 (cth). The State of Victoria does not warrant the accuracy or completeness of the Property Sales Data and any person using or relying upon such information does so on the basis that the State of Victoria accepts no responsibility or liability whatsoever for any errors, faults, defects or omissions in the information supplied.