

RINGWOOD NORTH

Suburb Report

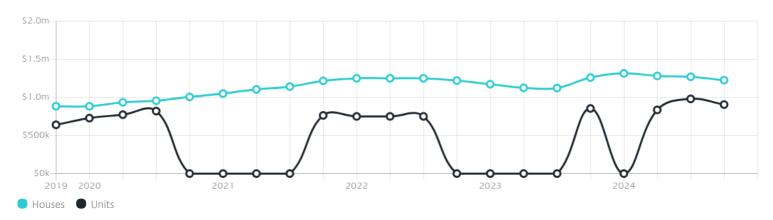
Know your neighbourhood.


RINGWOOD NORTH SUBURB REPORT

Property Prices

Median House Price		Median Unit Price [*]	Median Unit Price [*]			
Median	Quarterly Price Change	Median	Quarterly Price Change			
\$1.23m	-3.54%	\$905k	-7.65%			

Quarterly Price Change^{*}





RINGWOOD NORTH SUBURB REPORT

Surrounding Suburbs

 ${\rm Median\ House\ Sale\ Price}^{^{*}}$

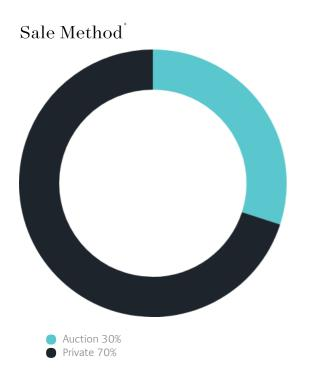
Park Orchards \$2,202,500	
Doncaster East \$1,600,000	
Warranwood \$1,350,000	
Ringwood North \$1,225,000	
Croydon Hills \$1,190,000	
Mitcham \$1,181,500	
Heathmont \$1,030,000	
Ringwood \$1,020,000	
Ringwood East \$1,015,000	

Median Unit Sale $\operatorname{Price}^{^*}$

Warranwood \$1,195,000
Ringwood North \$980,000
Doncaster East \$962,500
Mitcham \$830,000
Ringwood East \$719,000
Heathmont \$681,500
Ringwood \$636,000

RINGWOOD NORTH SUBURB REPORT

Sales Snapshot



Auction Clearance Rate^{*} 84.62%

Median Days on Market[^] 29 days

Average Hold Period^{*} 7.6 years

Insights

Dwelling Type [^] Houses 98% Units 2%	Ownership [^] Owned Outright 45% • Mortgaged 45% • Rented 10%
Population [^] 9,964	Median Asking Rent per week $^{^{*}}$
Population Growth $\hat{1.34\%}$	Rental Yield * 2.55%
Median Age [^] 43 years	Median Household Size $$ 2.8 people

Sold Properties[~]

Discover a snapshot of the most recent results for this suburb, to view the full 12 months of sales history, please go to jelliscraig.com.au/suburbinsights

Address		Bedrooms	Туре	Price	Sold
	98 Loughnan Rd Ringwood North	0	House	\$967,000	29 Mar 2025
Date of the second seco	4 Stringybark Ct Ringwood North	4	House	\$1,273,000	22 Mar 2025
	14 Burlock Av Ringwood North	5	House	\$1,275,000	20 Mar 2025
	40 Heron Ct Ringwood North	4	House	\$1,425,000	19 Mar 2025
	18 Tamar St Ringwood North	3	House	\$730,000	15 Mar 2025
	11 Tamar St RINGWOOD NORTH	3	House	\$988,000	15 Mar 2025
Ause	73 Lockhart Rd Ringwood North	3	House	\$941,000	07 Mar 2025
	3 Cantala Cr Ringwood North	3	House	\$896,500	05 Mar 2025
A sales	227 Warrandyte Rd Ringwood North	4	House	\$2,268,000	05 Mar 2025
	28 Cormistom Rd Ringwood North	4	House	\$1,290,000	01 Mar 2025
	8 Park Rd Ringwood North	3	House	\$850,000	01 Mar 2025
	3/30 Unsworth Rd Ringwood North	2	Townhouse	\$699,000	28 Feb 2025

Sold Properties[~]

Address		Bedrooms	Туре	Price	Sold
	38 Cantala Cr Ringwood North	5	House	\$920,000	26 Feb 2025
	71 Felix Cr Ringwood North	3	House	\$891,200	25 Feb 2025
	2 Stringybark Ct Ringwood North	4	House	\$1,970,000	18 Feb 2025
	20 Panorama Av Ringwood North	5	House	\$1,302,000	13 Feb 2025
	9 Gillard Pl Ringwood North	4	House	\$1,265,000	13 Feb 2025
	8 Menzies Cr Ringwood North	4	House	\$1,300,000	07 Feb 2025
	20 Tortice Dr Ringwood North	4	House	\$1,060,000	05 Feb 2025
	102 Oban Rd Ringwood North	4	House	\$890,000	03 Feb 2025
	3 Bellavista Pl Ringwood North	4	House	\$1,304,200	01 Feb 2025
	18 Derwent St Ringwood North	3	House	\$1,011,000	30 Jan 2025
	70 Jull Pde Ringwood North	3	House	\$865,000	23 Jan 2025
Sec. 3	4 Linden Rd Ringwood North	3	House	\$1,255,000	22 Jan 2025

Sold Properties[~]

Address		Bedrooms	Туре	Price	Sold
att	1 Gabriella Ct Ringwood North	3	House	\$975,000	15 Jan 2025
	30 Cottinglea Ringwood North	4	House	\$1,115,000	05 Jan 2025
	8 Tortice Dr Ringwood North	4	House	\$1,090,000	24 Dec 2024
	9 Tamar St Ringwood North	3	House	\$785,000	21 Dec 2024
	14 Rosebank Av Ringwood North	3	House	\$921,000	19 Dec 2024
	3/165 Oban Rd Ringwood North	3	Townhouse	\$1,240,000	18 Dec 2024
	49 Summit Cr Ringwood North	4	House	\$946,000	14 Dec 2024
	166 Warrandyte Rd Ringwood North	5	House	\$1,750,000	07 Dec 2024
	30 Felix Cr Ringwood North	4	House	\$1,765,000	07 Dec 2024
	9 Terrigal Cl Ringwood North	4	House	\$950,000	06 Dec 2024
A Antendered	645 Ringwood Warrandyte Rd Ringwood North	5	House	\$1,590,000	05 Dec 2024
	3/171 Oban Rd Ringwood North	3	Townhouse	\$950,000	04 Dec 2024



Ringwood Office 90 Maroondah Hwy, Ringwood 03 9870 6211

jelliscraig.com.au

Data is current as of PDF generation date 01/04/2025

* Updated Quarterly for the past 12 months

^ Updated daily for the past quarter

~ Updated daily: 33 recent results.

This publication contains data, analytics, statistics and other information supplied by PROPERTYDATAONLINE PTY LTD (PropertyData). The data provided in this publication is of a general nature and should not be construed as specific advice or relied upon in lieu of appropriate professional advice.

PropertyData relies upon data supplied by third parties and while the data is checked and reviewed, PropertyData does not warrant the accuracy or completeness of the information to the full extent permitted by the law and excludes all loss or damage howsoever arising (including through negligence) in connection with the data supplied by PropertyData. The State of Victoria owns the copyright in the Property Sales Data and reproduction of that data in any way without the consent of the State of Victoria will constitute a breach of the Copyright Act 1968 (cth). The State of Victoria does not warrant the accuracy or completeness of the Property Sales Data and any person using or relying upon such information does so on the basis that the State of Victoria accepts no responsibility or liability whatsoever for any errors, faults, defects or omissions in the information supplied.