

ROSEBUD

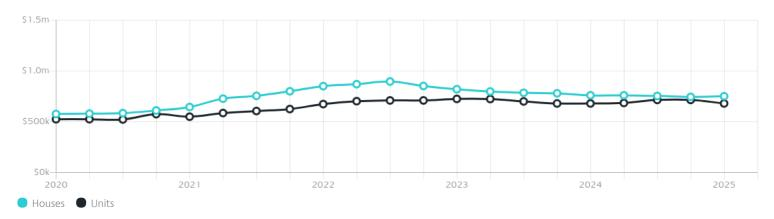
Suburb Report


Know your neighbourhood.

Property Prices

Median House Price		${\rm Median}\ {\rm Unit}\ {\rm Price}^{^*}$	
Median	Quarterly Price Change	Median	Quarterly Price Change
\$751k	0.83%↑	\$680k	-4.89%↓

Quarterly Price Change^{*}





Surrounding Suburbs

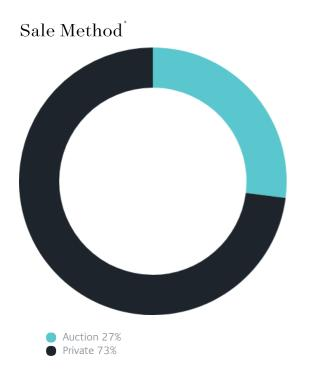
$Median \ House \ Sale \ Price^{^*}$

Red Hill \$2,100,000		
Blairgowrie \$1,290,000		
Safety Beach \$1,145,500		
Rye \$1,015,000		
Dromana \$991,250		
Tootgarook \$917,500		
Rosebud \$745,000		

Median Unit Sale Price^{*}

Safety Beach \$945,500	
Rosebud \$715,000	
Dromana \$662,500	

Sales Snapshot



Auction Clearance Rate * 70.37%

Median Days on Market[^] 36 days

 $Average \ Hold \ Period^*$

6.1 years

Insights

Dwelling Type [^] Houses 89% Units 11%	Ownership [^] Owned Outright 45% • Mortgaged 32% • Rented 23%
Population	Median Asking Rent per week
14,381	\$548
Population $\operatorname{Growth}^{}$	${\rm Rental}\ {\rm Yield}^{^*}$
0	3.53%
Median Age [^]	${\bf Median\ Household\ Size}^{}$
49 years	2.2 people

Sold Properties[~]

Discover a snapshot of the most recent results for this suburb, to view the full 12 months of sales history, please go to jelliscraig.com.au/suburbinsights

Address		Bedrooms	Туре	Price	Sold
	14 Devon St Rosebud	2	House	\$701,000	28 Jun 2025
	13 Seaview Cl Rosebud	4	House	\$980,000	27 Jun 2025
am Al III.	9/419 Waterfall Gully Rd Rosebud	2	Unit	\$610,000	27 Jun 2025
	15 Harridge St Rosebud	3	House	\$760,000	25 Jun 2025
	19a Lawson Cr Rosebud	3	House	\$721,000	25 Jun 2025
	51 Deighton Dr Rosebud	3	House	\$725,000	23 Jun 2025
	199 Seventh Av Rosebud	3	House	\$770,000	19 Jun 2025
	50 Goolgowie St Rosebud	4	House	\$950,000	16 Jun 2025
	4 Fowler Ct Rosebud	3	House	\$748,000	14 Jun 2025
	207 Ninth Av.S Rosebud	3	House	\$787,500	13 Jun 2025
	2/86 First Av Rosebud	3	House	\$625,000	12 Jun 2025
	63 Potton Av ROSEBUD	3	House	\$815,000	11 Jun 2025

Sold Properties^{*}

Address		Bedrooms	Туре	Price	Sold
	104 Spray St Rosebud	2	House	\$615,000	09 Jun 2025
	13 Banksia Pl Rosebud	3	House	\$701,000	07 Jun 2025
	156 Seventh Av Rosebud	3	House	\$735,000	07 Jun 2025
	29 Leon Av Rosebud	2	House	\$745,000	05 Jun 2025
	442 Waterfall Gully Rd ROSEBUD	3	House	\$835,000	05 Jun 2025
	30a Martin St Rosebud	3	Townhouse	\$815,000	05 Jun 2025
X	46 Sixth Av ROSEBUD	3	House	\$670,000	03 Jun 2025
	14a Hayes Av Rosebud	3	Townhouse	\$1,100,000	02 Jun 2025
	14 Graydon Ct Rosebud	3	House	\$706,000	31 May 2025
Unit	81 South Rd Rosebud	2	House	\$635,500	31 May 2025
	22/72 Jetty Rd Rosebud	2	Unit	\$515,000	29 May 2025
	1/35 Potton Av Rosebud	3	House	\$570,000	29 May 2025

Sold Properties^{*}

Address		Bedrooms	Туре	Price	Sold
ALCON.	47 Ocean St Rosebud	3	House	\$700,000	24 May 2025
	12 Hampton Ct Rosebud	3	House	\$692,000	22 May 2025
	2a Parattah Ct Rosebud	5	House	\$1,650,000	21 May 2025
	10/71 Hove Rd Rosebud	3	Unit	\$755,000	17 May 2025
	44 Avalon Dr ROSEBUD	2	House	\$752,687	14 May 2025
	39 Elwers Rd Rosebud	4	House	\$800,000	14 May 2025
	54 Peninsula Sands Blvd Rosebud	5	House	\$1,420,000	12 May 2025
	5 Wallaby Dr ROSEBUD	4	House	\$1,170,000	10 May 2025
	2 Pearson Ct Rosebud	3	House	\$685,000	10 May 2025
	12 Hayes Av Rosebud	3	House	\$814,500	09 May 2025
	9 Parkmore Rd Rosebud	4	House	\$1,175,000	08 May 2025
	40 Anne St Rosebud	2	House	\$652,000	06 May 2025



Rye Office 2273 Point Nepean Road, Rye 03 5984 0999

jelliscraig.com.au

Data is current as of PDF generation date 01/07/2025

* Updated Quarterly for the past 12 months

^ Updated daily for the past quarter

~ Updated daily: 33 recent results.

This publication contains data, analytics, statistics and other information supplied by PROPERTYDATAONLINE PTY LTD (PropertyData). The data provided in this publication is of a general nature and should not be construed as specific advice or relied upon in lieu of appropriate professional advice.

PropertyData relies upon data supplied by third parties and while the data is checked and reviewed, PropertyData does not warrant the accuracy or completeness of the information to the full extent permitted by the law and excludes all loss or damage howsoever arising (including through negligence) in connection with the data supplied by PropertyData. The State of Victoria owns the copyright in the Property Sales Data and reproduction of that data in any way without the consent of the State of Victoria will constitute a breach of the Copyright Act 1968 (cth). The State of Victoria does not warrant the accuracy or completeness of the Property Sales Data and any person using or relying upon such information does so on the basis that the State of Victoria accepts no responsibility or liability whatsoever for any errors, faults, defects or omissions in the information supplied.