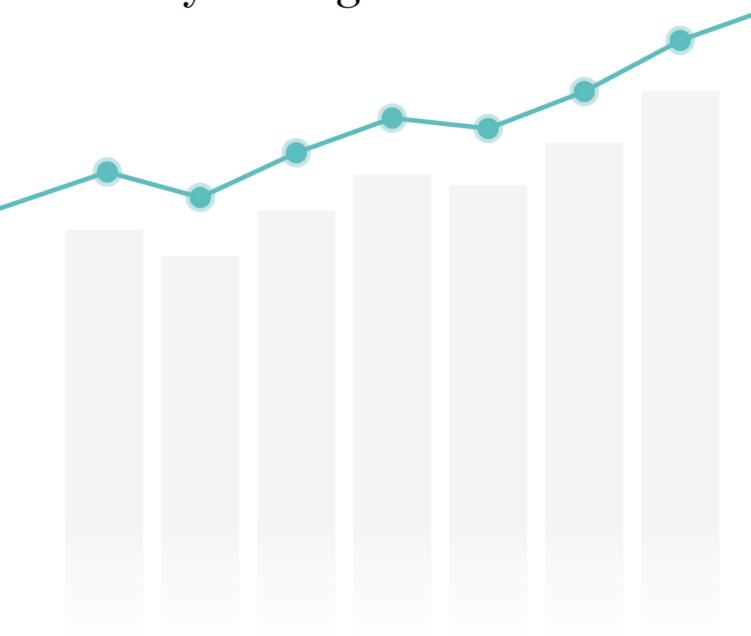


SANDRINGHAM

Suburb Report

Know your neighbourhood.



Property Prices

Median House Price

Median Unit Price

Median

Quarterly Price Change

Median

Quarterly Price Change

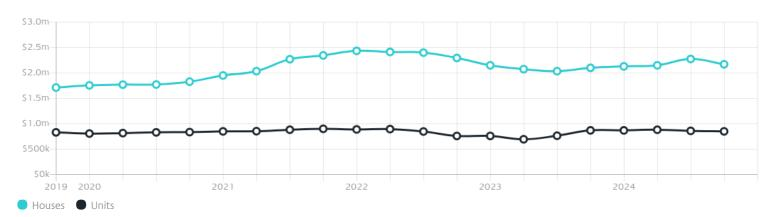
\$2.17m

-4.61% ↓

\$850k

-1.16% \checkmark

Quarterly Price Change





1

Surrounding Suburbs

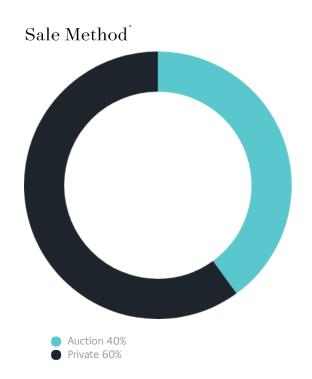
Median House Sale Price

Hampton \$2,495,000
Sandringham \$2,170,000
Mckinnon \$1,795,000
Ormond \$1,792,000
Bentleigh \$1,600,000
South Melbourne \$1,545,000
Highett \$1,420,500
Hampton East \$1,402,500
Cheltenham \$1,265,000
Moorabbin \$1,252,500

Median Unit Sale Price

Hampton East \$1,105,000
Hampton \$952,500
Bentleigh \$858,000
Sandringham \$850,000
Mckinnon \$810,000
Moorabbin \$808,500
Cheltenham \$773,000
Highett \$717,500
Ormond \$620,000
South Melbourne \$550,000

Sales Snapshot



Auction Clearance Rate

81.82%

Median Days on Market

34 days

Average Hold Period*

7.2 years

Insights

Dwelling Type

Houses 50%
Units 50%

Ownership

Owned Outright 43% Mortgaged 35% Rented 23%

Population [^]

10,926

Median Asking Rent per week*

\$1,123

Population Growth

6.69%

Rental Yield*

2.29%

Median Age[^]

47 years

Median Household Size

2.4 people

Sold Properties

Discover a snapshot of the most recent results for this suburb, to view the full 12 months of sales history, please go to jelliscraig.com.au/suburbinsights

Address		Bedrooms	Туре	Price	Sold
	406/220 Bay Rd Sandringham	2	Apartment	\$622,500	14 Jan 2025
	6/384-386 Bluff Rd Sandringham	3	Townhouse	\$1,100,000	07 Jan 2025
	306/216 Bay Rd Sandringham	3	Apartment	\$1,330,000	14 Dec 2024
	23 Codrington St Sandringham	2	House	\$1,410,000	12 Dec 2024
	113/222 Bay Rd Sandringham	2	Apartment	\$525,000	10 Dec 2024
	333/222 Bay Rd Sandringham	1	Apartment	\$417,500	07 Dec 2024
	128/18-34 Station St Sandringham	1	Apartment	\$347,000	27 Nov 2024
	314/216 Bay Rd Sandringham	2	Apartment	\$587,500	19 Nov 2024
	10 Station St Sandringham	4	House	\$2,150,000	16 Nov 2024
	70 Edward St Sandringham	5	House	\$3,260,000	16 Nov 2024
	218/218 Bay Rd Sandringham	1	Apartment	\$330,000	13 Nov 2024
is and the state of the state o	22 Grange Rd Sandringham	3	House	\$2,435,000	13 Nov 2024

Sold Properties^a

Address		Bedrooms	Туре	Price	Sold
	294 Bluff Rd Sandringham	3	House	\$1,540,000	09 Nov 2024
to analysis	10a Holzer St Sandringham	2	Townhouse	\$1,171,000	08 Nov 2024
	360/226 Bay Rd Sandringham	1	Apartment	\$400,000	06 Nov 2024
	301/214a Bay Rd Sandringham	2	Strata Unit/Flat	\$665,000	02 Nov 2024
EWA	39 Kenneth St Sandringham	2	House	\$1,720,000	01 Nov 2024
	36 Mclauchlin Av Sandringham	5	House	\$5,100,000	30 Oct 2024
	304/252 Bay Rd Sandringham	2	Subdivided Flat - Single OYO Flat	\$480,000	29 Oct 2024
100	314/218 Bay Rd Sandringham	2	Apartment	\$400,000	28 Oct 2024
	12 Royal Av Sandringham	3	House	\$1,830,000	26 Oct 2024
	29 Spring St Sandringham	5	House	\$2,706,000	26 Oct 2024
	2/70 Victoria St Sandringham	2	Unit	\$980,000	23 Oct 2024
	523/222 Bay Rd Sandringham	2	Subdivided Flat - Single OYO Flat	\$340,000	22 Oct 2024

Sold Properties^a

Address		Bedrooms	Туре	Price	Sold
A PLANT	1/8 Duff St Sandringham	2	Unit	\$1,181,000	19 Oct 2024
	8b Rose St Sandringham	3	Townhouse	\$2,650,000	18 Oct 2024
	16a Victory St Sandringham	4	Townhouse	\$1,720,000	12 Oct 2024
	81 Sandringham Rd Sandringham	4	House	\$2,650,000	12 Oct 2024
	115/218 Bay Rd Sandringham	1	Apartment	\$365,000	11 Oct 2024
	24 Norwood St Sandringham	3	House	\$1,820,000	11 Oct 2024
	4/243 Bluff Rd Sandringham	3	Townhouse	\$1,025,000	09 Oct 2024
	8/26 Fernhill Rd Sandringham	3	Townhouse	\$1,280,000	09 Oct 2024
HE R. H. F.	4 Le Fevre St Sandringham	2	Townhouse	\$1,375,000	05 Oct 2024
AL ALS	54 Vincent St Sandringham	4	House	\$1,955,000	04 Oct 2024
	130/218 Bay Rd Sandringham	1	Unit	\$335,000	04 Oct 2024
	709/222 Bay Rd Sandringham	3	Subdivided Flat - Single OYO Flat	\$1,260,000	03 Oct 2024



Bentleigh Office Level 1, 277 - 279 Centre Road, Bentleigh 03 9593 4500

jelliscraig.com.au

Data is current as of PDF generation date 20/01/2025

- * Updated Quarterly for the past 12 months
- ^ Updated daily for the past quarter
- ~ Updated daily: 33 recent results.

This publication contains data, analytics, statistics and other information supplied by PROPERTYDATAONLINE PTY LTD (PropertyData). The data provided in this publication is of a general nature and should not be construed as specific advice or relied upon in lieu of appropriate professional advice.

PropertyData relies upon data supplied by third parties and while the data is checked and reviewed, PropertyData does not warrant the accuracy or completeness of the information to the full extent permitted by the law and excludes all loss or damage howsoever arising (including through negligence) in connection with the data supplied by PropertyData. The State of Victoria owns the copyright in the Property Sales Data and reproduction of that data in any way without the consent of the State of Victoria will constitute a breach of the Copyright Act 1968 (cth). The State of Victoria does not warrant the accuracy or completeness of the Property Sales Data and any person using or relying upon such information does so on the basis that the State of Victoria accepts no responsibility or liability whatsoever for any errors, faults, defects or omissions in the information supplied.