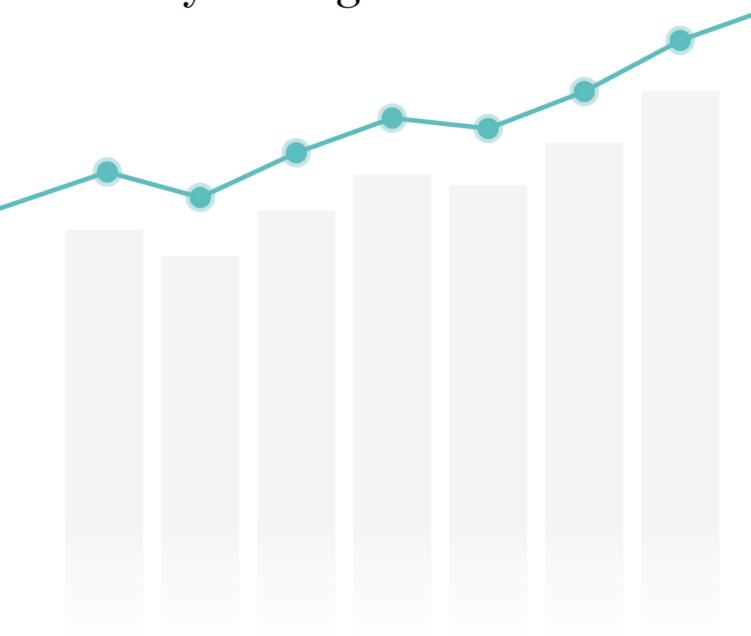


SANDRINGHAM

Suburb Report

Know your neighbourhood.



Property Prices

Median House Price

Median Unit Price

Median

Quarterly Price Change

Median

Quarterly Price Change

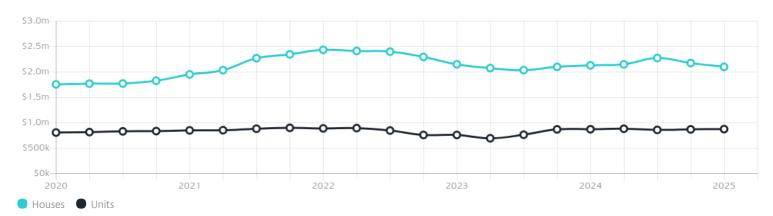
\$2.10m

-3.44% \

\$875k

0.57% ↑

Quarterly Price Change





1

Surrounding Suburbs

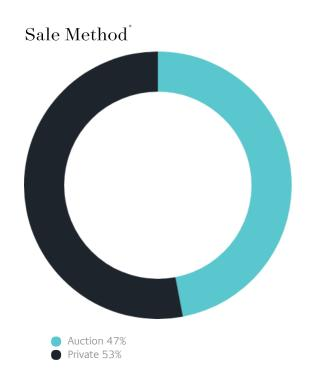
Median House Sale Price

Hampton \$2,475,000
Sandringham \$2,100,000
Ormond \$1,820,000
Mckinnon \$1,802,500
Bentleigh \$1,620,990
South Melbourne \$1,565,000
Highett \$1,435,000
Hampton East \$1,405,000
Moorabbin \$1,245,000
Cheltenham \$1,245,000

Median Unit Sale Price

lampton East \$1,151,000
lampton \$950,000
andringham \$875,000
entleigh \$854,000
Moorabbin \$819,250
Mckinnon \$800,000
Cheltenham \$774,500
lighett \$702,500
Ormond \$608,000
outh Melbourne \$545,000

Sales Snapshot



Auction Clearance Rate

38.1%

Median Days on Market

49 days

Average Hold Period*

7.2 years

Insights

Dwelling Type

Houses 50%
Units 50%

Ownership

Owned Outright 43% Mortgaged 35% Rented 23%

Population [^]

10,926

Median Asking Rent per week*

\$1,150

Population Growth

6.69%

Rental Yield*

2.29%

Median Age[^]

47 years

Median Household Size

2.4 people

Sold Properties

Discover a snapshot of the most recent results for this suburb, to view the full 12 months of sales history, please go to jelliscraig.com.au/suburbinsights

Address		Bedrooms	Туре	Price	Sold
	5 Rose St Sandringham	5	House	\$3,700,000	19 Jun 2025
	302/216 Bay Rd Sandringham	2	Apartment	\$725,000	18 Jun 2025
	24 Miller St Sandringham	4	House	\$2,065,000	18 Jun 2025
	1/14 Duff St Sandringham	4	Townhouse	\$2,175,000	13 Jun 2025
TA	29 George St Sandringham	4	House	\$1,875,000	06 Jun 2025
	2/18 Wentworth Av Sandringham	4	Townhouse	\$1,585,000	31 May 2025
	51 Grange Rd Sandringham	3	House	\$1,970,000	30 May 2025
	2 Campbell St Sandringham	3	House	\$1,700,000	28 May 2025
	402/226 Bay Rd Sandringham	3	Apartment	\$992,000	27 May 2025
	14 Neptune St Sandringham	5	House	\$2,308,000	24 May 2025
	513/220 Bay Rd Sandringham	3	Subdivided Flat - Single OYO Flat	\$530,000	24 May 2025
	2/12 Bamfield St Sandringham	3	Flat/Unit/Apartment	\$1,045,000	12 May 2025

Sold Properties

Address		Bedrooms	Туре	Price	Sold
	2/11 Waltham St Sandringham	2	Apartment	\$905,000	10 May 2025
10 10 10	9 Cooke St Sandringham	4	House	\$2,300,000	10 May 2025
T HE STATE OF THE	65 Grange Rd Sandringham	3	Townhouse	\$1,600,000	07 May 2025
	9 Le Fevre St Sandringham	5	House	\$3,452,000	05 May 2025
	508/222 Bay Rd Sandringham	2	Subdivided Flat - Single OYO Flat	\$600,000	05 May 2025
	2/16 Georgiana St Sandringham	2	Strata Unit/Flat	\$1,260,000	03 May 2025
	2/16-18 Georgiana St Sandringham	2	Villa	\$1,260,000	03 May 2025
	208/4 Fernhill Rd Sandringham	2	Apartment	\$684,500	30 Apr 2025
//	5/1 George St Sandringham	1	Apartment	\$395,000	23 Apr 2025
	50 Piper Pl Sandringham	1	House	\$1,175,000	22 Apr 2025
	618/222 Bay Rd Sandringham	2	Apartment	\$660,000	22 Apr 2025
	5b George St Sandringham	4	House	\$1,500,000	22 Apr 2025

Sold Properties^a

Address		Bedrooms	Туре	Price	Sold
and the second s	9/6 Fernhill Rd Sandringham	3	Apartment	\$1,080,000	16 Apr 2025
buton	3/1a Keats St Sandringham	2	Flat/Unit/Apartment	\$1,250,000	15 Apr 2025
	5/184 Beach Rd Sandringham	3	Unit	\$1,200,000	05 Apr 2025
	366/226 Bay Rd Sandringham	2	Apartment	\$645,000	02 Apr 2025
	212/222 Bay Rd Sandringham	2	Unit	\$580,000	01 Apr 2025
	12 Vincent St Sandringham	2	House	\$1,512,000	01 Apr 2025
	211/214b Bay Rd Sandringham	2	Strata Unit/Flat	\$720,000	27 Mar 2025
	265/226 Bay Rd Sandringham	1	Apartment	\$405,000	26 Mar 2025
	228/218 Bay Rd Sandringham	1	Apartment	\$360,000	26 Mar 2025
	9 Gladstone St Sandringham	3	House	\$2,100,000	26 Mar 2025
	76 Abbott St Sandringham	4	Townhouse	\$1,900,000	26 Mar 2025
	2/4 Dunsterville St Sandringham	3	Unit	\$1,362,000	22 Mar 2025



Bentleigh Office Level 1, 277 - 279 Centre Road, Bentleigh 03 9593 4500

jelliscraig.com.au

Data is current as of PDF generation date 01/07/2025

- * Updated Quarterly for the past 12 months
- ^ Updated daily for the past quarter
- ~ Updated daily: 33 recent results.

This publication contains data, analytics, statistics and other information supplied by PROPERTYDATAONLINE PTY LTD (PropertyData). The data provided in this publication is of a general nature and should not be construed as specific advice or relied upon in lieu of appropriate professional advice.

PropertyData relies upon data supplied by third parties and while the data is checked and reviewed, PropertyData does not warrant the accuracy or completeness of the information to the full extent permitted by the law and excludes all loss or damage howsoever arising (including through negligence) in connection with the data supplied by PropertyData. The State of Victoria owns the copyright in the Property Sales Data and reproduction of that data in any way without the consent of the State of Victoria will constitute a breach of the Copyright Act 1968 (cth). The State of Victoria does not warrant the accuracy or completeness of the Property Sales Data and any person using or relying upon such information does so on the basis that the State of Victoria accepts no responsibility or liability whatsoever for any errors, faults, defects or omissions in the information supplied.