

SOLDIERS HILL

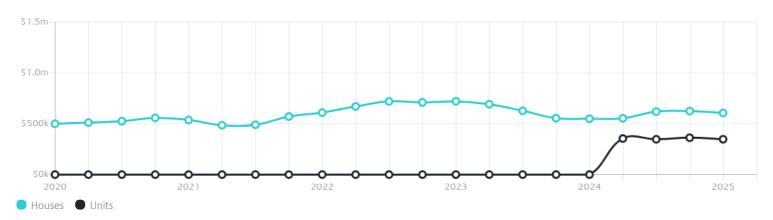
Suburb Report


# Know your neighbourhood.

## **Property Prices**

Median House Price <sup>*</sup>		Median Unit Price <sup>*</sup>	Median Unit Price <sup>*</sup>			
Median	Quarterly Price Change	Median	Quarterly Price Change			
\$606k	-3.00%↓	\$348k	-4.13% ↓			

Quarterly Price Change<sup>\*</sup>





# Surrounding Suburbs

#### ${\rm Median\ House\ Sale\ Price}^{^{*}}$

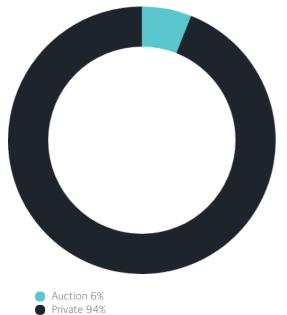
Lake Wendouree \$900,000
Nerrina \$733,000
Black Hill \$620,000
Brown Hill \$610,000
Alfredton \$607,000
Newington \$605,500
Invermay Park \$580,000
Mount Pleasant \$460,000
Ballarat East \$455,000
Redan \$445,000

#### Median Unit Sale $\operatorname{Price}^{^*}$

Lake Wendouree \$535,000	
Brown Hill \$405,000	
Ballarat East \$395,000	
Alfredton \$383,750	
Redan \$325,000	

### Sales Snapshot

 ${\bf Sale \ Method}^*$ 



 $\begin{array}{l} {\rm Median \ Days \ on \ Market}^{\hat{}} \\ {\rm 36 \ days} \end{array}$ 

 $Average \ Hold \ Period^*$ 

5.3 years

Insights

Dwelling Type <sup>^</sup> Houses 84% Units 16%	Ownership <sup>^</sup> Owned Outright 32% • Mortgaged 32% • Rented 36%
Population	Median Asking Rent per week
2,813	\$410
Population $\operatorname{Growth}^{}$	Rental Yield <sup>*</sup>
0.36%	3.32%
Median Age <sup>^</sup>	${\bf Median\ Household\ Size}^{}$
40 years	2.2 people

### Sold Properties<sup>~</sup>

#### Discover a snapshot of the most recent results for this suburb, to view the full 12 months of sales history, please go to jelliscraig.com.au/suburbinsights

Address		Bedrooms	Туре	Price	Sold
	432 Neill St Soldiers Hill	2	Townhouse	\$495,000	24 Jun 2025
	3/619 Neill St Soldiers Hill	1	Unit	\$279,990	23 Jun 2025
	612 Lydiard St.N Soldiers Hill	3	House	\$700,000	16 Jun 2025
8	217 Lydiard St.N SOLDIERS HILL	4	House	\$1,425,000	13 Jun 2025
	205 Gregory St SOLDIERS HILL	4	House	\$1,560,000	28 May 2025
	5/10 Wood St Soldiers Hill	3	Unit	\$470,000	23 May 2025
	20 Seymour Cr Soldiers Hill	4	House	\$630,000	22 May 2025
	208 Howard St Soldiers Hill	2	House	\$600,000	20 May 2025
	619 Doveton St Soldiers Hill	3	House	\$360,000	17 May 2025
	615b Havelock St Soldiers Hill	3	House	\$670,000	12 May 2025
	12 Comb St Soldiers Hill	2	House	\$425,000	16 Apr 2025
	801 Havelock St Soldiers Hill	4	House	\$850,000	14 Apr 2025

## Sold Properties<sup>\*</sup>

Address		Bedrooms	Туре	Price	Sold
	702 Gregory St Soldiers Hill	3	House	\$575,000	11 Apr 2025
	6 Mitchell Ct Soldiers Hill	3	House	\$450,000	10 Apr 2025
	207 Seymour St Soldiers Hill	4	House	\$810,000	02 Apr 2025
	1 Howard St Soldiers Hill	3	House	\$500,000	27 Mar 2025
	206 Neill St Soldiers Hill	3	House	\$437,500	24 Mar 2025
	8 Little Clyde St Soldiers Hill	3	House	\$425,000	20 Mar 2025
	704 Gregory St Soldiers Hill	3	House	\$612,500	03 Mar 2025
	1 Wood St SOLDIERS HILL	3	House	\$420,000	01 Mar 2025
	4 Macarthur St Soldiers Hill	4	Flat/Unit/Apartment	\$810,000	24 Feb 2025
	617 Havelock St Soldiers Hill	4	House	\$650,000	24 Feb 2025
	108 Seymour St Soldiers Hill	3	House	\$520,000	30 Jan 2025
	622 Armstrong St Soldiers Hill	1	House	\$580,000	29 Jan 2025

## Sold Properties<sup>\*</sup>

Address		Bedrooms	Туре	Price	Sold
	503 Howitt St Soldiers Hill	3	House	\$480,000	22 Jan 2025
	509 Doveton St Soldiers Hill	1	House	\$460,000	21 Jan 2025
	509 Doveton St.N Soldiers Hill	3	House	\$460,000	21 Jan 2025
	703 Neill St Soldiers Hill	3	House	\$600,000	17 Jan 2025
	13 The Grange Soldiers Hill	2	Unit	\$300,000	14 Jan 2025
	120 Clyde St Soldiers Hill	3	House	\$700,000	10 Jan 2025
	514 Doveton St.N Soldiers Hill	3	House	\$400,000	11 Dec 2024
<b>Fas</b>	209 Havelock St Soldiers Hill	5	House	\$775,000	05 Dec 2024
	504a Gregory St Soldiers Hill	5	House	\$1,300,000	03 Dec 2024
	1/606 Lydiard St.N Soldiers Hill	2	Unit	\$380,000	01 Dec 2024
	521 Lydiard St Soldiers Hill	4	House	\$600,000	29 Nov 2024
	310 Doveton St.N Soldiers Hill	2	House	\$485,000	20 Nov 2024



Ballarat Office 1211 Sturt Street, Ballarat 03 5329 2500

jelliscraig.com.au

Data is current as of PDF generation date 01/07/2025

\* Updated Quarterly for the past 12 months

^ Updated daily for the past quarter

~ Updated daily: 33 recent results.

This publication contains data, analytics, statistics and other information supplied by PROPERTYDATAONLINE PTY LTD (PropertyData). The data provided in this publication is of a general nature and should not be construed as specific advice or relied upon in lieu of appropriate professional advice.

PropertyData relies upon data supplied by third parties and while the data is checked and reviewed, PropertyData does not warrant the accuracy or completeness of the information to the full extent permitted by the law and excludes all loss or damage howsoever arising (including through negligence) in connection with the data supplied by PropertyData. The State of Victoria owns the copyright in the Property Sales Data and reproduction of that data in any way without the consent of the State of Victoria will constitute a breach of the Copyright Act 1968 (cth). The State of Victoria does not warrant the accuracy or completeness of the Property Sales Data and any person using or relying upon such information does so on the basis that the State of Victoria accepts no responsibility or liability whatsoever for any errors, faults, defects or omissions in the information supplied.