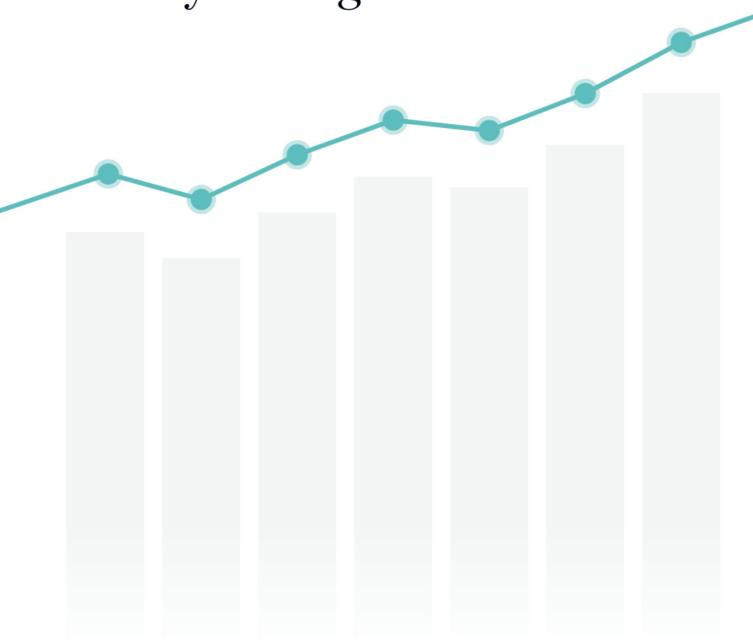


SOUTH MELBOURNE

Suburb Report

Know your neighbourhood.



Property Prices

Median House Price

Median Unit Price

Median

Quarterly Price Change

Median

Quarterly Price Change

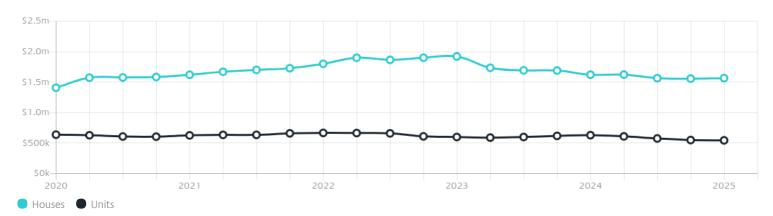
\$1.57m


0.48% ↑

\$545k

-0.90% \

Quarterly Price Change





1

Surrounding Suburbs

Median House Sale Price

Hampton \$2,475,000
Sandringham \$2,100,000
Ormond \$1,820,000
Mckinnon \$1,802,500
Bentleigh \$1,620,990
South Melbourne \$1,565,000
Bentleigh East \$1,450,000
Highett \$1,435,000
Hampton East \$1,405,000
Moorabbin \$1,245,000

Median Unit Sale Price

Bentleigh East \$1,215,000
Hampton East \$1,151,000
Hampton \$950,000
Sandringham \$875,000
Bentleigh \$854,000
Moorabbin \$819,250
Mckinnon \$800,000
Highett \$702,500
Ormond \$608,000
South Melbourne \$545,000

Sales Snapshot



Auction Clearance Rate

61.9%

Median Days on Market

29 days

Average Hold Period*

7.8 years

Insights

Dwelling Type



Ownership

Owned Outright 21% Mortgaged 26% Rented 52%

Population î

11,548

Median Asking Rent per week*

\$840

Population Growth

5.75%

Rental Yield*

2.67%

Median Age[^]

39 years

Median Household Size

1.9 people

Sold Properties^a

Discover a snapshot of the most recent results for this suburb, to view the full 12 months of sales history, please go to jelliscraig.com.au/suburbinsights

Address		Bedrooms	Туре	Price	Sold
	501/28 Bank St South Melbourne	2	Apartment	\$712,000	26 Jun 2025
	73/39 Dorcas St South Melbourne	3	Apartment	\$965,000	15 Jun 2025
	523/85 Market St South Melbourne	2	Unit	\$585,000	12 Jun 2025
	1610/259 Normanby Rd South Melbourne	2	Apartment	\$835,000	03 Jun 2025
	1913/50 Albert Rd South Melbourne	1	Apartment	\$365,000	03 Jun 2025
	1215/52 Park St South Melbourne	2	Apartment	\$460,000	03 Jun 2025
	104/244 Dorcas St South Melbourne	1	Apartment	\$480,000	03 Jun 2025
	G06/99 Palmerston Cr South Melbourne	2	Apartment	\$700,000	31 May 2025
	125 Napier St South Melbourne	2	House	\$1,317,500	31 May 2025
	1001/50 Albert Rd South Melbourne	2	Apartment	\$485,000	31 May 2025
	35/69 Dorcas St South Melbourne	2	Apartment	\$630,000	30 May 2025
	904/2 Albert Rd South Melbourne	1	Subdivided Flat - Single OYO Flat	\$618,500	28 May 2025

Sold Properties

Address		Bedrooms	Туре	Price	Sold
	1008/148 Wells St South Melbourne	1	Apartment	\$441,000	27 May 2025
	226/85 Market St South Melbourne	2	Apartment	\$565,000	25 May 2025
	506 City Rd South Melbourne	3	House	\$1,080,000	23 May 2025
	343 Park St South Melbourne	2	House	\$1,351,000	14 May 2025
	113/85 Market St South Melbourne	2	Apartment	\$581,000	10 May 2025
	34b Napier St South Melbourne	2	Apartment	\$580,000	08 May 2025
	803/338 Kings Way South Melbourne	1	Apartment	\$350,000	07 May 2025
	404/244 Dorcas St South Melbourne	1	Apartment	\$465,000	06 May 2025
	202/196 Albert Rd South Melbourne	2	House	\$1,085,000	03 May 2025
	808/41 Bank St South Melbourne	1	Subdivided Flat - Single OYO Flat	\$539,000	03 May 2025
A FOR	13 Park Pl South Melbourne	2	Apartment	\$615,000	02 May 2025
	302/274 Coventry St South Melbourne	3	Apartment	\$1,585,000	02 May 2025

Sold Properties^a

Address		Bedrooms	Туре	Price	Sold
	605/89 Gladstone St South Melbourne	2	Apartment	\$529,280	01 May 2025
	505/244 Dorcas St South Melbourne	1	Subdivided Flat - Single OYO Flat	\$450,000	01 May 2025
	406/167 Gladstone St South Melbourne	2	Apartment	\$635,000	30 Apr 2025
	13/333 Coventry St South Melbourne	1	Apartment	\$545,000	29 Apr 2025
	8/184 Albert Rd South Melbourne	1	Apartment	\$591,000	24 Apr 2025
	15/66 Montague St South Melbourne	1	Apartment	\$590,000	24 Apr 2025
R I	307/167 Gladstone St South Melbourne	2	Apartment	\$540,000	24 Apr 2025
	1408/41 Bank St South Melbourne	2	Subdivided Flat - Single OYO Flat	\$685,000	22 Apr 2025
×	801/338 Kings Way South Melbourne	2	Apartment	\$465,000	19 Apr 2025
	409/244 Dorcas St South Melbourne	1	Apartment	\$565,000	17 Apr 2025
	345 Park St South Melbourne	2	House	\$1,230,000	16 Apr 2025
	113 Raglan St South Melbourne	3	House	\$3,510,000	15 Apr 2025



Port Phillip Office 332 Montague Street, Albert Park 03 8644 5500

jelliscraig.com.au

Data is current as of PDF generation date 01/07/2025

- * Updated Quarterly for the past 12 months
- ^ Updated daily for the past quarter
- ~ Updated daily: 33 recent results.

This publication contains data, analytics, statistics and other information supplied by PROPERTYDATAONLINE PTY LTD (PropertyData). The data provided in this publication is of a general nature and should not be construed as specific advice or relied upon in lieu of appropriate professional advice.

PropertyData relies upon data supplied by third parties and while the data is checked and reviewed, PropertyData does not warrant the accuracy or completeness of the information to the full extent permitted by the law and excludes all loss or damage howsoever arising (including through negligence) in connection with the data supplied by PropertyData. The State of Victoria owns the copyright in the Property Sales Data and reproduction of that data in any way without the consent of the State of Victoria will constitute a breach of the Copyright Act 1968 (cth). The State of Victoria does not warrant the accuracy or completeness of the Property Sales Data and any person using or relying upon such information does so on the basis that the State of Victoria accepts no responsibility or liability whatsoever for any errors, faults, defects or omissions in the information supplied.