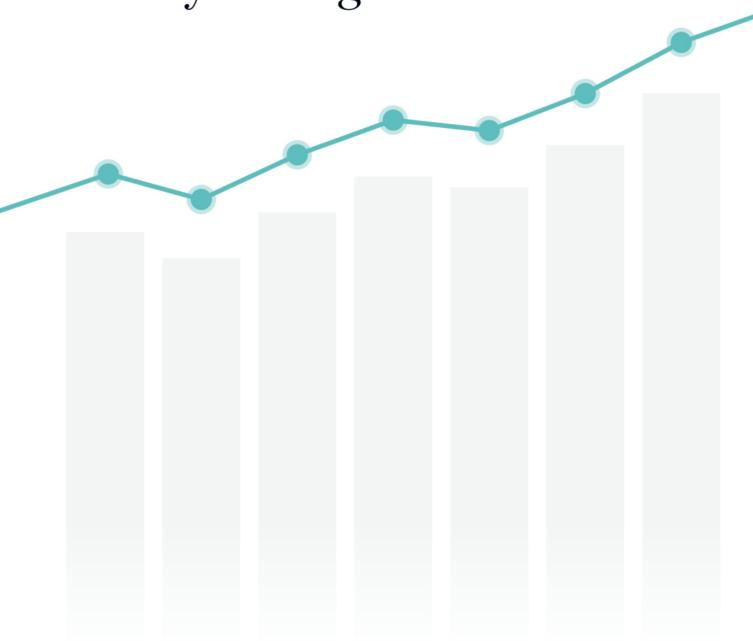


SOUTH MELBOURNE

Suburb Report

Know your neighbourhood.



Property Prices

Median House Price

Median Unit Price

Median

Quarterly Price Change

Median

Quarterly Price Change

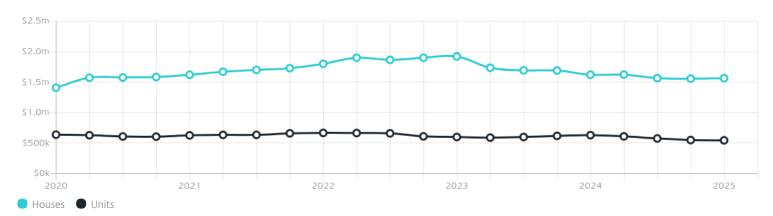
\$1.57m


0.48% ↑

\$545k

-0.90% \

Quarterly Price Change





1

Surrounding Suburbs

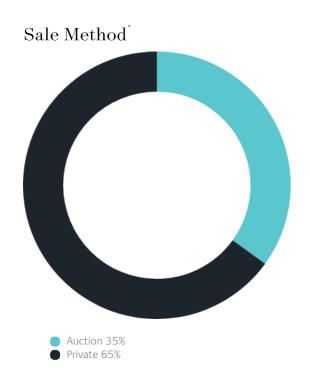
Median House Sale Price

Hampton \$2,475,000
Sandringham \$2,100,000
Ormond \$1,820,000
Mckinnon \$1,802,500
Bentleigh \$1,620,990
South Melbourne \$1,565,000
Bentleigh East \$1,450,000
Highett \$1,435,000
Hampton East \$1,405,000
Moorabbin \$1,245,000

Median Unit Sale Price

Bentleigh East \$1,215,000
Hampton East \$1,151,000
Hampton \$950,000
Sandringham \$875,000
Bentleigh \$854,000
Moorabbin \$819,250
Mckinnon \$800,000
Highett \$702,500
Ormond \$608,000
South Melbourne \$545,000

Sales Snapshot



Auction Clearance Rate

60.71%

Median Days on Market

28 days

Average Hold Period*

7.8 years

Insights

Dwelling Type



Ownership



Population [^]

11,548

Median Asking Rent per week*

\$840

Population Growth

5.75%

Rental Yield*

2.67%

Median Age[^]

39 years

Median Household Size

1.9 people

Sold Properties

Discover a snapshot of the most recent results for this suburb, to view the full 12 months of sales history, please go to jelliscraig.com.au/suburbinsights

Address		Bedrooms	Туре	Price	Sold
	26/1 Sandilands St South Melbourne	2	Apartment	\$710,000	12 Apr 2025
	711/28 Bank St South Melbourne	3	Apartment	\$790,000	12 Apr 2025
	708/148 Wells St South Melbourne	1	Apartment	\$437,500	12 Apr 2025
	501/338 Kings Way South Melbourne	2	Apartment	\$450,000	11 Apr 2025
	1203/52 Park St South Melbourne	1	Apartment	\$340,000	11 Apr 2025
	413/51-59 Thistlethwaite St South Melbourne	2	Apartment	\$635,000	09 Apr 2025
	1012/338 KINGS Way South Melbourne	1	Subdivided Flat - Single OYO Flat	\$345,000	01 Apr 2025
	1604/50 Albert Rd South Melbourne	2	Apartment	\$530,000	31 Mar 2025
	G01/142 Park St South Melbourne	3	Apartment	\$2,200,000	31 Mar 2025
	202/148 Wells St South Melbourne	1	Apartment	\$440,000	29 Mar 2025
Pani	28/39 Dorcas St SOUTH MELBOURNE	4	Apartment	\$1,595,000	28 Mar 2025
	461 Coventry St South Melbourne	3	House	\$1,700,000	28 Mar 2025

Sold Properties

Address		Bedrooms	Туре	Price	Sold
	1702/50 Albert Rd South Melbourne	1	Apartment	\$400,000	26 Mar 2025
	98/39 Dorcas St South Melbourne	3	Apartment	\$870,000	24 Mar 2025
A	205/196 Albert Rd South Melbourne	2	Apartment	\$870,000	21 Mar 2025
	404/2-14 Albert Rd South Melbourne	1	Apartment	\$515,000	19 Mar 2025
	706/51 Thistlethwaite St South Melbourne	2	Apartment	\$915,000	14 Mar 2025
	2107/38 Albert Rd South Melbourne	1	Apartment	\$450,000	11 Mar 2025
	1805/39 Park St South Melbourne	2	Subdivided Flat - Single OYO Flat	\$575,000	09 Mar 2025
	312/85 Market St South Melbourne	2	Subdivided Flat - Single OYO Flat	\$525,000	07 Mar 2025
	115/39 Dorcas St South Melbourne	1	Apartment	\$437,500	05 Mar 2025
	412/38 Bank St South Melbourne	3	Apartment	\$925,000	04 Mar 2025
	83a Park St South Melbourne	3	House	\$975,000	02 Mar 2025
	62 Raglan St South Melbourne	2	House	\$1,201,000	01 Mar 2025

Sold Properties^a

Address		Bedrooms	Туре	Price	Sold
	1114/52 Park St South Melbourne	1	Apartment	\$300,000	28 Feb 2025
	164 Cecil St South Melbourne	4	House	\$2,150,000	25 Feb 2025
	7 Little Tribe St South Melbourne	3	House	\$2,125,000	22 Feb 2025
	150 Napier St South Melbourne	3	House	\$2,480,000	22 Feb 2025
	424 Park St South Melbourne	2	House	\$1,565,000	22 Feb 2025
	207/274 Coventry St South Melbourne	1	Apartment	\$567,000	18 Feb 2025
	1212/38 Bank St South Melbourne	2	Apartment	\$860,000	17 Feb 2025
	36a Napier St South Melbourne	2	Apartment	\$745,000	15 Feb 2025
	128 Pickles St South Melbourne	3	House	\$1,560,000	15 Feb 2025
	9/2 Mountain St South Melbourne	2	Strata Unit/Flat	\$400,000	14 Feb 2025
	6b Napier St South Melbourne	1	Apartment	\$336,000	12 Feb 2025
	1309/50 Albert Rd South Melbourne	2	Apartment	\$595,000	12 Feb 2025



Port Phillip Office 332 Montague Street, Albert Park 03 8644 5500

jelliscraig.com.au

Data is current as of PDF generation date 01/05/2025

- * Updated Quarterly for the past 12 months
- ^ Updated daily for the past quarter
- ~ Updated daily: 33 recent results.

This publication contains data, analytics, statistics and other information supplied by PROPERTYDATAONLINE PTY LTD (PropertyData). The data provided in this publication is of a general nature and should not be construed as specific advice or relied upon in lieu of appropriate professional advice.

PropertyData relies upon data supplied by third parties and while the data is checked and reviewed, PropertyData does not warrant the accuracy or completeness of the information to the full extent permitted by the law and excludes all loss or damage howsoever arising (including through negligence) in connection with the data supplied by PropertyData. The State of Victoria owns the copyright in the Property Sales Data and reproduction of that data in any way without the consent of the State of Victoria will constitute a breach of the Copyright Act 1968 (cth). The State of Victoria does not warrant the accuracy or completeness of the Property Sales Data and any person using or relying upon such information does so on the basis that the State of Victoria accepts no responsibility or liability whatsoever for any errors, faults, defects or omissions in the information supplied.