

SOUTHBANK

Suburb Report

# Know your neighbourhood.

## **Property Prices**

### $Median \ Unit \ Price^{^*}$

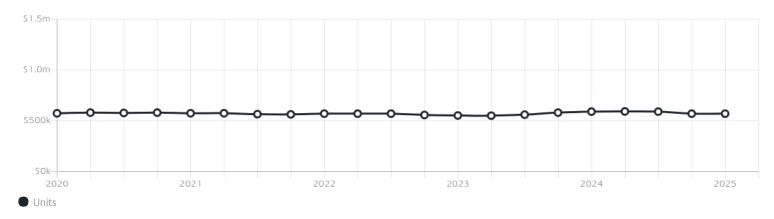
Median


\$570k

Quarterly Price Change



### Quarterly Price Change<sup>\*</sup>





# Surrounding Suburbs

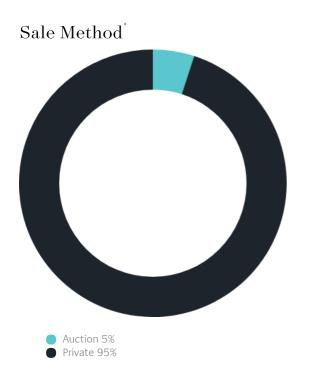
### ${\rm Median\ House\ Sale\ Price}^{^{*}}$

East Melbourne \$3,650,000		
Middle Park \$2,725,000		
Albert Park \$2,275,000		
Parkville \$1,745,000		
Fitzroy \$1,700,000		
North Melbourne \$1,377,500		
Collingwood \$1,175,000		

### Median Unit Sale Price<sup>\*</sup>

Albert Park \$1,500,000		
Middle Park \$960,000		
Fitzroy \$790,000		
East Melbourne \$784,500		
Collingwood \$631,000		
Docklands \$615,100		
Southbank \$570,000		
Parkville \$560,000		
North Melbourne \$537,500		
Melbourne \$470,000		

## Sales Snapshot



Auction Clearance Rate  $^{*}$  100%

Median Days on Market<sup>^</sup> 46 days

Average Hold Period<sup>\*</sup> 7.8 years

Insights

Dwelling Type <sup>^</sup>	Ownership <sup>^</sup>
Houses 0% Units 100%	Owned Outright 14% Mortgaged 19% Rented 67%
Population $^{}$ 22,631	Median Asking Rent per week $\$615$
Population Growth $20.96\%$	Rental Yield $2.68\%$
Median Age <sup>^</sup>	Median Household Size <sup>^</sup>
31 years	1.8 people

## Sold Properties<sup>~</sup>

### Discover a snapshot of the most recent results for this suburb, to view the full 12 months of sales history, please go to jelliscraig.com.au/suburbinsights

Address		Bedrooms	Туре	Price	Sold
	3101/135 City Rd Southbank	1	Apartment	\$388,888	30 Jun 2025
	907/151 City Rd Southbank	1	Apartment	\$318,000	28 Jun 2025
	3609/45 Clarke St Southbank	2	Apartment	\$426,000	27 Jun 2025
	1211/180 City Rd Southbank	1	Apartment	\$413,888	27 Jun 2025
	1904/58 Clarke St Southbank	2	Apartment	\$415,000	27 Jun 2025
	5511/70 Southbank Blvd Southbank	1	Apartment	\$474,500	25 Jun 2025
	1804/151 City Rd Southbank	2	Apartment	\$490,000	23 Jun 2025
	36/1 Riverside Quay Southbank	2	Apartment	\$725,000	23 Jun 2025
	908/151 City Rd Southbank	2	Apartment	\$500,000	23 Jun 2025
	907/152 Sturt St Southbank	1	Apartment	\$395,000	23 Jun 2025
	1003/50 Haig St Southbank	2	Apartment	\$500,000	21 Jun 2025
	413/65 Coventry St Southbank	1	Apartment	\$310,000	20 Jun 2025

A ALT T

# Sold Properties<sup>~</sup>

Address		Bedrooms	Туре	Price	Sold
	1015/151 City Rd Southbank	1	Apartment	\$305,000	19 Jun 2025
	1903/45 Clarke St Southbank	2	Apartment	\$555,000	18 Jun 2025
	902/152 Sturt St Southbank	1	Apartment	\$435,000	18 Jun 2025
	806/180 City Rd Southbank	2	Apartment	\$807,000	18 Jun 2025
	2908/1 Balston St Southbank	1	Unit	\$365,000	17 Jun 2025
	28/100 Kavanagh St Southbank	1	Apartment	\$378,500	16 Jun 2025
	2604/14 Kavanagh St Southbank	3	Apartment	\$1,485,500	14 Jun 2025
	208/320 St Kilda Rd Southbank	2	Apartment	\$510,000	13 Jun 2025
	45/83 Whiteman St Southbank	2	Apartment	\$710,000	10 Jun 2025
	5904/7 Riverside Quay Southbank	2	Apartment	\$850,000	10 Jun 2025
	5507/1 Queensbridge Sq Southbank	2	Apartment	\$1,380,000	09 Jun 2025
B	4704/70 Southbank Blvd Southbank	2	Apartment	\$650,000	08 Jun 2025

90

# Sold Properties<sup>~</sup>

Address		Bedrooms	Туре	Price	Sold
	2102/63 Whiteman St Southbank	2	Apartment	\$666,000	07 Jun 2025
	2301/283 City Rd Southbank	2	Apartment	\$546,500	06 Jun 2025
	187/79 Whiteman St Southbank	3	Apartment	\$980,000	06 Jun 2025
	808/151 City Rd Southbank	2	Apartment	\$655,000	05 Jun 2025
	3903/7 Riverside Quay Southbank	1	Apartment	\$565,000	05 Jun 2025
	1203/250 St Kilda Rd Southbank	2	Flat/Unit/Apartment	\$2,150,000	05 Jun 2025
	3208/135 City Rd Southbank	1	Apartment	\$320,000	04 Jun 2025
	297/88 Kavanagh St Southbank	2	Apartment	\$652,000	04 Jun 2025
	153/173 City Rd Southbank	2	Apartment	\$668,000	03 Jun 2025
	1107/45 Clarke St Southbank	2	Apartment	\$525,000	02 Jun 2025
	908/180 City Rd Southbank	2	Apartment	\$560,000	02 Jun 2025
	507/22 Dorcas St Southbank	1	Apartment	\$389,000	31 May 2025



Port Phillip Office 332 Montague Street, Albert Park 03 8644 5500

jelliscraig.com.au

Data is current as of PDF generation date 01/07/2025

\* Updated Quarterly for the past 12 months

^ Updated daily for the past quarter

~ Updated daily: 33 recent results.

This publication contains data, analytics, statistics and other information supplied by PROPERTYDATAONLINE PTY LTD (PropertyData). The data provided in this publication is of a general nature and should not be construed as specific advice or relied upon in lieu of appropriate professional advice.

PropertyData relies upon data supplied by third parties and while the data is checked and reviewed, PropertyData does not warrant the accuracy or completeness of the information to the full extent permitted by the law and excludes all loss or damage howsoever arising (including through negligence) in connection with the data supplied by PropertyData. The State of Victoria owns the copyright in the Property Sales Data and reproduction of that data in any way without the consent of the State of Victoria will constitute a breach of the Copyright Act 1968 (cth). The State of Victoria does not warrant the accuracy or completeness of the Property Sales Data and any person using or relying upon such information does so on the basis that the State of Victoria accepts no responsibility or liability whatsoever for any errors, faults, defects or omissions in the information supplied.