

SPRINGVALE

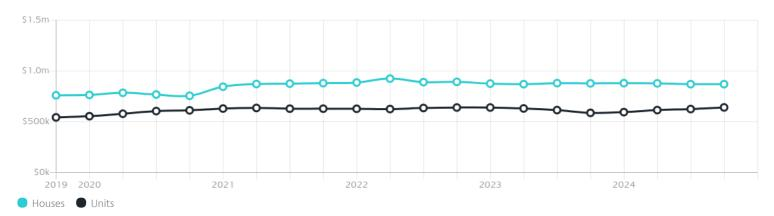
Suburb Report


# Know your neighbourhood.

## **Property Prices**

Median House Price		Median Unit Price <sup>*</sup>	Median Unit Price		
Median	Quarterly Price Change	Median	Quarterly Price Change		
\$870k	0.00%	\$641k	2.56%		

#### Quarterly Price Change<sup>\*</sup>





# Surrounding Suburbs

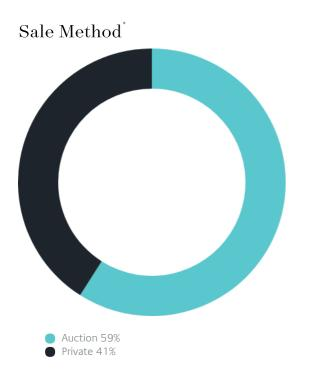
#### ${\rm Median\ House\ Sale\ Price}^{^{*}}$

Mccrae \$1,290,000	
Clayton \$1,250,500	
Notting Hill \$1,250,000	
Oakleigh South \$1,200,000	
Heatherton \$1,182,500	
Dingley Village \$1,140,000	
Clayton South \$1,000,500	
Clarinda \$981,000	
Springvale \$870,000	
Noble Park \$800,000	

#### ${\rm Median}\ {\rm Unit}\ {\rm Sale}\ {\rm Price}^{^*}$

Oakleigh South \$809,500
Clayton South \$785,750
Clayton \$750,000
Dingley Village \$750,000
Clarinda \$742,500
Mccrae \$700,000
Springvale \$641,000
Noble Park \$557,000
Notting Hill \$400,250

### Sales Snapshot



Auction Clearance Rate  $^{*}$  58.62%

Median Days on Market

39 days

 $Average Hold Period^*$ 

5.7 years

Insights

Dwelling Type <sup>^</sup> Houses 69% Units 31%	Ownership Owned Outright 38% Mortgaged 28% Rented 34%
Population $$ 22,174	Median Asking Rent per week $\$560$
Population Growth $$	Rental Yield <sup>*</sup>
2.12%	3.3%
Median Age <sup>^</sup>	Median Household Size <sup>^</sup>
36 years	2.9 people

## Sold Properties<sup>~</sup>

### Discover a snapshot of the most recent results for this suburb, to view the full 12 months of sales history, please go to jelliscraig.com.au/suburbinsights

Address		Bedrooms	Туре	Price	Sold
	4 Smith Rd Springvale	3	House	\$750,000	31 Jan 2025
A REPORT	46 Windsor Av Springvale	5	House	\$1,630,000	17 Jan 2025
	3/37 Lightwood Rd Springvale	2	Townhouse	\$642,000	15 Jan 2025
	84 Quarter Cirt Springvale	2	Townhouse	\$635,000	21 Dec 2024
	29 Kallista Rd Springvale	3	House	\$842,000	20 Dec 2024
	38 Virginia St Springvale	3	House	\$925,000	19 Dec 2024
	24 Clive St Springvale	3	House	\$790,000	19 Dec 2024
	1/13 Red Hill Rd Springvale	3	Strata Unit/Flat	\$780,000	19 Dec 2024
	27 Glendale Rd Springvale	3	House	\$420,000	17 Dec 2024
	20 Smith Rd Springvale	3	House	\$706,000	14 Dec 2024
	40 Regent Av Springvale	3	Townhouse	\$851,000	14 Dec 2024
	4/14 Whitworth Av Springvale	2	Flat/Unit/Apartment	\$630,000	12 Dec 2024

## Sold Properties<sup>\*</sup>

Address		Bedrooms	Туре	Price	Sold
	7 Birmingham St Springvale	4	House	\$955,000	08 Dec 2024
R transfer	16 Hilton Av Springvale	4	House	\$917,500	07 Dec 2024
	67 Grace St Springvale	4	House	\$951,500	07 Dec 2024
	10 Ellen St Springvale	3	House	\$900,000	07 Dec 2024
	15 Mcwilliam St Springvale	3	House	\$870,000	07 Dec 2024
	4/8-10 View Rd Springvale	2	Unit	\$565,000	06 Dec 2024
	6/715 Princes Hwy Springvale	2	Apartment	\$350,000	05 Dec 2024
	176 Westall Rd Springvale	3	House	\$813,000	05 Dec 2024
	1/76 Regent Av Springvale	2	Unit	\$492,000	05 Dec 2024
	57 Quarter Cirt Springvale	3	Townhouse	\$758,000	03 Dec 2024
	56 St Johns Av Springvale	5	House	\$1,150,000	02 Dec 2024
	11 Amiel St Springvale	3	House	\$940,000	02 Dec 2024

## Sold Properties<sup>\*</sup>

Address		Bedrooms	Туре	Price	Sold
	779 Princes Hwy Springvale	2	House	\$600,000	27 Nov 2024
	15 Rivulet Blvd Springvale	3	Townhouse	\$800,000	22 Nov 2024
FK B	4/8 View Rd Springvale	2	Flat/Unit/Apartment	\$565,000	21 Nov 2024
	90a Regent Av Springvale	3	Unit	\$766,000	19 Nov 2024
	24 Wareham St Springvale	4	House	\$995,000	16 Nov 2024
	1/32 Smith Rd Springvale	2	Flat/Unit/Apartment	\$650,000	15 Nov 2024
	16 Edmond St Springvale	3	House	\$830,000	08 Nov 2024
	6/23 Prince St Springvale	3	House	\$600,000	07 Nov 2024
THE SECOND	789 Heatherton Rd Springvale	3	House	\$785,000	06 Nov 2024
	1/39 View Rd Springvale	3	Unit	\$715,000	04 Nov 2024
	2/10 Whiteside St Springvale	3	Strata Unit/Flat	\$700,000	03 Nov 2024
	41 Regent Av Springvale	5	House	\$1,310,000	02 Nov 2024



Bentleigh Office Level 1, 277 - 279 Centre Road, Bentleigh 03 9593 4500

jelliscraig.com.au

Data is current as of PDF generation date 01/02/2025

\* Updated Quarterly for the past 12 months

^ Updated daily for the past quarter

~ Updated daily: 33 recent results.

This publication contains data, analytics, statistics and other information supplied by PROPERTYDATAONLINE PTY LTD (PropertyData). The data provided in this publication is of a general nature and should not be construed as specific advice or relied upon in lieu of appropriate professional advice.

PropertyData relies upon data supplied by third parties and while the data is checked and reviewed, PropertyData does not warrant the accuracy or completeness of the information to the full extent permitted by the law and excludes all loss or damage howsoever arising (including through negligence) in connection with the data supplied by PropertyData. The State of Victoria owns the copyright in the Property Sales Data and reproduction of that data in any way without the consent of the State of Victoria will constitute a breach of the Copyright Act 1968 (cth). The State of Victoria does not warrant the accuracy or completeness of the Property Sales Data and any person using or relying upon such information does so on the basis that the State of Victoria accepts no responsibility or liability whatsoever for any errors, faults, defects or omissions in the information supplied.