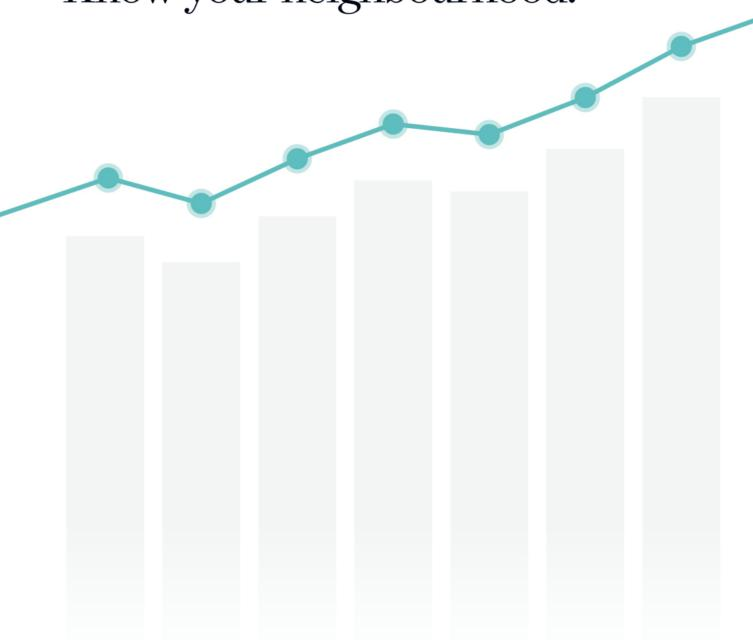
Jellis Craig

ST KILDA EAST

Suburb Report

Know your neighbourhood.



Property Prices

Median House Price

Median Unit Price

Median

Quarterly Price Change

Median

Quarterly Price Change

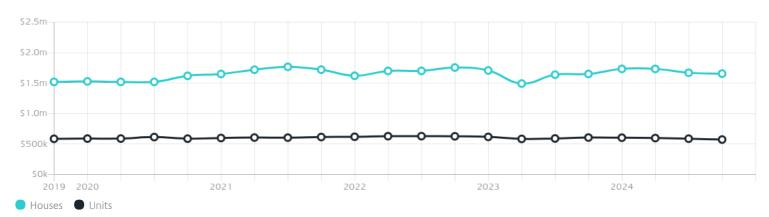
\$1.66m


-0.89% \

\$575k

-2.42% ****

Quarterly Price Change





Surrounding Suburbs

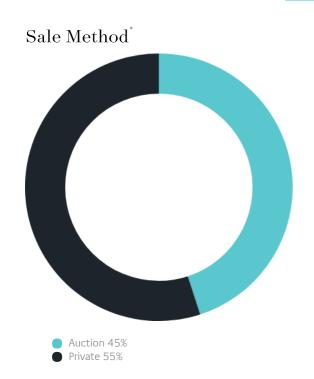
Median House Sale Price

Armadale \$2,380,000
Elwood \$2,345,000
St Kilda West \$2,120,000
Elsternwick \$1,845,000
Gardenvale \$1,810,000
Ripponlea \$1,805,000
St Kilda East \$1,655,000
Prahran \$1,650,000
St Kilda \$1,560,000
Balaclava \$1,375,000

Median Unit Sale Price

Armadale \$698,500
Elsternwick \$690,750
Elwood \$670,000
Ripponlea \$630,000
St Kilda West \$595,000
Balaclava \$590,000
St Kilda East \$574,500
Gardenvale \$535,000
Prahran \$530,875
St Kilda \$520,000

Sales Snapshot



Auction Clearance Rate

76.32%

Median Days on Market

27 days

Average Hold Period*

7.3 years

Insights

Dwelling Type



Population [^]

12,571

Population Growth

-4.05%

Median Age[^]

34 years

Ownership



Owned Outright 23% Mortgaged 32% Rented 45%

Median Asking Rent per week*

\$830

Rental Yield*

2.51%

Median Household Size

2.1 people

Sold Properties

Discover a snapshot of the most recent results for this suburb, to view the full 12 months of sales history, please go to jelliscraig.com.au/suburbinsights

Address		Bedrooms	Туре	Price	Sold
Omen	3/104 Alexandra St St Kilda East	1	Apartment	\$268,000	11 Jan 2025
	12/38 Westbury St St Kilda East	2	Apartment	\$750,000	19 Dec 2024
	13/66 Westbury St St Kilda East	2	Apartment	\$605,000	18 Dec 2024
	9/218 Alma Rd St Kilda East	2	Unit	\$605,000	14 Dec 2024
A CANONICA CONTRACTOR OF THE CANONICA CONTRACTOR	9/124 Alexandra St St Kilda East	2	Apartment	\$522,000	14 Dec 2024
	6/74 Alexandra St St Kilda East	2	Apartment	\$639,000	08 Dec 2024
	2 / 1-3 Graylings Av St Kilda East	2	Unit	\$585,000	07 Dec 2024
	1/7 Ardoch Av St Kilda East	3	Unit	\$1,211,000	07 Dec 2024
W References	49 Carrington Gr St Kilda East	2	House	\$1,054,000	07 Dec 2024
	5/10 Wilgah St St Kilda East	1	Apartment	\$380,000	29 Nov 2024
	8/62 Hotham St St Kilda East	2	Strata Unit/Flat	\$720,000	29 Nov 2024
Sens.	7/74 Westbury St St Kilda East	1	Apartment	\$364,000	29 Nov 2024

Sold Properties^a

Address		Bedrooms	Туре	Price	Sold
	9/296 Inkerman St St Kilda East	2	Apartment	\$560,000	29 Nov 2024
	5/218 Alma Rd St Kilda East	3	Apartment	\$757,000	26 Nov 2024
III W AND	29/5-9 Fulton St St Kilda East	1	Apartment	\$277,000	25 Nov 2024
	14/142 Hotham St St Kilda East	2	Strata Unit/Flat	\$580,000	24 Nov 2024
	1/28 Hughenden Rd St Kilda East	2	Apartment	\$695,000	21 Nov 2024
	11/46 Alexandra St St Kilda East	1	Apartment	\$300,000	20 Nov 2024
	8/20 Shirley Gr St Kilda East	1	Apartment	\$440,000	18 Nov 2024
	9 Carrington Gr St Kilda East	3	House	\$1,660,000	17 Nov 2024
	14a Loch Av St Kilda East	4	House	\$2,264,000	17 Nov 2024
	185 Alma Rd St Kilda East	3	House	\$1,229,000	16 Nov 2024
	12 Graylings Gr St Kilda East	3	House	\$1,420,000	14 Nov 2024
	293 Orrong Rd St Kilda East	4	House	\$1,580,000	13 Nov 2024

Sold Properties

Address		Bedrooms	Туре	Price	Sold
	6/91 Westbury St St Kilda East	1	Apartment	\$345,200	13 Nov 2024
	291 Orrong Rd St Kilda East	3	House	\$1,450,000	13 Nov 2024
	5/62 Hotham St St Kilda East	3	Strata Unit/Flat	\$800,000	11 Nov 2024
	1/195 Orrong Rd St Kilda East	3	Apartment	\$1,125,000	10 Nov 2024
	7 / 130 Alexandra St St Kilda East	1	Apartment	\$300,000	10 Nov 2024
	2/45 Alexandra St St Kilda East	1	Unit	\$410,000	06 Nov 2024
	2 Queen St ST KILDA EAST	2	House	\$1,300,025	06 Nov 2024
	6/386 Inkerman St St Kilda East	2	Apartment	\$550,000	04 Nov 2024
	5/213 Alma Rd St Kilda East	2	Strata Flat - Single OYO Flat	\$650,000	04 Nov 2024
	5/42 Alexandra St St Kilda East	3	Apartment	\$679,590	01 Nov 2024
	9/22 Westbury St St Kilda East	2	Unit	\$625,000	31 Oct 2024
	167 Orrong Rd St Kilda East	5	House	\$2,410,000	31 Oct 2024



Port Phillip Office 332 Montague Street, Albert Park 03 8644 5500

jelliscraig.com.au

Data is current as of PDF generation date 20/01/2025

- * Updated Quarterly for the past 12 months
- ^ Updated daily for the past quarter
- ~ Updated daily: 33 recent results.

This publication contains data, analytics, statistics and other information supplied by PROPERTYDATAONLINE PTY LTD (PropertyData). The data provided in this publication is of a general nature and should not be construed as specific advice or relied upon in lieu of appropriate professional advice.

PropertyData relies upon data supplied by third parties and while the data is checked and reviewed, PropertyData does not warrant the accuracy or completeness of the information to the full extent permitted by the law and excludes all loss or damage howsoever arising (including through negligence) in connection with the data supplied by PropertyData. The State of Victoria owns the copyright in the Property Sales Data and reproduction of that data in any way without the consent of the State of Victoria will constitute a breach of the Copyright Act 1968 (cth). The State of Victoria does not warrant the accuracy or completeness of the Property Sales Data and any person using or relying upon such information does so on the basis that the State of Victoria accepts no responsibility or liability whatsoever for any errors, faults, defects or omissions in the information supplied.