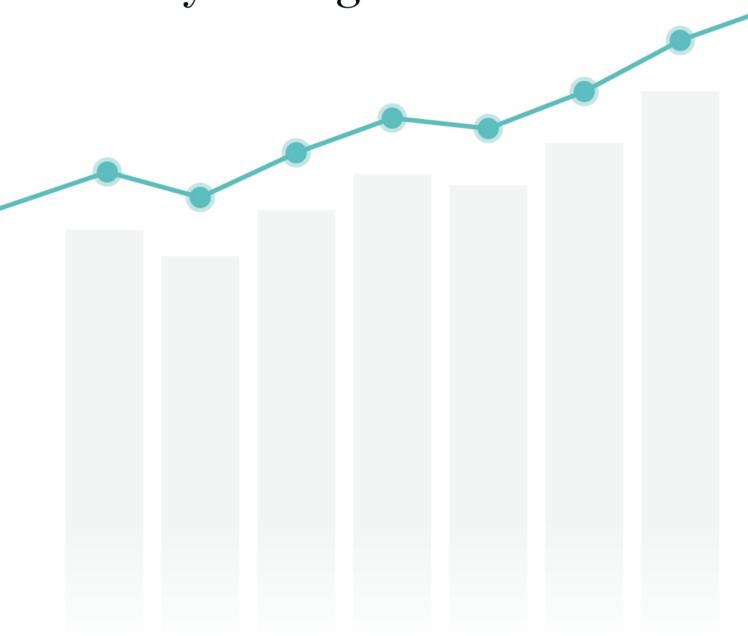


STRATHMORE HEIGHTS

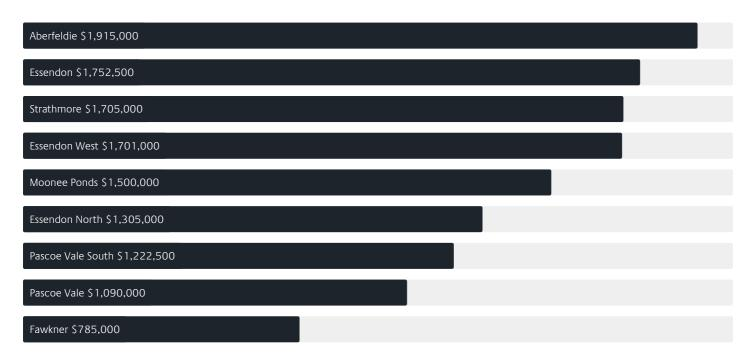
Suburb Report

Know your neighbourhood.

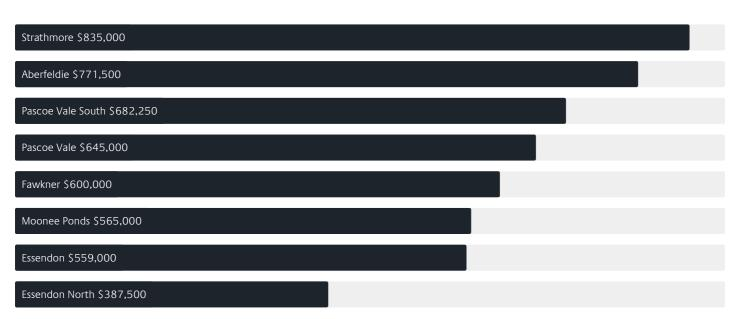


Surrounding Suburbs

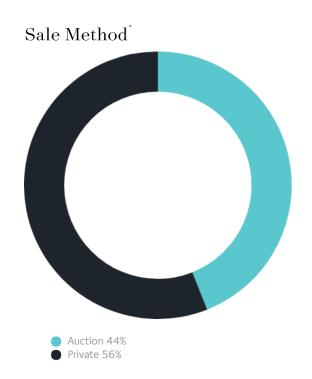
Median House Sale Price



Median Unit Sale Price



Sales Snapshot



Auction Clearance Rate

100%

Median Days on Market

24 days

Average Hold Period*

6.8 years

Insights



● Houses 84% ● Units 16%

Ownership

Owned Outright 47% Mortgaged 39% Rented 14%

Population

1,047

Median Asking Rent per week*

\$650

Population Growth

4.28%

Rental Yield*

2.66%

Median Age[^]

42 years

Median Household Size

2.8 people

Sold Properties^a

Discover a snapshot of the most recent results for this suburb, to view the full 12 months of sales history, please go to jelliscraig.com.au/suburbinsights

Address		Bedrooms	Туре	Price	Sold
AM	3/29 Collier Ct Strathmore Heights	3	Townhouse	\$650,000	23 Jun 2025
	387 Mascoma St Strathmore Heights	4	House	\$1,500,000	10 Jun 2025
	14 Elysee Ct Strathmore Heights	4	House	\$1,030,000	02 Jun 2025
Upo Upo	4 Douglas Ct Strathmore Heights	3	House	\$1,378,000	03 May 2025
	45 Tasman Av STRATHMORE HEIGHTS	3	House	\$860,000	17 Apr 2025
	13 Lockheed St Strathmore Heights	6	House	\$1,060,000	15 Apr 2025
	363 Mascoma St Strathmore Heights	4	House	\$1,000,000	12 Apr 2025
	23 Boeing Rd Strathmore Heights	3	House	\$1,100,000	11 Apr 2025
	355 Mascoma St Strathmore Heights	3	House	\$1,482,000	10 Apr 2025
	48 De Havilland Av Strathmore Heights	4	House	\$1,090,000	16 Mar 2025
	383 Mascoma St Strathmore Heights	3	House	\$1,060,000	08 Feb 2025
	335 Mascoma St Strathmore Heights	3	House	\$805,000	12 Dec 2024

STRATHMORE HEIGHTS SUBURB REPORT

Sold Properties^a

Address		Bedrooms	Туре	Price	Sold
	14 Collier Pl Strathmore Heights	2	House	\$690,000	05 Dec 2024
Note:	1/408 Mascoma St Strathmore Heights	3	Unit	\$770,000	11 Sep 2024
	14b Collier Pl Strathmore Heights	2	Unit	\$630,000	24 Aug 2024



Moonee Valley Office Level 1, 1070 Mt Alexander Road, Essendon 03 9379 2000

jelliscraig.com.au

Data is current as of PDF generation date 01/07/2025

- * Updated Quarterly for the past 12 months
- ^ Updated daily for the past quarter
- ~ Updated daily: 33 recent results.

This publication contains data, analytics, statistics and other information supplied by PROPERTYDATAONLINE PTY LTD (PropertyData). The data provided in this publication is of a general nature and should not be construed as specific advice or relied upon in lieu of appropriate professional advice.

PropertyData relies upon data supplied by third parties and while the data is checked and reviewed, PropertyData does not warrant the accuracy or completeness of the information to the full extent permitted by the law and excludes all loss or damage howsoever arising (including through negligence) in connection with the data supplied by PropertyData. The State of Victoria owns the copyright in the Property Sales Data and reproduction of that data in any way without the consent of the State of Victoria will constitute a breach of the Copyright Act 1968 (cth). The State of Victoria does not warrant the accuracy or completeness of the Property Sales Data and any person using or relying upon such information does so on the basis that the State of Victoria accepts no responsibility or liability whatsoever for any errors, faults, defects or omissions in the information supplied.