

SURREY HILLS

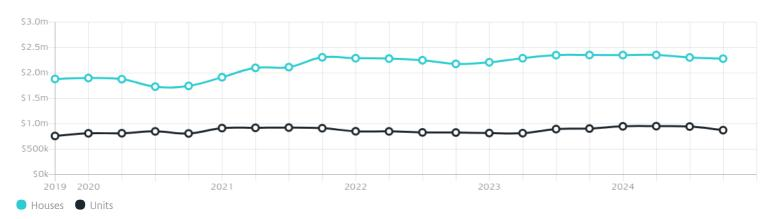
Suburb Report


Know your neighbourhood.

Property Prices

Median House Price [*]		${\rm Median}\ {\rm Unit}\ {\rm Price}^{`}$	Median Unit Price [*]		
Median	Quarterly Price Change	Median	Quarterly Price Change		
\$2.28m	-1.01%↓	874k	-7.56%↓		

Quarterly Price Change^{*}





Surrounding Suburbs

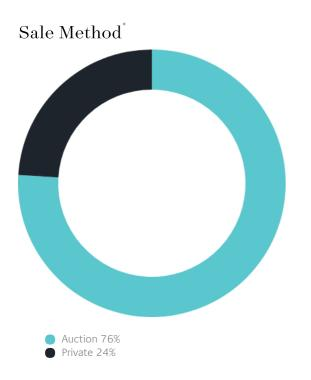
${\rm Median\ House\ Sale\ Price}^{^{*}}$

Deepdene \$3,613,000		
Canterbury \$3,111,500		
Balwyn \$2,868,000		
Mont Albert \$2,332,000		
Surrey Hills \$2,281,500		
Box Hill \$1,660,000		
Mont Albert North \$1,590,000		
Box Hill South \$1,441,500		
Burwood \$1,390,000		
Box Hill North \$1,360,000		

${\rm Median}\ {\rm Unit}\ {\rm Sale}\ {\rm Price}^{^*}$

Mont Albert North \$1,220,000
Canterbury \$938,000
Box Hill North \$900,000
Box Hill South \$895,000
Surrey Hills \$874,000
Balwyn \$871,500
Burwood \$830,000
Mont Albert \$760,000
Box Hill \$557,900

Sales Snapshot



Auction Clearance Rate * 87.18%

Median Days on Market

 $25 \mathrm{~days}$

 $Average \ Hold \ Period^*$

9.7 years

Insights

Dwelling Type [^] Houses 67% Units 33%	Ownership [^] Owned Outright 44% Mortgaged 37% Rented 19%
Population	Median Asking Rent per week [*]
13,655	\$795
Population $\operatorname{Growth}^{}$	${\bf Rental \ Yield}^{*}$
0.37%	1.79%
$\mathbf{Median}\ \mathbf{Age}^{}$	${\bf Median\ Household\ Size}^{}$
42 years	2.6 people

Sold Properties[~]

Discover a snapshot of the most recent results for this suburb, to view the full 12 months of sales history, please go to jelliscraig.com.au/suburbinsights

Address		Bedrooms	Туре	Price	Sold
	4/402 Whitehorse Rd Surrey Hills	2	House	\$560,000	25 Feb 2025
	6/553 Whitehorse Rd Surrey Hills	2	Apartment	\$580,000	24 Feb 2025
	32 Croydon Rd Surrey Hills	4	House	\$2,475,000	22 Feb 2025
	1/17a Essex Rd SURREY HILLS	2	Unit	\$835,000	22 Feb 2025
	10 Albion St Surrey Hills	5	House	\$3,053,000	22 Feb 2025
	2/946 Riversdale Rd Surrey Hills	4	House	\$1,485,000	22 Feb 2025
	21 Queen St Surrey Hills	3	House	\$1,421,000	22 Feb 2025
	35 Langford St Surrey Hills	3	House	\$1,880,000	22 Feb 2025
	6 Alexandra Cr SURREY HILLS	3	House	\$1,575,000	22 Feb 2025
	11 Kennealy St Surrey Hills	3	House	\$2,330,000	15 Feb 2025
	16 James St Surrey Hills	5	House	\$2,548,888	15 Feb 2025
	9/28-34 Boisdale St Surrey Hills	3	Unit	\$780,000	15 Feb 2025

Sold Properties^{*}

Address		Bedrooms	Туре	Price	Sold
	5a Royal La Surrey Hills	3	House	\$1,395,000	15 Feb 2025
	105/468 Whitehorse Rd Surrey Hills	2	Apartment	\$550,000	06 Feb 2025
	1 Sydenham La Surrey Hills	4	House	\$2,150,000	24 Dec 2024
	10 Harding St Surrey Hills	3	House	\$2,100,000	20 Dec 2024
	1/12 Chestnut St Surrey Hills	1	Unit	\$843,000	13 Dec 2024
	44 Kennealy St Surrey Hills	3	House	\$1,800,000	11 Dec 2024
	42 Empress Rd Surrey Hills	3	House	\$2,815,000	10 Dec 2024
	2/5 View St Surrey Hills	4	Townhouse	\$1,750,000	07 Dec 2024
	63 Sir Garnet Rd Surrey Hills	3	House	\$2,435,000	07 Dec 2024
	2/1045 Riversdale Rd Surrey Hills	4	Townhouse	\$1,596,000	07 Dec 2024
	2/136 Windsor Cr Surrey Hills	2	Unit	\$836,000	07 Dec 2024
	3/310 Mont Albert Rd Surrey Hills	3	Townhouse	\$1,510,000	06 Dec 2024

Sold Properties^{*}

Address		Bedrooms	Туре	Price	Sold
	16 Charles St Surrey Hills	4	House	\$2,138,000	05 Dec 2024
	1/25 York St Surrey Hills	3	Unit	\$1,250,000	30 Nov 2024
	2/251 Elgar Rd Surrey Hills	4	Townhouse	\$990,000	30 Nov 2024
	35a Wharton St Surrey Hills	3	House	\$1,750,000	30 Nov 2024
	1 Como Av Surrey Hills	4	House	\$1,900,000	30 Nov 2024
	206/629 Canterbury Rd Surrey Hills	1	Apartment	\$330,000	28 Nov 2024
	4 Godfrey Ct Surrey Hills	5	House	\$2,840,000	27 Nov 2024
	28 Kennealy St Surrey Hills	2	Unit	\$945,000	26 Nov 2024
	1/341 Elgar Rd Surrey Hills	4	Townhouse	\$1,375,000	23 Nov 2024
	2/31 Kennealy St Surrey Hills	3	Townhouse	\$1,610,000	23 Nov 2024
	4/34 Durham Rd Surrey Hills	2	Unit	\$742,500	23 Nov 2024
	268 Mont Albert Rd Surrey Hills	4	House	\$2,281,500	22 Nov 2024



Balwyn Office 244A Whitehorse Rd, Balwyn 03 9810 5000

jelliscraig.com.au

Data is current as of PDF generation date 01/03/2025

* Updated Quarterly for the past 12 months

^ Updated daily for the past quarter

~ Updated daily: 33 recent results.

This publication contains data, analytics, statistics and other information supplied by PROPERTYDATAONLINE PTY LTD (PropertyData). The data provided in this publication is of a general nature and should not be construed as specific advice or relied upon in lieu of appropriate professional advice.

PropertyData relies upon data supplied by third parties and while the data is checked and reviewed, PropertyData does not warrant the accuracy or completeness of the information to the full extent permitted by the law and excludes all loss or damage howsoever arising (including through negligence) in connection with the data supplied by PropertyData. The State of Victoria owns the copyright in the Property Sales Data and reproduction of that data in any way without the consent of the State of Victoria will constitute a breach of the Copyright Act 1968 (cth). The State of Victoria does not warrant the accuracy or completeness of the Property Sales Data and any person using or relying upon such information does so on the basis that the State of Victoria accepts no responsibility or liability whatsoever for any errors, faults, defects or omissions in the information supplied.