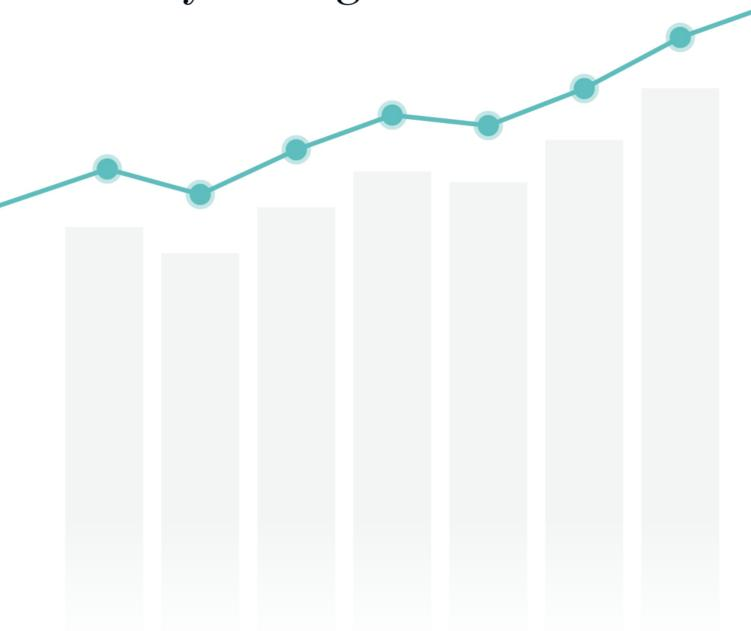


TEMPLESTOWE LOWER

Suburb Report

Know your neighbourhood.



Property Prices

Median House Price

Median Unit Price

Median

Quarterly Price Change

Median

Quarterly Price Change

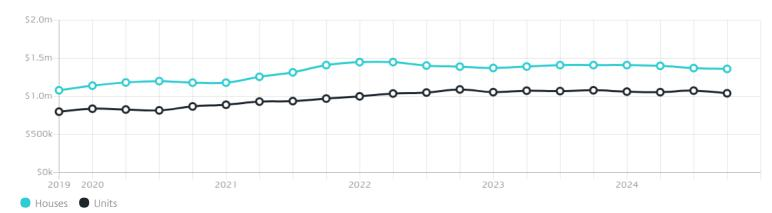
\$1.36m

-0.80% \

\$1.04m

-3.25% \

Quarterly Price Change





Surrounding Suburbs

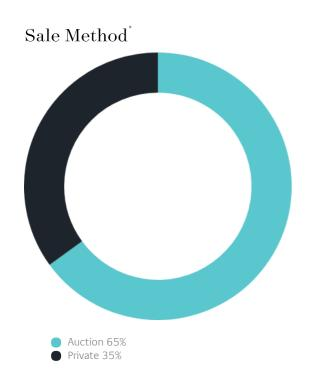
Median House Sale Price

Eaglemont \$2,335,000
Balwyn North \$2,305,000
Templestowe \$1,750,000
Lower Plenty \$1,500,000
Doncaster \$1,469,000
Heidelberg \$1,377,500
Rosanna \$1,377,500
Templestowe Lower \$1,360,000
Bulleen \$1,302,500
Viewbank \$1,210,000

Median Unit Sale Price

Balwyn North \$1,155,000
Templestowe Lower \$1,040,000
Templestowe \$945,000
Bulleen \$930,000
Eaglemont \$870,000
Rosanna \$841,500
Viewbank \$775,000
Doncaster \$662,500
Lower Plenty \$645,000
Heidelberg \$635,000

Sales Snapshot



Auction Clearance Rate

84.38%

Median Days on Market

25 days

Average Hold Period*

8.6 years

Insights

Dwelling Type

Houses 81%
Units 19%

Ownership

Owned Outright 50% Mortgaged 35% Rented 15%

Population [^]

14,098

Median Asking Rent per week*

\$700

Population Growth

4.98%

Rental Yield*

2.72%

Median Age[^]

45 years

Median Household Size

2.7 people

Sold Properties^a

Discover a snapshot of the most recent results for this suburb, to view the full 12 months of sales history, please go to jelliscraig.com.au/suburbinsights

Address		Bedrooms	Туре	Price	Sold
	9/96-98 Foote St Templestowe Lower	3	Townhouse	\$935,000	30 Mar 2025
	5 Benambra Dr Templestowe Lower	5	House	\$1,222,000	29 Mar 2025
Notedipop	36 Hazel Dr Templestowe Lower	4	House	\$2,050,000	28 Mar 2025
Plate	31 Herlihys Rd Templestowe Lower	5	House	\$1,615,000	15 Mar 2025
	16 Clauscen St Templestowe Lower	4	House	\$1,445,000	15 Mar 2025
	36 Rooney St Templestowe Lower	5	House	\$1,631,205	15 Mar 2025
	359 George St Templestowe Lower	3	House	\$1,051,000	15 Mar 2025
	11a Jeffrey St Templestowe Lower	4	House	\$1,660,000	13 Mar 2025
THE STATE OF THE S	1/361 High St Templestowe Lower	4	Townhouse	\$1,200,000	13 Mar 2025
	3/30 Foote St Templestowe Lower	3	Unit	\$695,000	13 Mar 2025
	6A Crawford Rd Templestowe Lower	3	Townhouse	\$1,388,000	13 Mar 2025
	3/369 Thompsons Rd Templestowe Lower	3	Townhouse	\$1,188,000	11 Mar 2025

Sold Properties

Address		Bedrooms	Туре	Price	Sold
	6 Milsom Av Templestowe Lower	5	House	\$1,185,000	09 Mar 2025
l de la constant de l	6 Herlihys Rd Templestowe Lower	3	House	\$1,115,000	06 Mar 2025
	7 Sunrise Cr Templestowe Lower	4	Townhouse	\$1,110,000	03 Mar 2025
In the state of th	302/181 Manningham Rd Templestowe Lower	1	Apartment	\$380,000	03 Mar 2025
	2/19 Gertrude St TEMPLESTOWE LOWER	3	Unit	\$892,000	01 Mar 2025
	3 Sophora Ct Templestowe Lower	4	House	\$1,576,000	01 Mar 2025
	71 Lowan Av Templestowe Lower	3	House	\$1,160,000	27 Feb 2025
	13 Eagle Rise Templestowe Lower	5	House	\$1,956,000	27 Feb 2025
	15 Dellfield Dr Templestowe Lower	4	House	\$1,300,000	22 Feb 2025
	33 Eric Av Templestowe Lower	4	House	\$1,530,000	22 Feb 2025
	136 Templestowe Rd Templestowe Lower	3	House	\$1,111,000	15 Feb 2025
	25 Gertrude St Templestowe Lower	3	House	\$1,230,000	15 Feb 2025

Sold Properties

Address		Bedrooms	Туре	Price	Sold
	88 Glenair Ct Templestowe Lower	4	House	\$1,300,000	14 Feb 2025
	17 Eric Av Templestowe Lower	3	House	\$1,080,000	13 Feb 2025
SATTER LOUIS	28 Montpellier Cr Templestowe Lower	4	House	\$1,255,000	12 Feb 2025
	34 Caroline Dr Templestowe Lower	4	House	\$1,730,000	09 Feb 2025
	37 Eucalypt Av Templestowe Lower	4	House	\$1,391,000	08 Feb 2025
	11 Jeffrey St Templestowe Lower	4	House	\$1,570,000	08 Feb 2025
	4 Melaleuca Av Templestowe Lower	4	House	\$1,102,000	07 Feb 2025
F	2/31 Glenair St Templestowe Lower	3	Unit	\$915,000	06 Feb 2025
	6 Mincha Av Templestowe Lower	4	House	\$1,150,000	05 Feb 2025
	9 Sinclair Av Templestowe Lower	3	House	\$1,120,000	01 Feb 2025
	4 Linton Av Templestowe Lower	5	House	\$1,430,000	31 Jan 2025
	42 Lowan Av Templestowe Lower	4	House	\$1,061,000	29 Jan 2025



Doncaster Office Level 1/1006 Doncaster Road, Doncaster 03 8841 4888

jelliscraig.com.au

Data is current as of PDF generation date 01/04/2025

- * Updated Quarterly for the past 12 months
- ^ Updated daily for the past quarter
- ~ Updated daily: 33 recent results.

This publication contains data, analytics, statistics and other information supplied by PROPERTYDATAONLINE PTY LTD (PropertyData). The data provided in this publication is of a general nature and should not be construed as specific advice or relied upon in lieu of appropriate professional advice.

PropertyData relies upon data supplied by third parties and while the data is checked and reviewed, PropertyData does not warrant the accuracy or completeness of the information to the full extent permitted by the law and excludes all loss or damage howsoever arising (including through negligence) in connection with the data supplied by PropertyData. The State of Victoria owns the copyright in the Property Sales Data and reproduction of that data in any way without the consent of the State of Victoria will constitute a breach of the Copyright Act 1968 (cth). The State of Victoria does not warrant the accuracy or completeness of the Property Sales Data and any person using or relying upon such information does so on the basis that the State of Victoria accepts no responsibility or liability whatsoever for any errors, faults, defects or omissions in the information supplied.