Suburb INSIGHTS

3107 TEMPLESTOWE LOWER











Property Prices

Median House Price

Median Unit Price

Median

Quarterly Price Change

Median

Quarterly Price Change

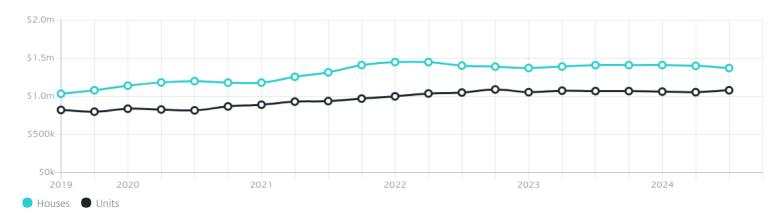
\$1.37m


-2.07% \downarrow

\$1.08m

2.36% ↑

Quarterly Price Change





Surrounding Suburbs

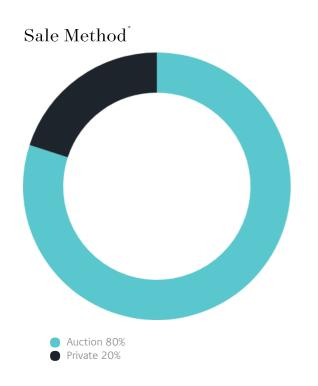
Median House Sale Price

Eaglemont \$2,335,000
Balwyn North \$2,305,000
Templestowe \$1,776,000
Lower Plenty \$1,500,000
Doncaster \$1,498,000
Heidelberg \$1,390,000
Templestowe Lower \$1,371,000
Rosanna \$1,370,000
Bulleen \$1,350,000
Viewbank \$1,200,000

Median Unit Sale Price

Eaglemont \$1,250,000
Balwyn North \$1,200,000
Templestowe Lower \$1,080,000
Bulleen \$950,000
Templestowe \$920,000
Rosanna \$860,000
Viewbank \$765,000
Doncaster \$680,000
Heidelberg \$637,500
Lower Plenty \$620,000

Sales Snapshot



Auction Clearance Rate

65.08%

Median Days on Market

30 days

Average Hold Period^{*}

8.6 years

Insights

Dwelling Type

Houses 81%
Units 19%

Ownership

Owned Outright 50% Mortgaged 35% Rented 15%

Population [^]

14,098

Median Asking Rent per week*

\$715

Population Growth

4.98%

Rental Yield*

2.72%

Median Age[^]

45 years

Median Household Size

2.7 people

Sold Properties^a

Discover a snapshot of the most recent results for this suburb, to view the full 12 months of sales history, please go to jelliscraig.com.au/suburbinsights

Address		Bedrooms	Туре	Price	Sold
	9/208-210 High St Templestowe Lower	2	Unit	\$665,000	30 Nov 2024
	2/88 Rose Av Templestowe Lower	3	Townhouse	\$925,000	26 Nov 2024
Herouts	15 Bilby St Templestowe Lower	5	House	\$1,600,000	23 Nov 2024
THE PARTY OF THE P	1/3 Rae St Templestowe Lower	2	Flat/Unit/Apartment	\$450,000	21 Nov 2024
	15 Exeter Cl Templestowe Lower	5	House	\$1,235,000	18 Nov 2024
	146 Macedon Rd Templestowe Lower	3	House	\$980,000	16 Nov 2024
	8 Jeffrey St Templestowe Lower	5	House	\$1,690,000	16 Nov 2024
	25 Linton Av Templestowe Lower	3	House	\$1,235,000	16 Nov 2024
	29 Mincha Av Templestowe Lower	3	House	\$1,371,000	16 Nov 2024
	1/35 John St Templestowe Lower	3	Unit	\$1,280,000	16 Nov 2024
	20 Alburnum Cr Templestowe Lower	5	House	\$1,380,000	15 Nov 2024
	228 Thompsons Rd Templestowe Lower	4	House	\$1,260,000	15 Nov 2024

Sold Properties

Address		Bedrooms	Туре	Price	Sold
	12 Melaleuca Av Templestowe Lower	3	House	\$1,131,800	11 Nov 2024
	11 Jean St Templestowe Lower	3	House	\$1,310,000	09 Nov 2024
	10 Jacana Av Templestowe Lower	3	Townhouse	\$1,235,000	09 Nov 2024
	2a Buller Tce Templestowe Lower	5	House	\$1,700,000	08 Nov 2024
N Not Jones	1/10 Hodgson St Templestowe Lower	3	Townhouse	\$1,110,000	31 Oct 2024
	2/34 Glenair St Templestowe Lower	3	Townhouse	\$975,000	29 Oct 2024
	3 Newbury Cl Templestowe Lower	3	House	\$1,382,000	27 Oct 2024
	5 Hill View Pde Templestowe Lower	3	House	\$1,302,000	26 Oct 2024
	6 Bilby St Templestowe Lower	3	House	\$1,310,000	26 Oct 2024
	1 Janet St Templestowe Lower	3	House	\$1,255,000	26 Oct 2024
	48 Balmoral Av Templestowe Lower	4	Townhouse	\$1,305,000	26 Oct 2024
	11 Jeffrey St Templestowe Lower	4	House	\$1,645,000	23 Oct 2024

Sold Properties^a

Address		Bedrooms	Туре	Price	Sold
	21 Glenair St Templestowe Lower	5	House	\$2,950,000	19 Oct 2024
	138 Macedon Rd Templestowe Lower	4	House	\$1,506,000	19 Oct 2024
	12A Gertrude St Templestowe Lower	4	Townhouse	\$1,446,690	18 Oct 2024
	23 Rooney St Templestowe Lower	3	House	\$1,300,000	17 Oct 2024
	6 Sylvia St Templestowe Lower	3	House	\$1,300,000	16 Oct 2024
	43 Herlihys Rd Templestowe Lower	4	House	\$1,655,000	15 Oct 2024
	5/231 High St TEMPLESTOWE LOWER	2	Apartment	\$500,000	13 Oct 2024
	294 Manningham Rd Templestowe Lower	6	House	\$1,350,000	12 Oct 2024
	7/35 Foote St Templestowe Lower	2	Townhouse	\$715,000	11 Oct 2024
	2/100 Foote St Templestowe Lower	4	Townhouse	\$990,000	09 Oct 2024
	22 Rosa St Templestowe Lower	4	House	\$2,220,000	05 Oct 2024
	5/32 John St Templestowe Lower	3	Unit	\$825,000	05 Oct 2024



Doncaster Office Level 1/1006 Doncaster Road, Doncaster 03 8841 4888

jelliscraig.com.au

Data is current as of PDF generation date 01/12/2024

- * Updated Quarterly for the past 12 months
- ^ Updated daily for the past quarter
- ~ Updated daily: 33 recent results.

This publication contains data, analytics, statistics and other information supplied by PROPERTYDATAONLINE PTY LTD (PropertyData). The data provided in this publication is of a general nature and should not be construed as specific advice or relied upon in lieu of appropriate professional advice.

PropertyData relies upon data supplied by third parties and while the data is checked and reviewed, PropertyData does not warrant the accuracy or completeness of the information to the full extent permitted by the law and excludes all loss or damage howsoever arising (including through negligence) in connection with the data supplied by PropertyData. The State of Victoria owns the copyright in the Property Sales Data and reproduction of that data in any way without the consent of the State of Victoria will constitute a breach of the Copyright Act 1968 (cth). The State of Victoria does not warrant the accuracy or completeness of the Property Sales Data and any person using or relying upon such information does so on the basis that the State of Victoria accepts no responsibility or liability whatsoever for any errors, faults, defects or omissions in the information supplied.