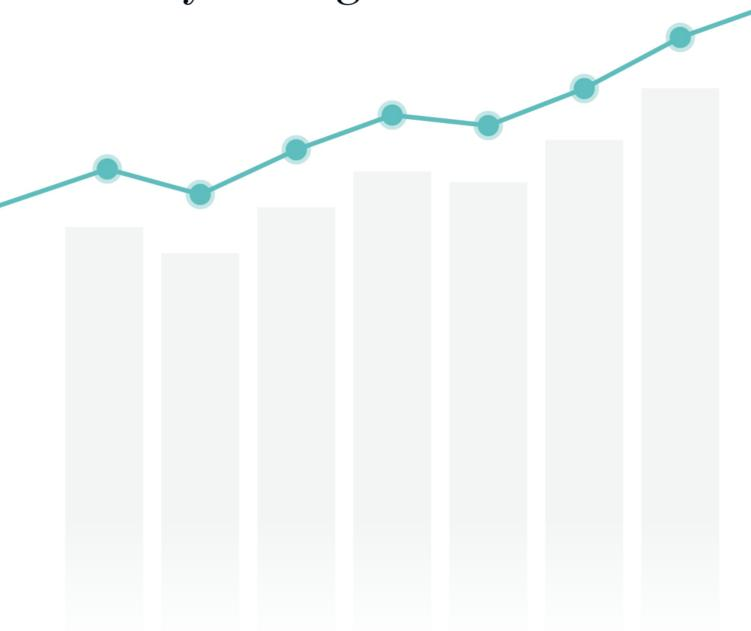


TEMPLESTOWE LOWER

Suburb Report

Know your neighbourhood.



Property Prices

Median House Price

Median Unit Price

Median

Quarterly Price Change

Median

Quarterly Price Change

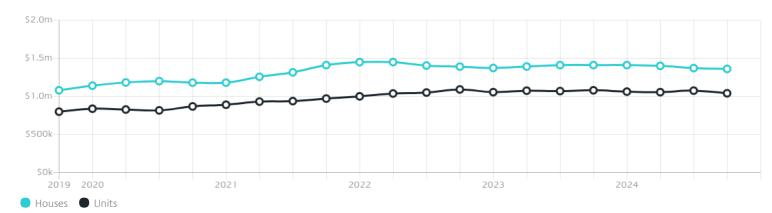
\$1.36m

-0.80% \

\$1.04m

-3.25% \

Quarterly Price Change





Surrounding Suburbs

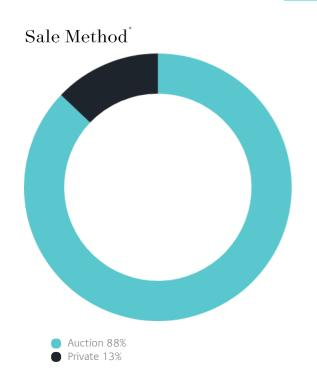
Median House Sale Price

Eaglemont \$2,335,000
Balwyn North \$2,305,000
Templestowe \$1,750,000
Lower Plenty \$1,500,000
Doncaster \$1,469,000
Heidelberg \$1,377,500
Rosanna \$1,377,500
Templestowe Lower \$1,360,000
Bulleen \$1,302,500
Viewbank \$1,210,000

Median Unit Sale Price

Balwyn North \$1,155,000
Templestowe Lower \$1,040,000
Templestowe \$945,000
Bulleen \$930,000
Eaglemont \$870,000
Rosanna \$841,500
Viewbank \$775,000
Doncaster \$662,500
Lower Plenty \$645,000
Heidelberg \$635,000

Sales Snapshot



Auction Clearance Rate

59.18%

Median Days on Market

26 days

Average Hold Period*

8.6 years

Insights

Dwelling Type

● Houses 81% ● Units 19%

Ownership

Owned Outright 50% Mortgaged 35% Rented 15%

Population [^]

14,098

Median Asking Rent per week*

\$700

Population Growth

4.98%

Rental Yield*

2.72%

Median Age[^]

45 years

Median Household Size

2.7 people

Sold Properties^a

Discover a snapshot of the most recent results for this suburb, to view the full 12 months of sales history, please go to jelliscraig.com.au/suburbinsights

Address		Bedrooms	Туре	Price	Sold
	20 Chatsworth Qdrnt Templestowe Lower	4	Townhouse	\$1,535,000	15 Jan 2025
	63 Waratah Dr Templestowe Lower	3	Townhouse	\$1,040,000	30 Dec 2024
	2 Genoa Ct Templestowe Lower	3	House	\$1,215,000	24 Dec 2024
# 1	5/207 Manningham Rd Templestowe Lower	2	Townhouse	\$723,000	23 Dec 2024
	53 Olympus Dr Templestowe Lower	4	House	\$1,475,000	21 Dec 2024
	10 Ironbark Dr Templestowe Lower	4	House	\$1,280,000	21 Dec 2024
	9 Dellfield Dr Templestowe Lower	5	House	\$1,287,000	14 Dec 2024
	371 George St Templestowe Lower	4	House	\$1,201,000	14 Dec 2024
*	4 Merri St Templestowe Lower	4	House	\$1,210,000	13 Dec 2024
	60 Feathertop Av Templestowe Lower	3	House	\$1,362,000	07 Dec 2024
	20 Kanooka Av Templestowe Lower	3	House	\$1,120,000	07 Dec 2024
	21 Gidgee Av Templestowe Lower	4	House	\$1,450,000	05 Dec 2024

Sold Properties

Address		Bedrooms	Туре	Price	Sold
THE STATE OF THE PARTY OF THE P	104/181 Manningham Rd Templestowe Lower	2	Apartment	\$611,332	03 Dec 2024
	5/365 High St Templestowe Lower	3	Townhouse	\$970,000	02 Dec 2024
Thin.	9/208-210 High St Templestowe Lower	2	Unit	\$665,000	30 Nov 2024
	2/88 Rose Av Templestowe Lower	3	Townhouse	\$925,000	26 Nov 2024
Broats	15 Bilby St Templestowe Lower	5	House	\$1,600,000	23 Nov 2024
	1/3 Rae St Templestowe Lower	2	Flat/Unit/Apartment	\$450,000	21 Nov 2024
	15 Exeter Cl Templestowe Lower	5	House	\$1,235,000	18 Nov 2024
	8 Jeffrey St Templestowe Lower	5	House	\$1,690,000	16 Nov 2024
	146 Macedon Rd Templestowe Lower	3	House	\$980,000	16 Nov 2024
	29 Mincha Av Templestowe Lower	3	House	\$1,371,000	16 Nov 2024
	25 Linton Av Templestowe Lower	3	House	\$1,235,000	16 Nov 2024
	1/35 John St Templestowe Lower	3	Unit	\$1,280,000	16 Nov 2024

Sold Properties

Address		Bedrooms	Туре	Price	Sold
	20 Alburnum Cr Templestowe Lower	5	House	\$1,380,000	15 Nov 2024
	228 Thompsons Rd Templestowe Lower	4	House	\$1,260,000	15 Nov 2024
	48 Chatsworth Qdrnt Templestowe Lower	4	House	\$1,100,000	15 Nov 2024
	12 Melaleuca Av Templestowe Lower	3	House	\$1,131,800	11 Nov 2024
	11 Jean St Templestowe Lower	3	House	\$1,310,000	09 Nov 2024
	1/3 Venn Mews Templestowe Lower	2	Unit	\$855,000	09 Nov 2024
	10 Jacana Av Templestowe Lower	3	Townhouse	\$1,235,000	09 Nov 2024
	2a Buller Tce Templestowe Lower	5	House	\$1,700,000	08 Nov 2024
	3/5 Ashford St Templestowe Lower	4	Townhouse	\$828,000	31 Oct 2024
N Note Lones	1/10 Hodgson St Templestowe Lower	3	Townhouse	\$1,110,000	31 Oct 2024
TH	6/26 Foote St Templestowe Lower	4	Townhouse	\$1,060,000	30 Oct 2024
	2/34 Glenair St Templestowe Lower	3	Townhouse	\$975,000	29 Oct 2024



Doncaster Office Level 1/1006 Doncaster Road, Doncaster 03 8841 4888

jelliscraig.com.au

Data is current as of PDF generation date 20/01/2025

- * Updated Quarterly for the past 12 months
- ^ Updated daily for the past quarter
- ~ Updated daily: 33 recent results.

This publication contains data, analytics, statistics and other information supplied by PROPERTYDATAONLINE PTY LTD (PropertyData). The data provided in this publication is of a general nature and should not be construed as specific advice or relied upon in lieu of appropriate professional advice.

PropertyData relies upon data supplied by third parties and while the data is checked and reviewed, PropertyData does not warrant the accuracy or completeness of the information to the full extent permitted by the law and excludes all loss or damage howsoever arising (including through negligence) in connection with the data supplied by PropertyData. The State of Victoria owns the copyright in the Property Sales Data and reproduction of that data in any way without the consent of the State of Victoria will constitute a breach of the Copyright Act 1968 (cth). The State of Victoria does not warrant the accuracy or completeness of the Property Sales Data and any person using or relying upon such information does so on the basis that the State of Victoria accepts no responsibility or liability whatsoever for any errors, faults, defects or omissions in the information supplied.