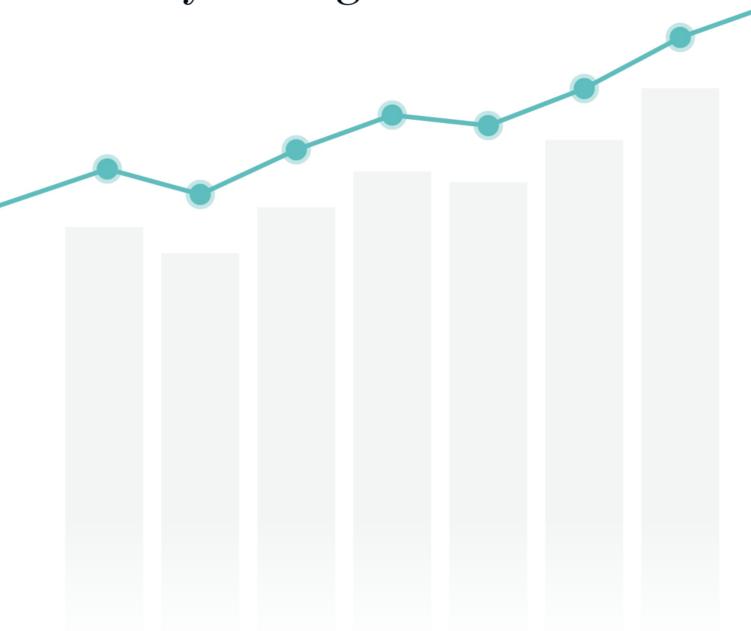


TEMPLESTOWE LOWER

Suburb Report

Know your neighbourhood.



Property Prices

Median House Price

Median Unit Price

Median

Quarterly Price Change

Median

Quarterly Price Change

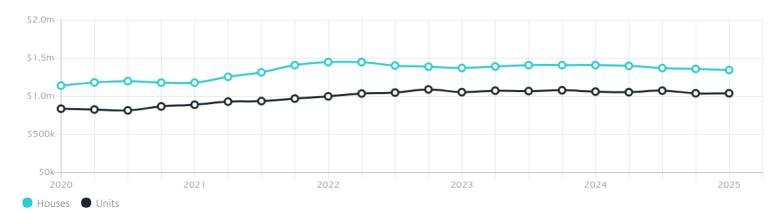
\$1.35m

-1.10% 🗸

\$1.04m

0.00% \

Quarterly Price Change





Surrounding Suburbs

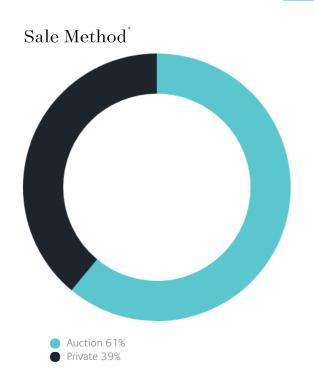
Median House Sale Price

Eaglemont \$2,435,750
Balwyn North \$2,288,000
Templestowe \$1,730,500
Lower Plenty \$1,578,000
Doncaster \$1,467,000
Rosanna \$1,390,000
Heidelberg \$1,378,000
Templestowe Lower \$1,345,000
Bulleen \$1,311,500
Viewbank \$1,195,000

Median Unit Sale Price

Eaglemont \$1,250,000
Balwyn North \$1,200,000
Templestowe Lower \$1,040,000
Templestowe \$900,000
Rosanna \$880,000
Bulleen \$824,000
Viewbank \$775,000
Lower Plenty \$735,000
Doncaster \$655,000
Heidelberg \$638,400

Sales Snapshot



Auction Clearance Rate

67.39%

Median Days on Market

26 days

Average Hold Period*

8.6 years

Insights

Dwelling Type

Houses 81%
Units 19%

Ownership

Owned Outright 50% Mortgaged 35% Rented 15%

Population [^]

14,098

Median Asking Rent per week*

\$720

Population Growth

4.98%

Rental Yield*

2.72%

Median Age[^]

45 years

Median Household Size

2.7 people

Sold Properties^a

Discover a snapshot of the most recent results for this suburb, to view the full 12 months of sales history, please go to jelliscraig.com.au/suburbinsights

Address		Bedrooms	Туре	Price	Sold
	ric Av blestowe Lower	4	House	\$1,305,000	21 Jun 2025
	stley St blestowe Lower	5	House	\$2,075,000	21 Jun 2025
	almoral Av blestowe Lower	3	House	\$1,340,000	21 Jun 2025
	lsom Av blestowe Lower	3	House	\$1,205,000	18 Jun 2025
	leather Gr blestowe Lower	3	House	\$1,300,500	14 Jun 2025
2/1 TEMF	Pentlowe Av PLESTOWE LOWER	3	Townhouse	\$1,250,000	14 Jun 2025
3 Hic Temp	ckory St blestowe Lower	4	House	\$1,265,000	14 Jun 2025
	Ashford St olestowe Lower	4	Townhouse	\$1,453,000	14 Jun 2025
28 Ir Temp	onbark Dr plestowe Lower	5	House	\$1,588,000	07 Jun 2025
	almoral Av blestowe Lower	3	Townhouse	\$1,185,000	31 May 2025
1/22 Temp	2 Sunhill Rd blestowe Lower	4	Townhouse	\$1,370,000	27 May 2025
	Eyre Ct blestowe Lower	4	Townhouse	\$1,200,000	26 May 2025

Sold Properties

Address		Bedrooms	Туре	Price	Sold
	32 Mincha Av Templestowe Lower	5	House	\$1,300,000	26 May 2025
	2/20 Ashford St TEMPLESTOWE LOWER	3	Townhouse	\$1,225,000	24 May 2025
	241a High St Templestowe Lower	4	Townhouse	\$1,450,000	24 May 2025
	1 Windsor Rd Templestowe Lower	3	House	\$1,180,000	24 May 2025
	3/47 John St Templestowe Lower	3	Townhouse	\$920,000	23 May 2025
	34a Marcus Rd Templestowe Lower	4	House	\$1,490,000	20 May 2025
SOLD	5/382-384 High St Templestowe Lower	3	Townhouse	\$890,000	19 May 2025
	16 Montpellier Cr Templestowe Lower	4	House	\$1,350,000	17 May 2025
	54 Hodgson St Templestowe Lower	4	House	\$1,535,000	16 May 2025
	30 Fairbank Cr Templestowe Lower	3	House	\$1,300,000	14 May 2025
建建	47 Lowan Av Templestowe Lower	4	House	\$1,038,000	13 May 2025
	4/382-384 High St Templestowe Lower	3	Townhouse	\$905,000	12 May 2025

Sold Properties

Address		Bedrooms	Туре	Price	Sold
. 7 th	346 Thompsons Rd Templestowe Lower	3	House	\$1,325,000	11 May 2025
	136 Swanston St Templestowe Lower	3	House	\$1,117,500	10 May 2025
	1/345 High St Templestowe Lower	4	Townhouse	\$1,125,000	10 May 2025
	3/45 John St Templestowe Lower	2	Unit	\$760,000	10 May 2025
	1/81-83 Glenair Ct Templestowe Lower	4	Townhouse	\$1,635,000	10 May 2025
	3/20 Parker St Templestowe Lower	3	Townhouse	\$990,000	07 May 2025
	3/1 Lakeview Tce Templestowe Lower	3	Townhouse	\$790,000	07 May 2025
	61 Hodgson St Templestowe Lower	3	House	\$1,420,000	03 May 2025
SOLD	24 Palmerston Av Templestowe Lower	4	House	\$1,280,000	29 Apr 2025
	4/380 High St Templestowe Lower	2	Unit	\$616,000	29 Apr 2025
	16 Pentlowe Av Templestowe Lower	4	House	\$1,460,000	26 Apr 2025
	6 Merri St Templestowe Lower	4	House	\$1,668,000	25 Apr 2025



Doncaster Office Level 1/1006 Doncaster Road, Doncaster 03 8841 4888

jelliscraig.com.au

Data is current as of PDF generation date 01/07/2025

- * Updated Quarterly for the past 12 months
- ^ Updated daily for the past quarter
- ~ Updated daily: 33 recent results.

This publication contains data, analytics, statistics and other information supplied by PROPERTYDATAONLINE PTY LTD (PropertyData). The data provided in this publication is of a general nature and should not be construed as specific advice or relied upon in lieu of appropriate professional advice.

PropertyData relies upon data supplied by third parties and while the data is checked and reviewed, PropertyData does not warrant the accuracy or completeness of the information to the full extent permitted by the law and excludes all loss or damage howsoever arising (including through negligence) in connection with the data supplied by PropertyData. The State of Victoria owns the copyright in the Property Sales Data and reproduction of that data in any way without the consent of the State of Victoria will constitute a breach of the Copyright Act 1968 (cth). The State of Victoria does not warrant the accuracy or completeness of the Property Sales Data and any person using or relying upon such information does so on the basis that the State of Victoria accepts no responsibility or liability whatsoever for any errors, faults, defects or omissions in the information supplied.