

TEMPLESTOWE LOWER

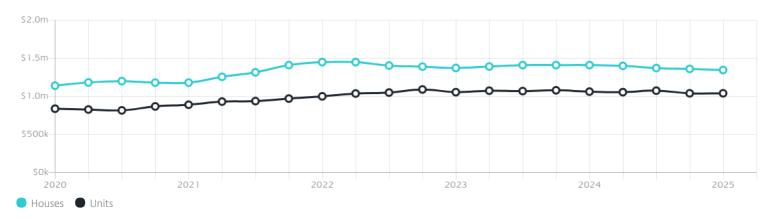
Suburb Report


Know your neighbourhood.

Property Prices

Median House Price		Median Unit Price	
Median	Quarterly Price Change	Median	Quarterly Price Change
\$1.35m	-1.10% ↓	\$1.04m	0.00%

Quarterly Price Change^{*}





Surrounding Suburbs

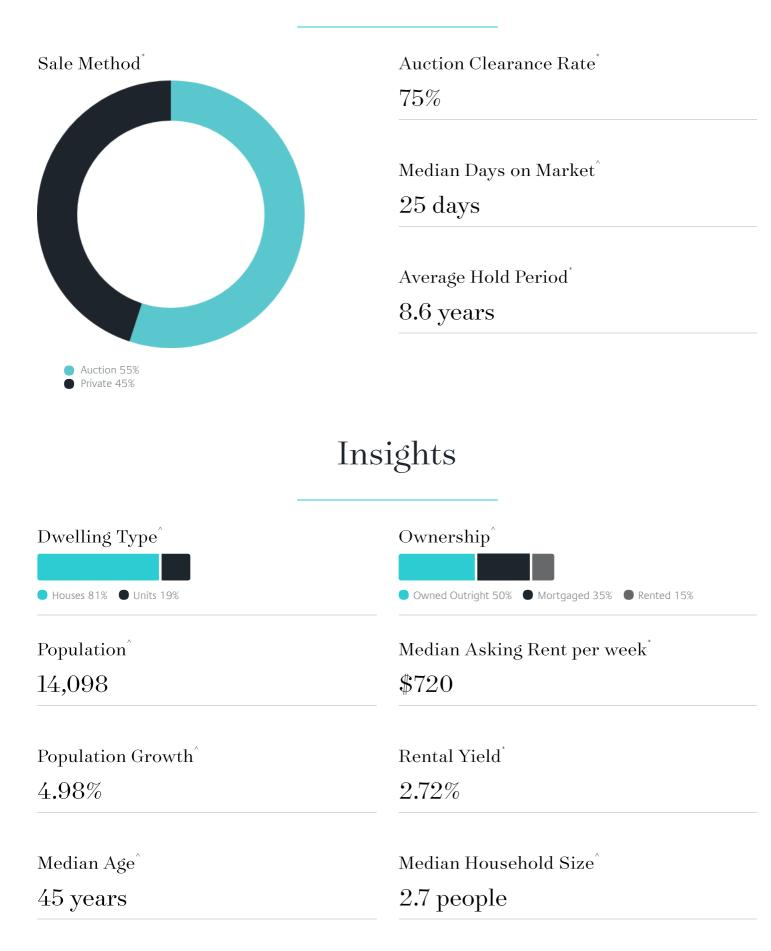
$Median \ House \ Sale \ Price^{^*}$

Eaglemont \$2,435,750	
Balwyn North \$2,288,000	
Templestowe \$1,730,500	
Lower Plenty \$1,578,000	
Doncaster \$1,467,000	
Rosanna \$1,390,000	
Heidelberg \$1,378,000	
Templestowe Lower \$1,345,000	
Bulleen \$1,311,500	
Viewbank \$1,195,000	

Median Unit Sale $\operatorname{Price}^{^*}$

Eaglemont \$1,250,000
Balwyn North \$1,200,000
Templestowe Lower \$1,040,000
Templestowe \$900,000
Rosanna \$880,000
Bulleen \$824,000
Viewbank \$775,000
Lower Plenty \$735,000
Doncaster \$655,000
Heidelberg \$638,400

Sales Snapshot



Sold Properties[~]

Discover a snapshot of the most recent results for this suburb, to view the full 12 months of sales history, please go to jelliscraig.com.au/suburbinsights

Address		Bedrooms	Туре	Price	Sold
	1/22 Sunhill Rd Templestowe Lower	4	Townhouse	\$1,370,000	27 May 2025
	32 Mincha Av Templestowe Lower	5	House	\$1,300,000	26 May 2025
	2/20 Ashford St TEMPLESTOWE LOWER	3	Townhouse	\$1,225,000	24 May 2025
	241a High St Templestowe Lower	4	Townhouse	\$1,450,000	24 May 2025
	1 Windsor Rd Templestowe Lower	3	House	\$1,180,000	24 May 2025
	3/47 John St Templestowe Lower	3	Townhouse	\$920,000	23 May 2025
	34a Marcus Rd Templestowe Lower	4	House	\$1,490,000	20 May 2025
SOLD	5/382-384 High St Templestowe Lower	3	Townhouse	\$890,000	19 May 2025
	16 Montpellier Cr Templestowe Lower	4	House	\$1,350,000	17 May 2025
	54 Hodgson St Templestowe Lower	4	House	\$1,535,000	16 May 2025
	30 Fairbank Cr Templestowe Lower	3	House	\$1,300,000	14 May 2025
	4/382-384 High St Templestowe Lower	3	Townhouse	\$905,000	12 May 2025

Sold Properties[~]

Address		Bedrooms	Туре	Price	Sold
Jur	346 Thompsons Rd Templestowe Lower	3	House	\$1,325,000	11 May 2025
	136 Swanston St Templestowe Lower	3	House	\$1,117,500	10 May 2025
	1/345 High St Templestowe Lower	4	Townhouse	\$1,125,000	10 May 2025
	3/45 John St Templestowe Lower	2	Unit	\$760,000	10 May 2025
	1/81-83 Glenair Ct Templestowe Lower	4	Townhouse	\$1,635,000	10 May 2025
	3/20 Parker St Templestowe Lower	3	Townhouse	\$990,000	07 May 2025
	61 Hodgson St Templestowe Lower	3	House	\$1,420,000	03 May 2025
SOLD	24 Palmerston Av Templestowe Lower	4	House	\$1,280,000	29 Apr 2025
	4/380 High St Templestowe Lower	2	Unit	\$616,000	29 Apr 2025
	16 Pentlowe Av Templestowe Lower	4	House	\$1,460,000	26 Apr 2025
	24 Talbot St Templestowe Lower	4	House	\$1,808,000	24 Apr 2025
	7/99 Foote St Templestowe Lower	3	Unit	\$882,000	18 Apr 2025

Sold Properties^{*}

Address		Bedrooms	Туре	Price	Sold
MALES	209 Manningham Rd Templestowe Lower	3	House	\$920,000	17 Apr 2025
	36a Mayfair Av Templestowe Lower	3	Unit	\$770,000	16 Apr 2025
	14 Caroline Dr Templestowe Lower	0	Land	\$1,260,000	15 Apr 2025
	22/246 High St Templestowe Lower	3	Townhouse	\$830,000	14 Apr 2025
	18 Ironbark Dr TEMPLESTOWE LOWER	4	House	\$1,420,000	13 Apr 2025
	17 Cygnet Av Templestowe Lower	3	House	\$945,000	13 Apr 2025
	5 Sylvia St Templestowe Lower	3	House	\$1,410,000	12 Apr 2025
	28 Jacana Av Templestowe Lower	5	House	\$1,535,000	05 Apr 2025
	17 Lowan Av Templestowe Lower	4	House	\$1,245,000	05 Apr 2025
	7 Arapilles Dr Templestowe Lower	4	House	\$1,450,000	05 Apr 2025
-	12 Romilly Av Templestowe Lower	5	House	\$1,350,000	04 Apr 2025
	45 Bryson Gr Templestowe Lower	4	House	\$1,344,000	31 Mar 2025

LANE COM



Doncaster Office Level 1/1006 Doncaster Road, Doncaster 03 8841 4888

jelliscraig.com.au

Data is current as of PDF generation date 01/06/2025

* Updated Quarterly for the past 12 months

^ Updated daily for the past quarter

~ Updated daily: 33 recent results.

This publication contains data, analytics, statistics and other information supplied by PROPERTYDATAONLINE PTY LTD (PropertyData). The data provided in this publication is of a general nature and should not be construed as specific advice or relied upon in lieu of appropriate professional advice.

PropertyData relies upon data supplied by third parties and while the data is checked and reviewed, PropertyData does not warrant the accuracy or completeness of the information to the full extent permitted by the law and excludes all loss or damage howsoever arising (including through negligence) in connection with the data supplied by PropertyData. The State of Victoria owns the copyright in the Property Sales Data and reproduction of that data in any way without the consent of the State of Victoria will constitute a breach of the Copyright Act 1968 (cth). The State of Victoria does not warrant the accuracy or completeness of the Property Sales Data and any person using or relying upon such information does so on the basis that the State of Victoria accepts no responsibility or liability whatsoever for any errors, faults, defects or omissions in the information supplied.