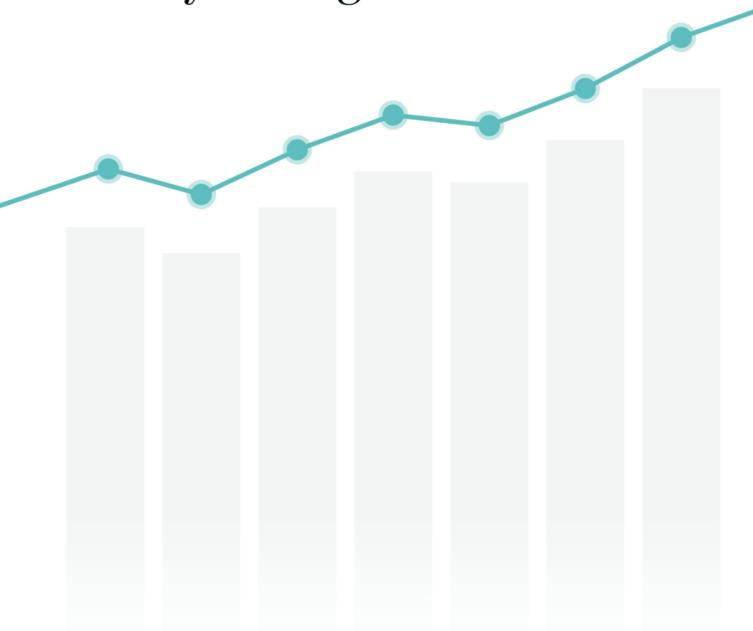
Jellis Craig

WANDIN NORTH

Suburb Report

Know your neighbourhood.



Property Prices

Median House Price*

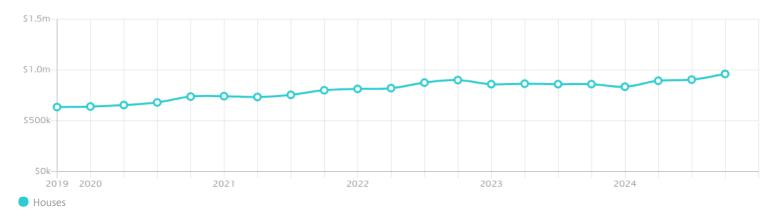
Median


Quarterly Price Change

\$960k

6.07% **↑**

Quarterly Price Change





1

Surrounding Suburbs

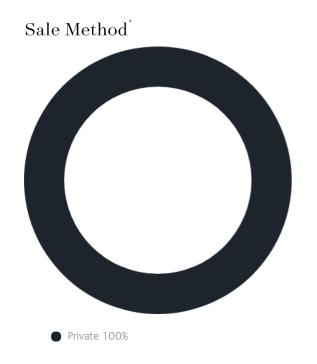
Median House Sale Price

| Kalorama \$990,000 |
|---------------------------|
| Wandin North \$960,000 |
| Montrose \$951,000 |
| Chirnside Park \$900,000 |
| Mooroolbark \$875,000 |
| Lilydale \$873,000 |
| Mount Dandenong \$860,000 |
| Mount Evelyn \$842,500 |
| Coldstream \$835,750 |
| Kilsyth \$800,000 |

Median Unit Sale Price

| Mount Evelyn \$805,250 |
|--------------------------|
| Chirnside Park \$710,000 |
| Kilsyth \$696,500 |
| Mooroolbark \$650,000 |
| Lilydale \$610,000 |

Sales Snapshot

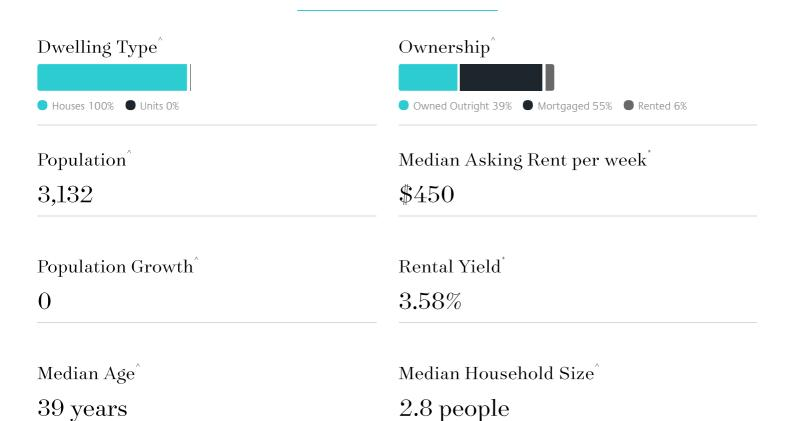


Median Days on Market 63 days

Average Hold Period^{*}

8.6 years

Insights



Sold Properties

Discover a snapshot of the most recent results for this suburb, to view the full 12 months of sales history, please go to jelliscraig.com.au/suburbinsights

| Address | | Bedrooms | Туре | Price | Sold |
|-------------|-------------------------------|----------|-------|-------------|-------------|
| | ictoria St ndin North | 7 | House | \$2,050,000 | 11 Feb 2025 |
| 11 l War | Mary Rd ndin North | 5 | House | \$942,250 | 15 Jan 2025 |
| | Wanda Av NDIN NORTH | 4 | House | \$573,333 | 20 Dec 2024 |
| | Connors Flat Rd ndin North | 3 | House | \$730,000 | 10 Dec 2024 |
| | Edward Rd ndin North | 4 | House | \$1,800,000 | 06 Dec 2024 |
| | John St NDIN NORTH | 4 | House | \$865,000 | 29 Nov 2024 |
| 39 War | George St ndin North | 5 | House | \$1,110,000 | 18 Nov 2024 |
| | ictory Av ndin North | 5 | House | \$960,000 | 17 Oct 2024 |
| 5 Pi War | ignataro Ct ndin North | 4 | House | \$980,000 | 15 Oct 2024 |
| 145 WAI | 5 Quayle Rd NDIN NORTH | 3 | House | \$1,630,000 | 26 Sep 2024 |
| 324 War | 4 Warburton Hwy ndin North | 4 | House | \$870,000 | 19 Sep 2024 |
| 17 S War | Sirocco Ct ndin North | 3 | House | \$910,000 | 07 Sep 2024 |

Sold Properties^a

| Address | | Bedrooms | Туре | Price | Sold |
|---------------|-------------------------------------|----------|-------|-------------|-------------|
| The features | 250 Warburton Hwy Wandin North | 3 | House | \$847,000 | 06 Sep 2024 |
| | 31-33 Wellington Rd Wandin North | 4 | House | \$1,280,000 | 05 Sep 2024 |
| CO Australia | 6 Cormilio Dr Wandin North | 4 | House | \$1,640,000 | 03 Sep 2024 |
| | 259 Warburton Hwy Wandin North | 3 | House | \$835,000 | 31 Aug 2024 |
| No mana | 2 Farrar Way Wandin North | 3 | House | \$785,000 | 29 Aug 2024 |
| T Projections | 30 Tainton St WANDIN NORTH | 3 | House | \$705,000 | 29 Jul 2024 |
| | 1/355 Clegg Rd Wandin North | 5 | House | \$931,000 | 26 Jul 2024 |
| 7 | 12 Wellington Rd Wandin North | 5 | House | \$1,200,000 | 24 Jul 2024 |
| | 177 Bailey Rd Wandin North | 2 | House | \$1,070,000 | 22 Jul 2024 |
| | 6 Morris Ct Wandin North | 6 | House | \$865,000 | 07 Jul 2024 |
| | 22 Rodger Rd Wandin North | 7 | House | \$1,660,000 | 06 Jul 2024 |
| | 4 Rue De Gare Wandin North | 3 | House | \$765,000 | 03 Jul 2024 |

WANDIN NORTH SUBURB REPORT

Sold Properties

| Address | | Bedrooms | Туре | Price | Sold |
|----------------|-----------------------------------|----------|-------|-------------|-------------|
| | 42 Wellington Rd Wandin North | 4 | House | \$937,500 | 14 Jun 2024 |
| THE BUG | 15 Greenglades Ct Wandin North | 3 | House | \$717,000 | 05 Jun 2024 |
| The same | 4 Darinda Av WANDIN NORTH | 4 | House | \$955,000 | 28 May 2024 |
| | 70 De Lancey Rd Wandin North | 5 | House | \$1,750,000 | 22 May 2024 |
| # Professional | 75 De Lancey Rd Wandin North | 7 | House | \$2,100,000 | 20 May 2024 |
| , | 7 Rodger Rd Wandin North | 3 | House | \$1,600,000 | 18 May 2024 |
| | 14 Beenak Rd Wandin North | 3 | House | \$822,000 | 16 May 2024 |
| | 260 Warburton Hwy Wandin North | 3 | House | \$981,000 | 01 May 2024 |



jelliscraig.com.au

Data is current as of PDF generation date 01/03/2025

- * Updated Quarterly for the past 12 months
- ^ Updated daily for the past quarter
- ~ Updated daily: 33 recent results.

This publication contains data, analytics, statistics and other information supplied by PROPERTYDATAONLINE PTY LTD (PropertyData). The data provided in this publication is of a general nature and should not be construed as specific advice or relied upon in lieu of appropriate professional advice.

PropertyData relies upon data supplied by third parties and while the data is checked and reviewed, PropertyData does not warrant the accuracy or completeness of the information to the full extent permitted by the law and excludes all loss or damage howsoever arising (including through negligence) in connection with the data supplied by PropertyData. The State of Victoria owns the copyright in the Property Sales Data and reproduction of that data in any way without the consent of the State of Victoria will constitute a breach of the Copyright Act 1968 (cth). The State of Victoria does not warrant the accuracy or completeness of the Property Sales Data and any person using or relying upon such information does so on the basis that the State of Victoria accepts no responsibility or liability whatsoever for any errors, faults, defects or omissions in the information supplied.