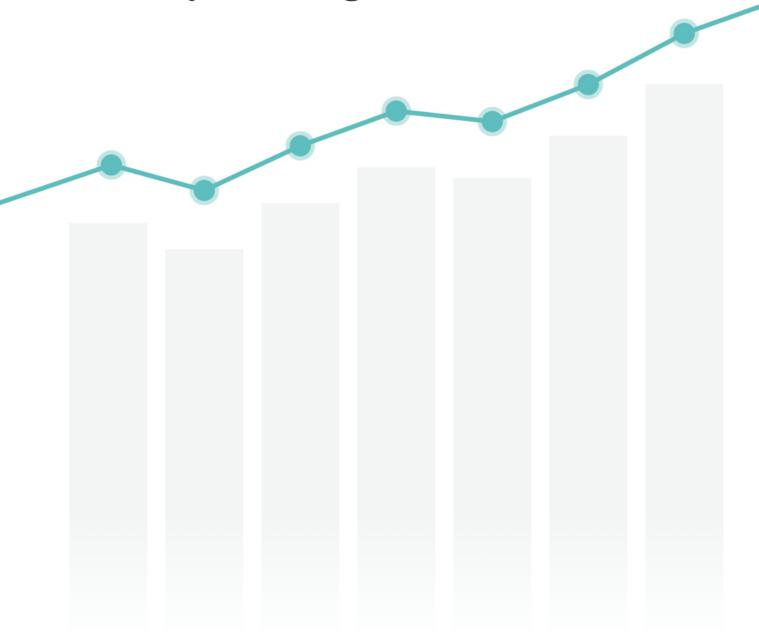


WANTIRNA SOUTH

Suburb Report

Know your neighbourhood.



Property Prices

Median House Price

Median Unit Price

Median

Quarterly Price Change

Median

Quarterly Price Change

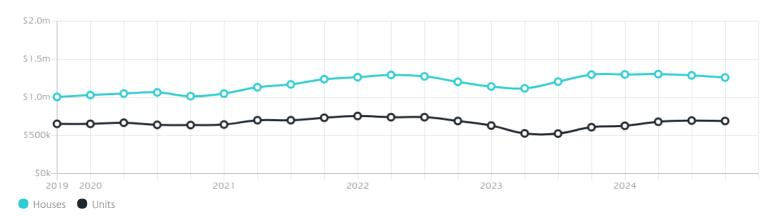
\$1.26m

*-*2.24%↓

\$690k

-0.79% \

Quarterly Price Change





Surrounding Suburbs

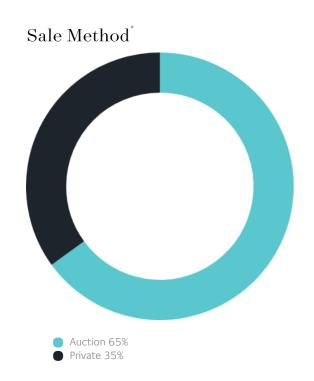
Median House Sale Price

Vermont South \$1,482,500
Vermont \$1,300,000
Wantirna South \$1,260,000
Wantirna \$1,100,000
Heathmont \$1,030,000
Scoresby \$976,500
Ferntree Gully \$890,500
Bayswater North \$890,000
Bayswater \$865,000
Boronia \$839,000

Median Unit Sale Price

Vermont South \$971,500
Vermont \$933,944
Scoresby \$740,000
Wantirna \$702,750
Wantirna South \$690,000
Ferntree Gully \$682,000
Heathmont \$681,500
Bayswater \$678,444
Boronia \$666,000
Bayswater North \$660,000

Sales Snapshot



Auction Clearance Rate

87.5%

Median Days on Market

30 days

Average Hold Period*

8.3 years

Insights

Dwelling Type

Houses 78%
Units 22%

Ownership

Owned Outright 40% Mortgaged 40% Rented 20%

Population [^]

20,754

Median Asking Rent per week*

\$640

Population Growth

7.70%

Rental Yield*

2.55%

Median Age[^]

42 years

Median Household Size

2.7 people

Sold Properties^a

Discover a snapshot of the most recent results for this suburb, to view the full 12 months of sales history, please go to jelliscraig.com.au/suburbinsights

Address		Bedrooms	Туре	Price	Sold
22 Mir Wantir	igana Rd na South	3	House	\$960,000	29 Mar 2025
4 Saxb Wantir	y Ct na South	5	House	\$1,500,000	29 Mar 2025
3 Timr Wantir	nothy Dr na South	5	House	\$1,535,000	26 Mar 2025
13 Bro WANTI	mage Ct RNA SOUTH	5	House	\$1,510,000	25 Mar 2025
2/2 Ne Wantir	ewman Rd na South	2	Unit	\$720,000	22 Mar 2025
	wood Cl na South	4	House	\$1,300,500	22 Mar 2025
9 Lydia Wantir	ı Ct na South	4	House	\$1,630,000	22 Mar 2025
	crest Blvd na South	4	House	\$1,700,000	15 Mar 2025
34 Flat Wantir	mingo Dr na South	5	House	\$1,650,000	15 Mar 2025
23 Exe WANTI	II Ct RNA SOUTH	6	House	\$1,603,000	15 Mar 2025
15 Mir Wantir	ngana Rd na South	3	House	\$1,118,000	15 Mar 2025
22 Tat Wantir	e Av na South	4	House	\$1,105,000	14 Mar 2025

Sold Properties

Address		Bedrooms	Туре	Price	Sold
TO DESCRIPTION OF THE PROPERTY	1 Rowena Rise Wantirna South	5	House	\$970,000	08 Mar 2025
	1 Mirror Way Wantirna South	4	House	\$1,688,000	07 Mar 2025
	3/7 Pach Rd Wantirna South	3	Unit	\$860,000	07 Mar 2025
	40 Riddell Rd Wantirna South	3	House	\$880,000	06 Mar 2025
	40a Cornelius Dr Wantirna South	3	House	\$740,000	05 Mar 2025
	3 Plaza Ct Wantirna South	4	House	\$1,481,800	01 Mar 2025
	12 Hassett Ct Wantirna South	0	House	\$1,050,000	01 Mar 2025
2	89 Renou Rd Wantirna South	5	House	\$1,370,000	27 Feb 2025
Sold Off-Market	212/1 Lynne Av Wantirna South	2	Apartment	\$510,000	24 Feb 2025
THE LANGE OF THE PARTY OF THE P	76 Coleman Rd Wantirna South	5	House	\$1,050,000	22 Feb 2025
	79 Cathies La Wantirna South	2	House	\$1,820,000	22 Feb 2025
	99 Mowbray Dr Wantirna South	2	House	\$1,224,500	22 Feb 2025

Sold Properties^a

Address		Bedrooms	Туре	Price	Sold
	205/408 Burwood Hwy Wantirna South	1	Unit	\$357,000	21 Feb 2025
	12 Mockridge St Wantirna South	4	House	\$1,213,000	15 Feb 2025
	40 Viewmont St Wantirna South	4	House	\$1,611,000	15 Feb 2025
The second second	18 Coleman Rd Wantirna South	3	House	\$888,000	15 Feb 2025
	505/1 Lynne Av Wantirna South	3	Apartment	\$770,000	13 Feb 2025
	4 Densham Ct Wantirna South	3	House	\$1,052,000	09 Feb 2025
	8 Sylvana St Wantirna South	4	House	\$1,496,000	08 Feb 2025
The second	2 Lamont Ct Wantirna South	4	House	\$1,775,000	07 Feb 2025
	420 Boronia Rd Wantirna South	3	House	\$765,000	03 Feb 2025
AUCTOR THE NATIONAL PARTIES AND AUCTOR THE NATIONAL PARTIES AN	47 Somerset St Wantirna South	4	House	\$1,250,000	01 Feb 2025
	27 Tyner Rd Wantirna South	5	House	\$2,642,000	01 Feb 2025
	1/8 Matlock Rd Wantirna South	3	House	\$832,000	31 Jan 2025



Whitehorse Office 166 Whitehorse Road, Blackburn 03 9908 5700

jelliscraig.com.au

Data is current as of PDF generation date 01/04/2025

- * Updated Quarterly for the past 12 months
- ^ Updated daily for the past quarter
- ~ Updated daily: 33 recent results.

This publication contains data, analytics, statistics and other information supplied by PROPERTYDATAONLINE PTY LTD (PropertyData). The data provided in this publication is of a general nature and should not be construed as specific advice or relied upon in lieu of appropriate professional advice.

PropertyData relies upon data supplied by third parties and while the data is checked and reviewed, PropertyData does not warrant the accuracy or completeness of the information to the full extent permitted by the law and excludes all loss or damage howsoever arising (including through negligence) in connection with the data supplied by PropertyData. The State of Victoria owns the copyright in the Property Sales Data and reproduction of that data in any way without the consent of the State of Victoria will constitute a breach of the Copyright Act 1968 (cth). The State of Victoria does not warrant the accuracy or completeness of the Property Sales Data and any person using or relying upon such information does so on the basis that the State of Victoria accepts no responsibility or liability whatsoever for any errors, faults, defects or omissions in the information supplied.