Suburb INSIGHTS

3113 WARRANDYTE











Property Prices

Median House Price*

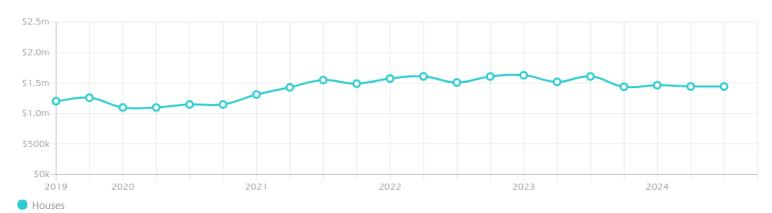
Median


Quarterly Price Change

\$1.45m

0.00% \

Quarterly Price Change

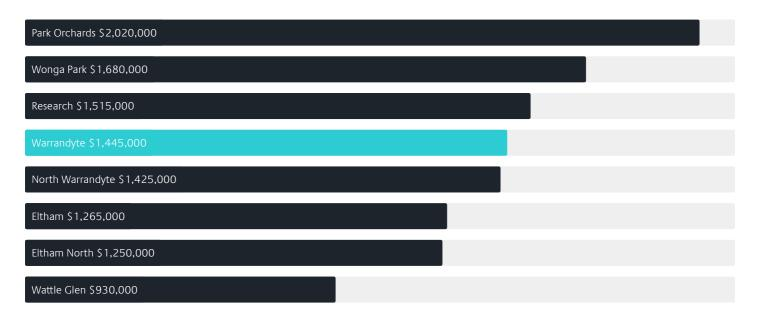




1

Surrounding Suburbs

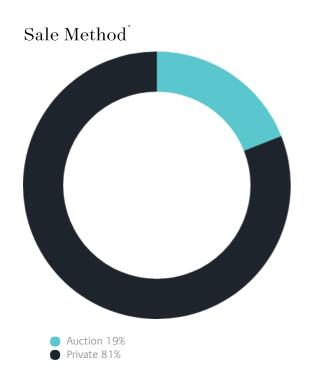
Median House Sale Price



Median Unit Sale Price*

Eltham \$802,500

Sales Snapshot



Auction Clearance Rate

60%

Median Days on Market

23 days

Average Hold Period^{*}

9.1 years

Insights

Dwelling Type

● Houses 99% ● Units 1%

Ownership

Owned Outright 48% Mortgaged 47% Rented 5%

Population [^]

5,541

Median Asking Rent per week*

\$700

Population Growth

0.71%

Rental Yield*

2.53%

Median Age[^]

45 years

Median Household Size

3 people

Sold Properties^a

Discover a snapshot of the most recent results for this suburb, to view the full 12 months of sales history, please go to jelliscraig.com.au/suburbinsights

| Address | | Bedrooms | Туре | Price | Sold |
|---------|------------------------------------|----------|-------|-------------|-------------|
| | 16 Valley Way Warrandyte | 5 | House | \$1,123,000 | 30 Nov 2024 |
| | 9 Mopoke Hill Rd Warrandyte | 4 | House | \$1,330,000 | 30 Nov 2024 |
| | 251-255 Tindals Rd Warrandyte | 4 | House | \$2,538,888 | 19 Nov 2024 |
| | 8 Lynette Av Warrandyte | 4 | House | \$1,200,000 | 17 Nov 2024 |
| | 13 Orchard Gr Warrandyte | 4 | House | \$1,308,000 | 16 Nov 2024 |
| | 4 Alan Pl Warrandyte | 4 | House | \$952,000 | 11 Nov 2024 |
| | 82 Melbourne Hill Rd Warrandyte | 3 | House | \$995,500 | 07 Nov 2024 |
| THE THE | 5 West End Rd Warrandyte | 5 | House | \$1,900,000 | 30 Oct 2024 |
| | 36 Mitchell Av Warrandyte | 4 | House | \$1,102,000 | 26 Oct 2024 |
| | 3 Orchard Gr Warrandyte | 3 | House | \$1,670,000 | 26 Oct 2024 |
| | 4 Speers Ct Warrandyte | 5 | House | \$2,020,000 | 16 Oct 2024 |
| | 81 Yarra St Warrandyte | 4 | House | \$1,650,000 | 16 Oct 2024 |

Sold Properties^a

| Address | | Bedrooms | Туре | Price | Sold |
|---------|----------------------------------|----------|-------|-------------|-------------|
| | 33 Hutchinson Av WARRANDYTE | 4 | House | \$1,838,000 | 30 Sep 2024 |
| | 2 Maree Ct Warrandyte | 4 | House | \$1,445,000 | 18 Sep 2024 |
| | 12 Tunnel St Warrandyte | 4 | House | \$1,353,000 | 17 Sep 2024 |
| | 8 Gold Memorial Rd Warrandyte | 5 | House | \$1,803,000 | 16 Sep 2024 |
| | 6 Karen Ct Warrandyte | 4 | House | \$1,120,000 | 16 Sep 2024 |
| | 5 Houghton Rd Warrandyte | 3 | House | \$1,360,000 | 16 Sep 2024 |
| | 54 Pound Rd Warrandyte | 4 | House | \$1,565,000 | 11 Sep 2024 |
| | 9 Mahoneys Ct Warrandyte | 4 | House | \$2,310,000 | 02 Sep 2024 |
| | 6 Rivulet PI WARRANDYTE | 4 | House | \$3,040,000 | 02 Sep 2024 |
| | 149 Brackenbury St Warrandyte | 3 | House | \$725,000 | 02 Aug 2024 |
| | 210 Yarra St Warrandyte | 4 | House | \$900,000 | 24 Jul 2024 |
| | 4 Lorraine Av Warrandyte | 6 | House | \$1,550,000 | 24 Jul 2024 |

Sold Properties^a

| Address | | Bedrooms | Туре | Price | Sold |
|------------------|--|----------|-------|-------------|-------------|
| | 4 Carol Ct Warrandyte | 4 | House | \$1,300,000 | 24 Jul 2024 |
| | 19 Webb St WARRANDYTE | 4 | House | \$1,400,000 | 09 Jul 2024 |
| | 4 Parkside Ct Warrandyte | 4 | House | \$1,430,000 | 19 Jun 2024 |
| | 12 Valley Way Warrandyte | 5 | House | \$1,188,888 | 14 Jun 2024 |
| | 28 Valley Way Warrandyte | 5 | House | \$1,620,000 | 11 Jun 2024 |
| 127 177 1710 701 | 18 Lynette Av Warrandyte | 4 | House | \$1,750,000 | 29 May 2024 |
| 1 Income | 8 Batskos Dr Warrandyte | 5 | House | \$3,318,000 | 28 May 2024 |
| | 53 Lynette Av Warrandyte | 4 | House | \$1,445,000 | 14 May 2024 |
| | 393 Heidelberg Warrandyte Rd Warrandyte | 3 | House | \$1,520,000 | 11 May 2024 |
| | 42 Alexander Rd Warrandyte | 3 | House | \$1,900,000 | 10 May 2024 |
| | 24 Hodson Rd WARRANDYTE | 4 | House | \$2,165,000 | 10 May 2024 |
| | 94 Yarra St Warrandyte | 3 | House | \$1,300,000 | 08 May 2024 |



Doncaster Office Level 1/1006 Doncaster Road, Doncaster 03 8841 4888

jelliscraig.com.au

Data is current as of PDF generation date 01/12/2024

- * Updated Quarterly for the past 12 months
- ^ Updated daily for the past quarter
- ~ Updated daily: 33 recent results.

This publication contains data, analytics, statistics and other information supplied by PROPERTYDATAONLINE PTY LTD (PropertyData). The data provided in this publication is of a general nature and should not be construed as specific advice or relied upon in lieu of appropriate professional advice.

PropertyData relies upon data supplied by third parties and while the data is checked and reviewed, PropertyData does not warrant the accuracy or completeness of the information to the full extent permitted by the law and excludes all loss or damage howsoever arising (including through negligence) in connection with the data supplied by PropertyData. The State of Victoria owns the copyright in the Property Sales Data and reproduction of that data in any way without the consent of the State of Victoria will constitute a breach of the Copyright Act 1968 (cth). The State of Victoria does not warrant the accuracy or completeness of the Property Sales Data and any person using or relying upon such information does so on the basis that the State of Victoria accepts no responsibility or liability whatsoever for any errors, faults, defects or omissions in the information supplied.