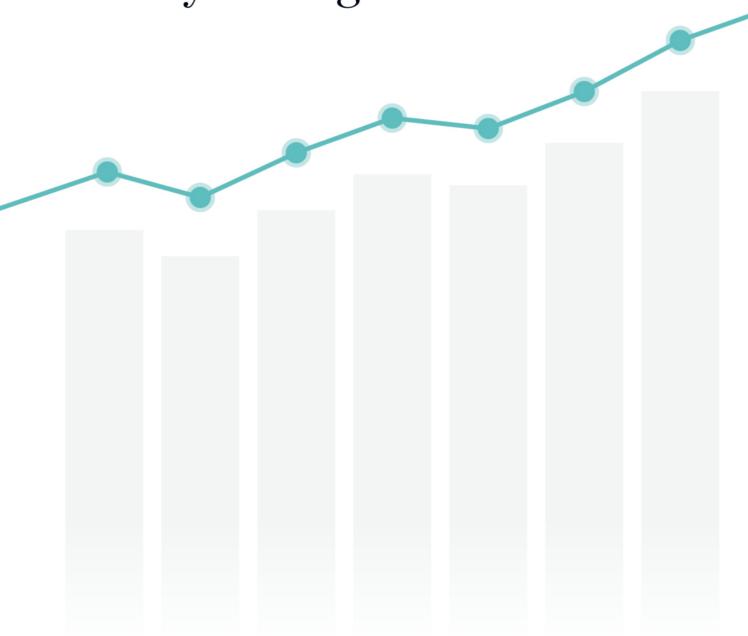
# Jellis Craig

WATSONIA

# Suburb Report

Know your neighbourhood.



## Property Prices

Median House Price

Median Unit Price

Median

Quarterly Price Change

Median

Quarterly Price Change

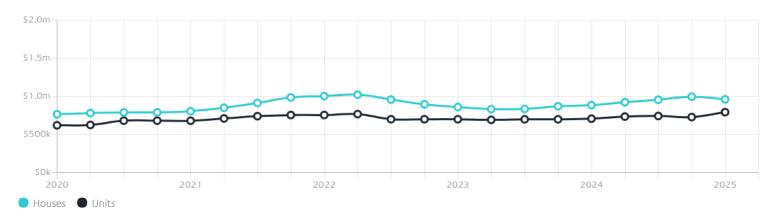
\$961k

-3.56%

\$793k

8.85% ↑

#### Quarterly Price Change





## Surrounding Suburbs

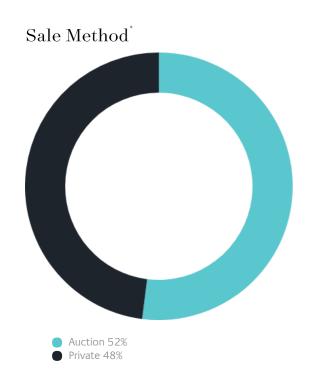
#### Median House Sale Price



#### Median Unit Sale Price



## Sales Snapshot



Auction Clearance Rate

84.62%

Median Days on Market

26 days

Average Hold Period\*

9.7 years

### Insights

Dwelling Type

● Houses 86% ● Units 14%

Ownership

Owned Outright 35% Mortgaged 38% Rented 27%

Population <sup>^</sup>

5,352

Median Asking Rent per week\*

\$550

Population Growth

2.65%

Rental Yield\*

2.89%

Median Age<sup>^</sup>

38 years

Median Household Size

2.5 people

# Sold Properties

Discover a snapshot of the most recent results for this suburb, to view the full 12 months of sales history, please go to jelliscraig.com.au/suburbinsights

Address		Bedrooms	Туре	Price	Sold
	15 Curtis Av Watsonia	3	House	\$895,000	31 May 2025
10000000	16 Medbury Av Watsonia	3	House	\$941,000	28 May 2025
	30 Black St Watsonia	4	House	\$1,701,000	17 May 2025
	3 Illoura St Watsonia	5	House	\$1,300,000	17 May 2025
	159 Watsonia Rd Watsonia	3	House	\$820,000	14 May 2025
F P	4 Curtis Av Watsonia	2	House	\$858,000	03 May 2025
	287 Grimshaw St Watsonia	2	House	\$677,000	26 Apr 2025
	44 Yerrawa Dr Watsonia	4	House	\$1,250,000	16 Apr 2025
	26 Gabonia Av Watsonia	3	House	\$800,000	12 Apr 2025
	7 Longmuir Rd Watsonia	3	House	\$1,010,000	09 Apr 2025
	27 Nepean St Watsonia	3	House	\$870,000	09 Apr 2025
Tan II at m	1 Walpole Ct Watsonia	3	House	\$1,000,000	05 Apr 2025

#### WATSONIA SUBURB REPORT

# Sold Properties<sup>2</sup>

Address		Bedrooms	Туре	Price	Sold
	2a Ananda Ct Watsonia	2	House	\$708,000	27 Mar 2025
	1/3 Eden Av WATSONIA	3	Unit	\$805,000	20 Mar 2025
	8 Regis Ct Watsonia	3	House	\$941,000	15 Mar 2025
The state of the s	64 Nepean St Watsonia	4	House	\$1,030,000	15 Mar 2025
	3/58 Elder St Watsonia	2	Flat/Unit/Apartment	\$570,000	11 Mar 2025
	1/6 Powley Pde Watsonia	3	Townhouse	\$780,000	07 Mar 2025
	80 Frensham Rd Watsonia	3	House	\$740,000	04 Mar 2025
	6 Illoura St Watsonia	3	House	\$700,000	03 Mar 2025
	78 Kenmare St Watsonia	2	House	\$711,000	25 Feb 2025
OMER-SOLE	6/9-13 Devonshire Rd Watsonia	2	Unit	\$600,000	21 Feb 2025
	17 Crellin Cr Watsonia	3	House	\$986,200	14 Feb 2025
3000	14 French Ct WATSONIA	2	House	\$828,000	08 Feb 2025

# Sold Properties<sup>2</sup>

Address		Bedrooms	Туре	Price	Sold
	22 Bungay St Watsonia	3	House	\$752,500	05 Feb 2025
	46 Ibbottson St Watsonia	2	House	\$966,000	01 Feb 2025
	2/52 Elder St Watsonia	1	Flat/Unit/Apartment	\$405,000	20 Jan 2025
	2 Nepean St Watsonia	3	House	\$820,000	15 Jan 2025
	23 Kenmare St Watsonia	4	House	\$1,000,000	13 Jan 2025
	73 Devonshire Rd Watsonia	2	House	\$800,000	08 Jan 2025
N N	3 / 16 Thompson St Watsonia	3	Townhouse	\$880,000	16 Dec 2024
970,112	20 Morwell Av Watsonia	3	House	\$1,055,000	14 Dec 2024
	2/2 Reeves St Watsonia	2	Unit	\$673,000	14 Dec 2024
	29 Boger Rd Watsonia	2	House	\$700,000	11 Dec 2024
	14 Peters St Watsonia	3	House	\$900,000	10 Dec 2024
	22 Yerrawa Dr Watsonia	3	House	\$875,000	07 Dec 2024



Greensborough Office Shop 3, Ground Floor, 68 Main Street, Greensborough 03 9432 1444

jelliscraig.com.au

Data is current as of PDF generation date 01/06/2025

- \* Updated Quarterly for the past 12 months
- ^ Updated daily for the past quarter
- ~ Updated daily: 33 recent results.

This publication contains data, analytics, statistics and other information supplied by PROPERTYDATAONLINE PTY LTD (PropertyData). The data provided in this publication is of a general nature and should not be construed as specific advice or relied upon in lieu of appropriate professional advice.

PropertyData relies upon data supplied by third parties and while the data is checked and reviewed, PropertyData does not warrant the accuracy or completeness of the information to the full extent permitted by the law and excludes all loss or damage howsoever arising (including through negligence) in connection with the data supplied by PropertyData. The State of Victoria owns the copyright in the Property Sales Data and reproduction of that data in any way without the consent of the State of Victoria will constitute a breach of the Copyright Act 1968 (cth). The State of Victoria does not warrant the accuracy or completeness of the Property Sales Data and any person using or relying upon such information does so on the basis that the State of Victoria accepts no responsibility or liability whatsoever for any errors, faults, defects or omissions in the information supplied.