

WHEELERS HILL

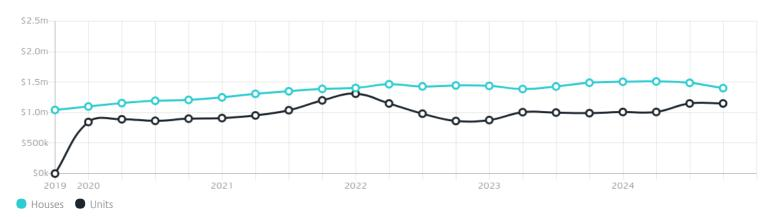
Suburb Report


# Know your neighbourhood.

## **Property Prices**

Median House Price		Median Unit Price	
Median	Quarterly Price Change	Median	Quarterly Price Change
\$1.40m	-5.84%↓	\$1.15m	0.00%↓

#### Quarterly Price Change<sup>\*</sup>





## Surrounding Suburbs

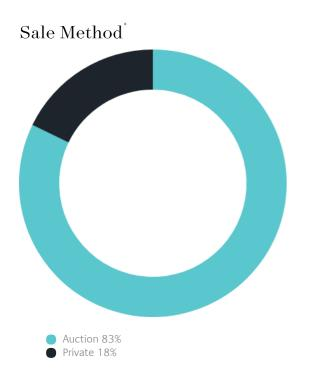
#### ${\rm Median\ House\ Sale\ Price}^{^{*}}$

Glen Waverley \$1,702,000
Mount Waverley \$1,652,000
Vermont South \$1,482,500
Wheelers Hill \$1,401,000
Vermont \$1,300,000
Burwood East \$1,289,000
Wantirna South \$1,260,000
Nunawading \$1,190,000
Forest Hill \$1,190,000
Wantirna \$1,100,000

#### Median Unit Sale $\operatorname{Price}^{^*}$

Wheelers Hill \$1,150,000
Mount Waverley \$1,140,333
Glen Waverley \$1,050,000
Vermont South \$971,500
Vermont \$933,944
Nunawading \$797,500
Forest Hill \$775,000
Wantirna \$702,750
Wantirna South \$690,000
Burwood East \$678,500

### Sales Snapshot



Auction Clearance Rate<sup>\*</sup> 81.82%

 $Median \ Days \ on \ Market^{\hat{}}$ 

34 days

Average Hold Period<sup>\*</sup>

9.8 years

Insights

Dwelling Type <sup>^</sup> Houses 85% Units 15%	Ownership <sup>^</sup> Owned Outright 54% Mortgaged 34% Rented 12%
Population	Median Asking Rent per week
20,652	\$698
Population $\operatorname{Growth}^{}$	${\rm Rental} \; {\rm Yield}^*$
4.55%	2.33%
Median Age <sup>^</sup>	Median Household Size
48 years	2.7 people

### Sold Properties<sup>~</sup>

#### Discover a snapshot of the most recent results for this suburb, to view the full 12 months of sales history, please go to jelliscraig.com.au/suburbinsights

Address		Bedrooms	Туре	Price	Sold
	124 View Mount Rd Wheelers Hill	4	House	\$1,685,000	22 Feb 2025
	18 Cootamundra Dr Wheelers Hill	3	House	\$1,180,000	22 Feb 2025
	32 Heatherlea Dr Wheelers Hill	5	House	\$1,720,800	22 Feb 2025
	2 Darlington Av Wheelers Hill	4	House	\$1,728,000	20 Feb 2025
	78 Lum Rd Wheelers Hill	4	House	\$1,955,000	15 Feb 2025
	12 Heritage Ct Wheelers Hill	5	House	\$2,105,000	09 Feb 2025
CL.	4 Lian Cl Wheelers Hill	5	House	\$1,716,000	09 Feb 2025
	104 Jells Rd Wheelers Hill	4	House	\$1,292,500	08 Feb 2025
	42 Strathconnan Pl Wheelers Hill	5	House	\$2,150,000	08 Feb 2025
	8 Honeysuckle Av Wheelers Hill	3	House	\$1,255,000	08 Feb 2025
	71 Darnley Gr Wheelers Hill	4	House	\$1,211,000	08 Feb 2025
	16 Ajax Dr Wheelers Hill	4	House	\$1,502,777	01 Feb 2025

## Sold Properties<sup>\*</sup>

Address		Bedrooms	Туре	Price	Sold
	10 Oak Tce Wheelers Hill	3	Townhouse	\$825,000	25 Jan 2025
	21 Garnett Rd Wheelers Hill	5	House	\$2,460,000	30 Dec 2024
	326 Lum Rd Wheelers Hill	3	House	\$1,158,000	29 Dec 2024
	8 Wandoo Ct Wheelers Hill	4	House	\$1,285,000	21 Dec 2024
	250 Brandon Park Dr Wheelers Hill	4	House	\$1,200,000	21 Dec 2024
	710 Ferntree Gully Rd Wheelers Hill	5	House	\$1,895,000	16 Dec 2024
19200	8 Hillgrove Cl Wheelers Hill	3	House	\$1,370,000	14 Dec 2024
	108 Mary Av Wheelers Hill	4	House	\$1,442,000	14 Dec 2024
	22 Phoenix Dr Wheelers Hill	5	House	\$1,185,500	14 Dec 2024
	4-5 Orli Ct Wheelers Hill	5	House	\$1,600,000	13 Dec 2024
	57 Threadbow Cr Wheelers Hill	3	House	\$1,240,000	12 Dec 2024
	23 Heysham Dr Wheelers Hill	4	House	\$1,412,000	10 Dec 2024

## Sold Properties<sup>\*</sup>

Address		Bedrooms	Туре	Price	Sold
	34 Xavier Dr Wheelers Hill	4	House	\$1,200,000	07 Dec 2024
	31 Calderwood Av Wheelers Hill	3	House	\$1,265,000	07 Dec 2024
	16 Walden Av Wheelers Hill	4	House	\$1,530,000	07 Dec 2024
	47 Strada Cr Wheelers Hill	4	House	\$1,255,000	30 Nov 2024
	8 Glencroft Tce Wheelers Hill	4	House	\$1,600,000	30 Nov 2024
	263 Lum Rd WHEELERS HILL	4	House	\$1,210,000	30 Nov 2024
	7 Ronston Ct Wheelers Hill	4	House	\$1,535,000	30 Nov 2024
	817 Ferntree Gully Rd Wheelers Hill	4	House	\$1,355,000	30 Nov 2024
Contraction of the second s	20 The Woodland WHEELERS HILL	5	House	\$2,075,000	29 Nov 2024
	40 Kenross Dr Wheelers Hill	4	House	\$1,568,500	24 Nov 2024
	2/3 Tanya PI WHEELERS HILL	2	Unit	\$700,000	24 Nov 2024
	1 Kenross Dr Wheelers Hill	4	House	\$1,507,000	23 Nov 2024



Monash Office 280 Stephensons Road, Mount Waverley 03 8849 8088

jelliscraig.com.au

Data is current as of PDF generation date 01/03/2025

\* Updated Quarterly for the past 12 months

^ Updated daily for the past quarter

~ Updated daily: 33 recent results.

This publication contains data, analytics, statistics and other information supplied by PROPERTYDATAONLINE PTY LTD (PropertyData). The data provided in this publication is of a general nature and should not be construed as specific advice or relied upon in lieu of appropriate professional advice.

PropertyData relies upon data supplied by third parties and while the data is checked and reviewed, PropertyData does not warrant the accuracy or completeness of the information to the full extent permitted by the law and excludes all loss or damage howsoever arising (including through negligence) in connection with the data supplied by PropertyData. The State of Victoria owns the copyright in the Property Sales Data and reproduction of that data in any way without the consent of the State of Victoria will constitute a breach of the Copyright Act 1968 (cth). The State of Victoria does not warrant the accuracy or completeness of the Property Sales Data and any person using or relying upon such information does so on the basis that the State of Victoria accepts no responsibility or liability whatsoever for any errors, faults, defects or omissions in the information supplied.