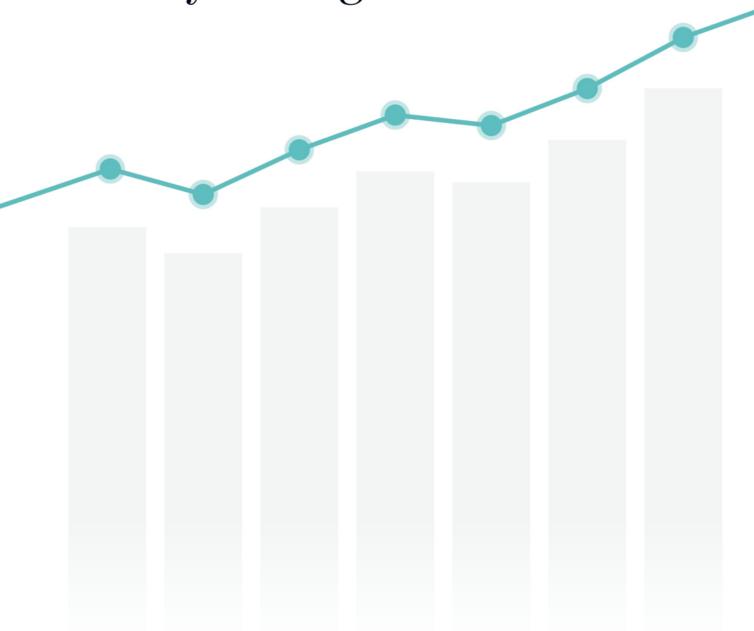
# Jellis Craig

WHITTINGTON

# Suburb Report

Know your neighbourhood.



## Property Prices

Median House Price

Median Unit Price

Median

Quarterly Price Change

Median

Quarterly Price Change

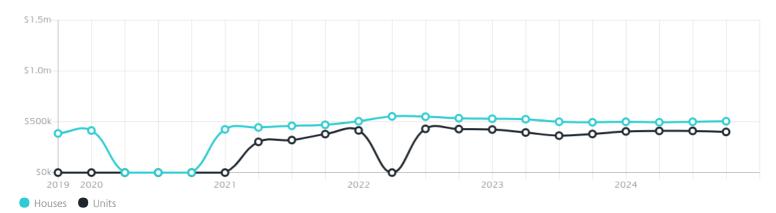
\$505k


1.00% ↑

\$400k

*-*2.43% ↓

#### Quarterly Price Change






## Surrounding Suburbs

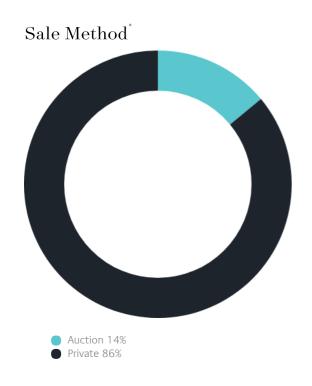
#### Median House Sale Price\*

Wandana Heights \$956,000
South Geelong \$943,750
Highton \$886,000
East Geelong \$780,000
Belmont \$702,500
Grovedale \$675,000
Charlemont \$608,500
St Albans Park \$590,000
Whittington \$505,000

#### Median Unit Sale Price



## Sales Snapshot



Auction Clearance Rate

100%

Average Hold Period\*

9.7 years

### Insights

# Dwelling Type

● Houses 91% ● Units 9%

Population

3,990

Median Age<sup>^</sup>

42 years

Ownership



Owned Outright 33% Mortgaged 27% Rented 40%

Median Asking Rent per week\*

\$450

Rental Yield\*

4.67%

Median Household Size

2.2 people

# Sold Properties

Discover a snapshot of the most recent results for this suburb, to view the full 12 months of sales history, please go to jelliscraig.com.au/suburbinsights

Address		Bedrooms	Туре	Price	Sold
THE RESERVE TO THE RE	5/53 Regent St Whittington	2	Flat/Unit/Apartment	\$345,000	13 Dec 2024
	8 Bettsons Ct Whittington	3	House	\$562,000	05 Dec 2024
	19 Irwin Ct Whittington	3	House	\$535,000	21 Nov 2024
	126 Solar Dr Whittington	4	House	\$460,000	20 Nov 2024
	47 Townsend Rd Whittington	3	House	\$545,000	19 Nov 2024
Re	9 Tiros Ct Whittington	3	House	\$510,000	29 Oct 2024
pon	12 Cernan Ct Whittington	3	House	\$547,000	25 Oct 2024
	26/5 Oxford St Whittington	2	Townhouse	\$360,000	24 Oct 2024
	8/53 Regent St Whittington	2	Unit	\$327,500	20 Oct 2024
	59 Oxford St Whittington	3	House	\$550,000	18 Oct 2024
	19 Solar Dr Whittington	3	House	\$455,000	16 Oct 2024
	2/67 Townsend Rd WHITTINGTON	1	Unit	\$290,000	09 Oct 2024

# Sold Properties<sup>a</sup>

Address		Bedrooms	Туре	Price	Sold
	179 Wilsons Rd Whittington	3	House	\$500,000	01 Oct 2024
	2/6 Chapel St Whittington	2	Unit	\$420,000	25 Sep 2024
	6 Oxford St Whittington	2	House	\$529,000	23 Sep 2024
	7 Koala Ct Whittington	3	House	\$540,000	20 Sep 2024
	13 Oxford St Whittington	3	Townhouse	\$490,000	20 Sep 2024
	13 Koala Ct Whittington	3	House	\$505,000	16 Sep 2024
	8 Freesia Ct Whittington	4	House	\$690,000	15 Sep 2024
	7 Harvard Ct Whittington	3	House	\$635,000	10 Sep 2024
budon	55 Solar Dr Whittington	3	House	\$480,000	07 Sep 2024
	19/5 Oxford St Whittington	2	Flat/Unit/Apartment	\$380,000	04 Sep 2024
	2 Conrad Ct Whittington	3	House	\$500,000	03 Sep 2024
	6 Ranger Ct Whittington	3	House	\$381,500	26 Aug 2024

#### WHITTINGTON SUBURB REPORT

# Sold Properties<sup>a</sup>

Address		Bedrooms	Туре	Price	Sold
	99 Solar Dr Whittington	4	House	\$570,000	09 Aug 2024
	18 Koala Ct Whittington	3	House	\$600,000	04 Aug 2024
	2/214-216 Wilsons Rd Whittington	2	Unit	\$370,000	02 Aug 2024
	2/214 Wilsons Rd Whittington	2	Flat/Unit/Apartment	\$370,000	02 Aug 2024
	2/6 Koala Ct Whittington	2	Unit	\$400,000	01 Aug 2024
	133 Solar Dr Whittington	3	House	\$415,000	26 Jul 2024
	34 Truscott St Whittington	3	House	\$1,100,000	26 Jul 2024
	100 Coppards Rd Whittington	2	House	\$620,000	24 Jul 2024
	55 Townsend Rd Whittington	3	House	\$520,000	24 Jul 2024
	4/224 Wilsons Rd WHITTINGTON	1	Flat/Unit/Apartment	\$220,000	24 Jul 2024
	44 Thompson St WHITTINGTON	3	House	\$620,000	22 Jul 2024
	57 Townsend Rd Whittington	2	House	\$467,000	20 Jul 2024



Geelong Office 205 Pakington Street, Geelong West (03) 5222 7772

jelliscraig.com.au

Data is current as of PDF generation date 01/02/2025

- \* Updated Quarterly for the past 12 months
- ^ Updated daily for the past quarter
- ~ Updated daily: 33 recent results.

This publication contains data, analytics, statistics and other information supplied by PROPERTYDATAONLINE PTY LTD (PropertyData). The data provided in this publication is of a general nature and should not be construed as specific advice or relied upon in lieu of appropriate professional advice.

PropertyData relies upon data supplied by third parties and while the data is checked and reviewed, PropertyData does not warrant the accuracy or completeness of the information to the full extent permitted by the law and excludes all loss or damage howsoever arising (including through negligence) in connection with the data supplied by PropertyData. The State of Victoria owns the copyright in the Property Sales Data and reproduction of that data in any way without the consent of the State of Victoria will constitute a breach of the Copyright Act 1968 (cth). The State of Victoria does not warrant the accuracy or completeness of the Property Sales Data and any person using or relying upon such information does so on the basis that the State of Victoria accepts no responsibility or liability whatsoever for any errors, faults, defects or omissions in the information supplied.