

WHITTINGTON

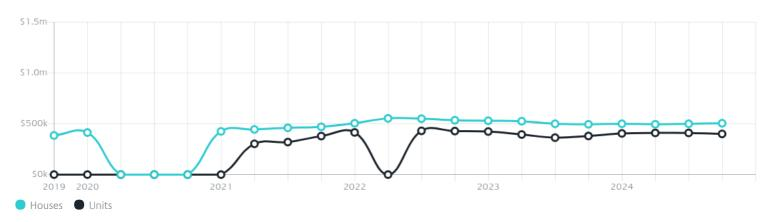
Suburb Report


Know your neighbourhood.

Property Prices

Median House Price [*]		Median Unit Price	Median Unit Price [*]		
Median	Quarterly Price Change	Median	Quarterly Price Change		
\$505k	1.00% 1	\$400k	-2.43%		

Quarterly Price Change^{*}





Surrounding Suburbs


${\rm Median\ House\ Sale\ Price}^{^{*}}$

Wandana Heights \$956,000	
South Geelong \$943,750	
Highton \$886,000	
East Geelong \$780,000	
Belmont \$702,500	
Grovedale \$675,000	
Charlemont \$608,500	
St Albans Park \$590,000	
Whittington \$505,000	

Median Unit Sale Price^{*}

Highton \$552,500	
Belmont \$526,000	
Grovedale \$497,750	
Whittington \$410,000	

Sales Snapshot



Median Days on Market[^] 45 days

 $Average \ Hold \ Period^*$

9.7 years

Insights

Dwelling Type [^] Houses 91% Units 9%	Ownership [^] Owned Outright 33% • Mortgaged 27% • Rented 40%
Population [^] 3,990	Median Asking Rent per week $\$450$
Median Age $^{}$ 42 years	Rental Yield [*] 4.67%
	Median Household Size $$ $2.2~{ m people}$

Sold Properties[~]

Discover a snapshot of the most recent results for this suburb, to view the full 12 months of sales history, please go to jelliscraig.com.au/suburbinsights

Address		Bedrooms	Туре	Price	Sold
	9 Patrick St Whittington	3	House	\$624,000	12 Feb 2025
	13/197 Boundary Rd Whittington	1	Flat/Unit/Apartment	\$295,000	20 Jan 2025
	24 Regent St Whittington	4	House	\$580,000	16 Jan 2025
	4 Dew St Whittington	3	House	\$620,000	16 Jan 2025
	5/53 Regent St Whittington	2	Flat/Unit/Apartment	\$345,000	13 Dec 2024
<u>Ètor</u>	8 Bettsons Ct Whittington	3	House	\$562,000	05 Dec 2024
	19 Irwin Ct Whittington	3	House	\$535,000	21 Nov 2024
	126 Solar Dr Whittington	4	House	\$460,000	20 Nov 2024
	47 Townsend Rd Whittington	3	House	\$545,000	19 Nov 2024
	9 Tiros Ct Whittington	3	House	\$510,000	29 Oct 2024
Partne	12 Cernan Ct Whittington	3	House	\$547,000	25 Oct 2024
	26/5 Oxford St Whittington	2	Townhouse	\$360,000	24 Oct 2024

Sold Properties[~]

Address		Bedrooms	Туре	Price	Sold
	8/53 Regent St Whittington	2	Unit	\$327,500	20 Oct 2024
	59 Oxford St Whittington	3	House	\$550,000	18 Oct 2024
11100	19 Solar Dr Whittington	3	House	\$455,000	16 Oct 2024
	48 Truscott St WHITTINGTON	2	Unit	\$500,000	15 Oct 2024
	2/67 Townsend Rd WHITTINGTON	1	Unit	\$290,000	09 Oct 2024
	179 Wilsons Rd Whittington	3	House	\$500,000	01 Oct 2024
	2/6 Chapel St Whittington	2	Unit	\$420,000	25 Sep 2024
	6 Oxford St Whittington	2	House	\$529,000	23 Sep 2024
	7 Koala Ct Whittington	3	House	\$540,000	20 Sep 2024
a desired in	13 Oxford St Whittington	3	Townhouse	\$490,000	20 Sep 2024
	13 Koala Ct Whittington	3	House	\$505,000	16 Sep 2024
	8 Freesia Ct Whittington	4	House	\$690,000	15 Sep 2024

Sold Properties[~]

Address		Bedrooms	Туре	Price	Sold
	7 Harvard Ct Whittington	3	House	\$635,000	10 Sep 2024
Loston	55 Solar Dr Whittington	3	House	\$480,000	07 Sep 2024
	19/5 Oxford St Whittington	2	Flat/Unit/Apartment	\$380,000	04 Sep 2024
	2 Conrad Ct Whittington	3	House	\$500,000	03 Sep 2024
	6 Ranger Ct Whittington	3	House	\$381,500	26 Aug 2024
	99 Solar Dr Whittington	4	House	\$570,000	09 Aug 2024
	18 Koala Ct Whittington	3	House	\$600,000	04 Aug 2024
	2/214-216 Wilsons Rd Whittington	2	Unit	\$370,000	02 Aug 2024
	2/214 Wilsons Rd Whittington	2	Flat/Unit/Apartment	\$370,000	02 Aug 2024
Law Line	2/6 Koala Ct Whittington	2	Unit	\$400,000	01 Aug 2024
	133 Solar Dr Whittington	3	House	\$415,000	26 Jul 2024
	34 Truscott St Whittington	3	House	\$1,100,000	26 Jul 2024



Geelong Office 205 Pakington Street, Geelong West (03) 5222 7772

jelliscraig.com.au

Data is current as of PDF generation date 01/03/2025

* Updated Quarterly for the past 12 months

^ Updated daily for the past quarter

~ Updated daily: 33 recent results.

This publication contains data, analytics, statistics and other information supplied by PROPERTYDATAONLINE PTY LTD (PropertyData). The data provided in this publication is of a general nature and should not be construed as specific advice or relied upon in lieu of appropriate professional advice.

PropertyData relies upon data supplied by third parties and while the data is checked and reviewed, PropertyData does not warrant the accuracy or completeness of the information to the full extent permitted by the law and excludes all loss or damage howsoever arising (including through negligence) in connection with the data supplied by PropertyData. The State of Victoria owns the copyright in the Property Sales Data and reproduction of that data in any way without the consent of the State of Victoria will constitute a breach of the Copyright Act 1968 (cth). The State of Victoria does not warrant the accuracy or completeness of the Property Sales Data and any person using or relying upon such information does so on the basis that the State of Victoria accepts no responsibility or liability whatsoever for any errors, faults, defects or omissions in the information supplied.